

WEST ORANGE COUNTY CONSORTIUM FOR SPECIAL EDUCATION REGULAR MEETING OF THE WOCCSE SUPERINTENDENTS' COUNCIL

Huntington Beach Union High School District 5832 Bolsa Avenue, Huntington Beach, CA 92649

> June 2, 2020 2:30pm

NOTICE: Due to the Covid-19 Pandemic, this meeting will be held virtually. If members of the public wish to view the meeting, please follow the instructions below.

Join Zoom Meeting

https://us02web.zoom.us/j/84321361188?pwd=SXF2RGZUL05tanhiSGErRk91c2gwUT09

Meeting ID: 843 2136 1188

Password: 2UxTNf

Due to the virtual nature of this meeting, public comments will only be accepted in written format. To submit a written comment, please complete this Public Comments form. The opportunity to submit public comments will close on June 2, 2020, at 12:00 p.m. Public comments received prior to that time, via our Public Comments form, will be compiled and presented to the Board members for their review prior to or during the meeting.

AGENDA

- 1. Call to Order
- 2. Pledge of Allegiance
- 3. Approval of Agenda (Action)

It is recommended that the agenda for the June 2, 2020 Regular Meeting of the WOCCSE Superintendents' Council be approved.

Moved _	 	
Second _	 	
Vote		

4.	Approval of Minutes (Action) It is recommended that minutes of the December 18, 2019 Regular Meeting of the WOCCSE Superintendents' Council be approved.
	Moved Second Vote
5.	Public Comments In lieu of members of the public being physically present to address the Superintendents' Council, public comments may be submitted in writing. To submit a written comment, please complete this Public Comments form . The opportunity to submit public comments will close on June 2, 2020, at 12:00 p.m. Public comments received prior to that time, via our Public Comments form, will be compiled and presented to the Board members for their review prior to or during the meeting.
6.	Business Update (Information) Rachel Rios, WOCCSE Fiscal Manager, will present the 2019-20 Estimated Actuals and the Proposed 2020-21 WOCCSE budget.
7.	Proposed WOCCSE Budget 2020-2021 (Action) It is recommended that the 20-21 Proposed WOCCSE budget be approved as presented.
	Moved Second Vote
8.	Executive Director Update (Information) Jimmy Templin, WOCCSE Executive Director, will present an update to the Council.
9.	Local Plan Sections A, D, & E with Attachments (Action) It is recommended that the WOCCSE Local Plan Sections A, D (Annual Budget Plan), & E (Annual Service Plan) and appropriate attachments for 2020-2021 be approved as presented, pursuant to California Education Code 56205(b)(1) and (2).
	Moved Second Vote
10	2020-2021 WOCCSE Superintendents' Council Officers (Action) • Election of Chairperson • Election of Vice-Chairperson
	Moved Second Vote

	•	-	
Moved_			
Cacand			

11. Consent Calendar (Action)

Vote _____

- a. 2020-2021 WOCCSE Superintendents' Council Meeting Schedule. It is recommended that the 2020-2021 meeting schedule be approved.
- b. WOCCSE Executive Director's State SELPA and Coalition Participation. It is recommended that the costs related to the Executive Director's membership with SELPA Administrators of California and Coalition for Adequate Funding for Special Education, and related travel expenses be approved.

12. Public Comments

In lieu of members of the public being physically present to address the Superintendents' Council, public comments may be submitted in writing. To submit a written comment, please complete this Public Comments form. The opportunity to submit public comments will close on June 2, 2020, at 12:00 p.m. Public comments received prior to that time, via our Public Comments form, will be compiled and presented to the Board members for their review prior to or during the meeting.

13. Closed Session

Public Employee Evaluation: Executive Director – Government Code section 54957

14. Adjournment (Action)

Moved	 	
Second		
Vote		

Next WOCCSE Superintendents' Council Meeting: TBD

*Pending Superintendents' Council approval.

WEST ORANGE COUNTY CONSORTIUM FOR SPECIAL EDUCATION

MINUTES OF THE WOCCSE SUPERINTENDENTS' COUNCIL

December 18, 2019

COUNCIL MEMBERS Dr. Mark Johnson / FVSD

PRESENT: Dr. Clint Harwick / HBUHSD

Dr. Carol Hansen/OVSD Mr. Gregg Haulk / HBCSD Dr. Cyndi Paik / WSD

COUNCIL MEMBERS ABSENT: None

PLACE AND DATE OF MEETING: Huntington Beach Union High School District

Board Room

December 18, 2019

CALL TO ORDER The meeting was called to order by Dr. Harwick at 3:00 pm.

FLAG SALUTE The Pledge of Allegiance was led by Doug Siembieda.

APPROVAL OF AGENDA

(ACTION)

Motion: Mr. Haulk

Second: Dr. Johnson

Vote: 5-0

Absent: None

APPROVAL OF MINUTES

(ACTION)

Motion: Dr. Paik

Second: Dr. Hansen

Vote: 5-0

Absent: None

PUBLIC COMMENTS None

BUSINESS UPDATE (INFORMATION)

Rachel Rios, WOCCSE Fiscal Manager, presented an update on the 2019-2020 first interim budget and an update on MOE and Excess

Costs reports.

CDE COMPLIANCE (INFORMATION)

Lindy Leech-Painter, WOCCSE Director presented an update

regarding the CALPADS certification.

The question was raised regarding the possibility of having the reports certified prior to January Board Meetings, and it was

clarified that this will not be a problem.

EXECUTIVE DIRECTOR UPDATE

(INFORMATION)

Jimmy Templin, WOCCSE Executive Director, presented an update regarding the Local Plan and informed the Board that work would begin to examine the different ways we are currently funding our

Shared Programs.

PUBLIC COMMENTS None

CLOSED SESSION There was no Closed Session

MEETING ADJOURNED

(ACTION)

Motion: Dr. Hansen motioned to adjourn the meeting at 3:25

pm

Second: Dr. Paik

Vote: 5-0

2019-20 Estimated Actuals Budget WOCCSE Income Summary Revenues by Program

WOCCSE Program Revenues		Original Budget (A)	ouncil Approved perating Budget (B)]	Projected Year Totals (C)	Difference (Col B & C) (D)	% Diff (D/B) (E)
Administrative Unit:							
Local Revenue Sources							
Carryover - Low Incidence	\$	-	\$ 61,781.00	\$	61,781.00	\$ -	0.0%
Carryover - Staff Development		0.00	27,909.00		27,909.00	0.00	0.0%
WOCCSE Staff Development		0.00	0.00		0.00	0.00	0.0%
Copy Charges & Miscellaneous		0.00	0.00		0.00	0.00	0.0%
PY Adjustments		0.00	0.00		0.00	0.00	0.0%
Excess Costs Contribution		1,174,219.00	1,351,942.00		1,362,141.00	10,199.00	0.8%
State Revenue Sources							
Regional Services (AB602 Section F)		745,713.00	733,476.00		733,476.00	0.00	0.0%
Prior Year Income		0.00	4,768.00		4,768.00	0.00	0.0%
IPSU Funding Forward		450,576.00	467,206.00		467,206.00	0.00	0.0%
VI Funding Forward		428,674.00	444,497.00		444,497.00	0.00	0.0%
Low Incidence Funds		112,660.00	117,011.00		117,011.00	0.00	0.0%
AB602 Staff Development Funds		20,718.00	21,148.00		21,148.00	0.00	0.0%
SUBTOTAL: Administrative Unit	\$	2,932,560.00	\$ 3,229,738.00	\$	3,239,937.00	\$ 10,199.00	0.3%
Non-Shared Programs (Collected from Re	sponsi	ible District):					
Autism Program	\$	266,410.00	\$ 273,403.00	\$	273,403.00	\$ -	0.0%
AT/AAC Specialist		130,363.00	133,982.00		133,982.00	0.00	0.0%
Occupational/Physical Therapy		1,420,786.00	1,457,417.00		1,457,417.00	0.00	0.0%
NPA-NPS-RTC Tuition Contracts		2,435,745.00	2,428,621.00		2,500,162.00	71,541.00	2.9%
Taxicab/Van Transportation		300,084.00	406,543.00		418,063.00	11,520.00	2.8%
County Tuition		1,395,108.00	1,850,878.00		1,874,091.00	23,213.00	1.3%
County Tuition Ongoing		15,573.00	15,573.00		15,573.00	0.00	0.0%
Other - ULS Licenses		48,019.00	47,567.00		52,065.00	4,498.00	9.5%
Other - Low Incidence Chargebacks		0.00	0.00		0.00	0.00	0.0%
SUBTOTAL: Non-Shared Programs	\$	6,012,088.00	\$ 6,613,984.00	\$	6,724,756.00	\$ 110,772.00	1.7%
TOTAL WOCCSE PROGRAM REVENUES	\$	8,944,648.00	\$ 9,843,722.00	\$	9,964,693.00	\$ 120,971.00	1.2%

2019-20 Estimated Actuals Budget WOCCSE Budget Summary Expenditures by Program

WOCCSE Program Budgets	Original Budget (A)	ouncil Approved perating Budget (B)	I	Projected Year Totals (C)		Difference (Col B & C) (D)	% Diff (D/B) (E)
Administrative Unit:							
Regional Services	\$ 1,341,442.00	\$ 1,376,965.00	\$	1,377,164.00	\$	199.00	0.0%
Program Specialists	323,519.00	339,730.00		339,730.00		0.00	0.0%
Occupational/Physical Therapy	0.00	40,032.00		40,032.00		0.00	0.0%
Miscellaneous Operations	172,897.00	186,618.00		186,618.00		0.00	0.0%
Low-Incidence Materials	112,660.00	117,011.00		117,011.00		0.00	0.0%
SDC Itinerant Teachers	823,845.00	871,495.00		881,495.00		10,000.00	1.1%
All Other Operating	78,197.00	78,197.00		78,197.00		0.00	0.0%
Contigency/Carryover Funds	80,000.00	219,690.00		219,690.00		0.00	0.0%
SUBTOTAL: Administrative Unit	\$ 2,932,560.00	\$ 3,229,738.00	\$	3,239,937.00	\$	10,199.00	0.3%
Responsible District:							
Autism Program	\$ 266,410.00	\$ 273,403.00	\$	273,403.00	\$	-	0.0%
AT/AAC Specialist	130,363.00	133,982.00		133,982.00		0.00	0.0%
Occupational/Physical Therapy	1,420,786.00	1,457,417.00		1,457,417.00		0.00	0.0%
NPA-NPS-RTC Tuition Contracts	2,435,745.00	2,428,621.00		2,500,162.00		71,541.00	2.9%
Taxicab/Van Transportation	300,084.00	406,543.00		418,063.00		11,520.00	2.8%
County Tuition	1,395,108.00	1,850,878.00		1,874,091.00		23,213.00	1.3%
County Tuition Ongoing	15,573.00	15,573.00		15,573.00		0.00	0.0%
Other - ULS/SIBS Licenses	48,019.00	47,567.00		52,065.00		4,498.00	9.5%
SUBTOTAL: Responsible District	\$ 6,012,088.00	\$ 6,613,984.00	\$	6,724,756.00	\$	110,772.00	1.7%
TOTAL WOCCSE PROGRAM BUDGET	\$ 8,944,648.00	\$ 9,843,722.00	\$	9,964,693.00	\$	120,971.00	1.2%

	WOCCSE INCOME AND BUDGET 2019/2020 S	econd Interim (SI) vs. 2019/2020 Estimated Actuals (EA)	6/2/2020	
2019/2020 SECOND INTERIM (S	SI)	2019/2020 ESTIMATED ACTUALS (EA)	DIFF.	

	20	019/2020 SECOND INTERIM (SI	()			2019	/202	20 ESTIMA	TED ACTUALS (EA)		DIFF.	%DIFF
I.	INCO	OME	COLA	Unadjusted Reg. Ser.				COLA	Unadjusted Reg. Ser.			
	A.	Carry Over from Prior Year	COLA	0.00% IPSUs	\$ -			COLA	0.00% IPSUs	\$ -	0	
	B.	Carry-Over Low Incidence			61,781					61,781	0	
	C.	Carry-Over - Staff Development			27,909					27,909	0	
	D.	Income WOCCSE Staff Developm	nent		0					0	0	
	E.	Copy Charges and Miscellaneou	S		0					0	0	
	F.	PY Adjustments			0					0	0	
	G.	Regional Services (AB602 Section	on F)	733,476					733,476		0	
	1.	Prior Year Income		4,768					4,768		0	
	2.	IPSU Funding Forward		467,206					467,206		0	
	3.	VI Funding Forward		444,497					444,497		0	
		Low Incidence 251 X	466.18	117,011		251	X	466.18	117,011		0	
	5.	AB602 Staff Development Fund	S	21,148					21,148	=	0	
		Total State			1,788,106					1,788,106		
	H.	Excess Costs Contribution	5424 X	249.25	1,351,942	5424	X	251.13		1,362,141	10,199	0.8%
	I.	Total Gross Income			3,229,738					3,239,937	10,199	0.3%
	J.	Deficits: Reg.Ser./Low Inc.	0.00%	0				0.00%	0			
		IPSUs	0.00%	0				0.00%	0	_		
		Total Deficits			0					0	0	
		Total Income W/O Non-Shared			3,229,738					3,239,937	10,199	0.3%
		NON-SHARED PROGRAMS:										
	K.	Autism Program - Certificated		273,403					273,403		0	
	L.	AT/AAC Specialist		133,982					133,982		0	
	M.	Occupational/Phsical Therapy		1,457,417					1,457,417		0	
	N.	NPS/NPA Tuition		2,428,621					2,500,162		71,541	2.9%
	0.	Taxicab/Van Transportation		406,543					418,063		11,520	2.8%
	P.	County Tuition / Inter-District T	Γuition	1,850,878					1,874,091		23,213	1.3%
	Q.	ULS Licenses		47,567					52,065		4,498	9.5%
	R.	SIBS Licenses		0					0		0	
	S.	Low Incidence Chargeback		0					0		0	
	T.	Ongoing County Tuition		15,573					15,573	-	0	
					6,613,984					6,724,756	110,772	1.7%
	U.	Prior Year									0	
	V.	Mental Health									0	<u> </u>
				,	6,613,984					6,724,756	110,772	1.7%
	W.	NET INCOME			\$9,843,722					\$9,964,693	120,971	1.2%

		WOCCSE INCOM	ME AND BUDGE	T 2019/2020 S	econd Interim (SI) vs. 2019/2020 Estimated Ac	tuals (EA)	6/2/2020	
	2	019/2020 SECOND INTERIM (SI)			2019/2020 ESTIMATED ACTUALS (EA)		DIFF.	%DIFF
II.	BU	DGET						
	A.	Regional Services	1,376,965		1,377,164		199	0.0%
	B.	Program Specialists	339,730		339,730		0	
	C.	Occupational/Physical Therapy	40,032		40,032		0	
	D.	Misc. Expenses (Audio & Facilities)	186,618		186,618		0	
	E.	Low Incidence Materials	117,011		117,011		0	
	F.	SDC Itinerant Teachers	871,495		881,495		10,000	1.1%
	G.	All Other Operating	78,197		78,197		0	
	H.	Carry-Over Low Incidence	61,781		61,781		0	
	I.	Carry-Over WOCCSE Staff Development	27,399		27,399		0	
	J.	Carry-Over District Training / Staff Development	510		510		0	
	K.	Reserve for Economic Uncertanties	30,000		30,000		0	
	L.	Reserve for General Counsel Litigation Support	100,000		100,000		0	
		Total Administrative Costs		3,229,738		3,239,937	10,199	0.3%
	M.	Expenses Paid by Responsible District(s)						
	1	1. Autism Program - Certificated	273,403		273,403		0	
	2	2. AT/AAC Specialist	133,982		133,982		0	
	3	3. Occupational/Phsical Therapy	1,457,417		1,457,417		0	
	4	4. NPS/NPA Tuition	2,428,621		2,500,162		71,541	2.9%
	5	5. Taxicab/Van Transportation	406,543		418,063		11,520	2.8%
	ϵ	6. County Tuition / Inter-District Tuition	1,850,878		1,874,091		23,213	1.3%
	7	7. ULS Licenses	47,567		52,065		4,498	9.5%
	8	B. Low Incidence Chargeback	0		0		0	
	ç	9. Ongoing County Tuition	15,573		15,573		0	
		Total Non-Shared Programs		6,613,984		6,724,756	110,772	1.7%
	N.	Prior Year Adjustment					0	
	0.	Holding for Reduction in Growth					0	
	P.	TOTAL EXPENSES/BUDGET		\$9,843,722	<u> </u>	\$9,964,693	120,971	1.2%
III.	BAI	LANCE A. TOTAL INCOME		\$9,843,722		\$9,964,693		
		B. TOTAL BUDGET		9,843,722	_	9,964,693		

\$0

BALANCE

Line	BUDGET DESCRIPTION	1920 SEC INTRM	diff	1920 EST ACTLS	%chg	Line
1	Administrative Unit	·				1
2	Regional Services					2
3	WOCCSE Executive Director Salary	\$184,009.00		\$184,009.00		3
4	WOCCSE Director Salary	\$162,481.00		\$162,481.00		4
5	WOCCSE General Counsel Salary	\$206,748.00		\$206,748.00		5
6	Fiscal Manager Salary	\$130,260.00		\$130,260.00		6
7	Executive Secretary Salary	\$74,376.00		\$74,376.00		7
8	Senior Account Clerk Salary	\$65,037.00		\$65,037.00		8
9	Administrative Secretary Salary	\$63,271.00		\$63,271.00		9
10	WOCCSE Executive Director Fringe	\$63,650.00		\$63,650.00		10
11	WOCCSE Director Fringe	\$52,294.00		\$52,294.00		11
12	WOCCSE General Counsel Fringe	\$87,870.00		\$87,870.00		12
13	Fiscal Manager Fringe	\$63,763.00		\$63,763.00		13
14	Executive Secretary Fringe	\$46,902.00		\$46,902.00		14
15	Senior Account Clerk Fringe	\$44,109.00		\$44,109.00		15
16	Administrative Secretary Fringe	\$28,582.00		\$28,582.00		16
17	Other Books	\$135.00		\$135.00		17
18	Supplies Administration	\$15,000.00		\$15,000.00		18
19	Equipment	\$2,110.00		\$2,110.00		19
20	Equipment Replacement	\$0.00		\$0.00		20
21	Professional Business	\$6,500.00		\$6,500.00		21
22	Mileage Reimbursement Only	\$75.00		\$75.00		22
23	Mileage Other Administration	\$6,456.00		\$6,456.00		23
24	Mileage WOCCSE Directors	\$8,688.00		\$8,688.00		24
25	Professional Dues	\$2,900.00		\$2,900.00		25
26	Liability Insurance	\$0.00		\$0.00		26
27	Copier Lease	\$11,857.00		\$11,857.00		27
28	Equipment Maintenance	\$0.00		\$0.00		28
29	Supplies Warehouse - District	\$0.00		\$0.00		29
30	Duplicating	\$3,000.00		\$3,000.00		30
31	Professional Services - Non-Instruction	\$2,724.00	\$199.00	\$2,923.00	7%	
32	Legal Fees	\$5,000.00		\$5,000.00		32
33	<u> </u>	\$37,968.00		\$37,968.00		33
34	Postage	\$1,200.00		\$1,200.00		34
35	SUBTOTAL: Regional Services	\$1,376,965.00	\$199.00	\$1,377,164.00	0%	35

Line	BUDGET DESCRIPTION	1920 SEC INTRM	diff	1920 EST ACTLS	%chg	Line
36	Program Specialists					36
37	Program Specialists Salary (1.90 FTE)	\$236,532.00		\$236,532.00		37
38	Program Specialists Fringe	\$96,828.00		\$96,828.00		38
39	Supplies Administration	\$450.00		\$450.00		39
40	Equipment	\$950.00		\$950.00		40
41	Professional Business	\$0.00		\$0.00		41
42	Mileage	\$4,920.00		\$4,920.00		42
43	Duplicating	\$50.00		\$50.00		43
44	SUBTOTAL: Program Specialists	\$339,730.00	\$0.00	\$339,730.00	0%	44
45	Occupational Therapy/Physical Therapy					45
46	Equipment	\$0.00		\$0.00		46
47	Professional Services - Contractor	\$40,032.00		\$40,032.00		47
48	SUBTOTAL: Occupational Therapy/Physical Therapy	\$40,032.00	\$0.00	\$40,032.00	0%	48
49	Miscellaneous Operations					49
50	Facilities/Rents/Leases	\$117,914.00		\$117,914.00		50
51	Audiologist	\$68,704.00		\$68,704.00		51
52	Telephone Systems Charge	\$0.00		\$0.00		52
53	SUBTOTAL: Miscellaneous Operations	\$186,618.00	\$0.00	\$186,618.00	0%	53
54	Low-Incidence Materials					54
55	Materials and Equipment	\$117,011.00		\$117,011.00		55
56	SUBTOTAL: Low-Incidence Materials	\$117,011.00	\$0.00	\$117,011.00	0%	56
57	SDC Itinerant Teachers					57
58	Teachers Salary (1.00 FTE, HI)	\$131,412.00		\$131,412.00		58
59	VI Teacher Salary (4.00 FTE)	\$417,335.00		\$417,335.00		59
60	VI Braille Transcriber Salary (0.9355 FTE)	\$62,322.00		\$62,322.00		60
61	Teacher Fringe	\$45,516.00		\$45,516.00		61
62	VI Teacher Fringe	\$146,739.00		\$146,739.00		62
63	VI Braille Transcriber Fringe	\$18,635.00		\$18,635.00		63
64	Instructional Materials	\$1,425.00		\$1,425.00		64
65	Equipment	\$3,290.00		\$3,290.00		65
66	Professional Business	\$1,000.00		\$1,000.00		66
67	Mileage	\$9,850.00		\$9,850.00		67
68	Supplies Warehouse - District	\$0.00		\$0.00		68
69	Duplicating	\$240.00		\$240.00		69

Line	BUDGET DESCRIPTION	1920 SEC INTRM	diff	1920 EST ACTLS	%chg	Line
70	Professional Services - Non-Instruction	\$32,221.00	\$10,000.00	\$42,221.00	24%	70
71	Telephone Monthly	\$1,510.00		\$1,510.00		71
72	SUBTOTAL: SDC Itinerant Teachers	\$871,495.00	\$10,000.00	\$881,495.00	1%	72
73	All Other Operating					73
74	Interpretors/Bilingual Aides/Translation	\$1,000.00		\$1,000.00		74
75	CAC Advisory Travel	\$5,000.00		\$5,000.00		75
76	AB602 Personnel Staff Development Funds	\$19,760.00		\$19,760.00		76
77	Local Staff Development	\$23,800.00		\$23,800.00		77
78	WOCCSE Staff Development Funds	\$8,637.00		\$8,637.00		78
79	District Training / Staff Development / Consultants	\$20,000.00		\$20,000.00		79
80	SUBTOTAL: All Other Operating	\$78,197.00	\$0.00	\$78,197.00	0%	80
81	Contigency/Economic Uncertanties/Refund					81
82	Reserve	\$30,000.00		\$30,000.00		82
83	General Counsel Litigation Support Reserve	\$100,000.00		\$100,000.00		83
84	Carry-Over Low Incidence	\$61,781.00		\$61,781.00		84
85	Carry-Over WOCCSE Staff Development Funds	\$27,399.00		\$27,399.00		85
86	Carry-Over Refund	\$510.00		\$510.00		86
87	SUBTOTAL: Contigency/Economic Uncertanties/Refund	\$219,690.00	\$0.00	\$219,690.00	0%	87
88	SUBTOTAL: Administrative Unit	\$3,229,738.00	\$10,199.00	\$3,239,937.00	0%	88
89	Responsible District					89
90	Autism Program K12					90
91	Program Specialists Salary (1.50 FTE)	\$197,054.00		\$197,054.00		91
92	Program Specialists Fringe	\$75,149.00		\$75,149.00		92
93	Professional Business	\$0.00		\$0.00		93
94	Mileage	\$1,200.00		\$1,200.00		94
95	Autism Consultant	\$0.00		\$0.00		95
96	Other	\$0.00		\$0.00		96
97	SUBTOTAL: Autism Program K12	\$273,403.00	\$0.00	\$273,403.00	0%	97
98	AT/AAC Specialist					98
99	AT/AAC Specialist Salary (1.00 FTE)	\$102,645.00		\$102,645.00		99
100	AT/AAC Specialist Fringe	\$30,487.00		\$30,487.00		100
101	Mileage	\$850.00		\$850.00		101
102	SUBTOTAL: AT/ACC Specialist	\$133,982.00	\$0.00	\$133,982.00	0%	102

103 Occupational/Physical Therapy K12 Funded by Services Provided 104	Line
105	103
106	104
107 Occupational Therapists Fringe \$329,032.00 \$329,032.00 \$329,032.00 \$108 Supplies Administration \$1,515.00 \$1,515.00 \$1,515.00 \$1,515.00 \$1,515.00 \$1,515.00 \$109 Professional Business \$0.00 \$0.00 \$12,000.00 \$12,000.00 \$12,000.00 \$12,000.00 \$12,000.00 \$12,000.00 \$12,000.00 \$12,000.00 \$12,000.00 \$12,000.00 \$12,000.00 \$12 SUBTOTAL: Occupational Therapy K12 Funded by Service Provider \$1,457,417.00 \$0.00 \$1,457,417.00	105
108 Supplies Administration \$1,515.00 \$1,515.00 109 Professional Business \$0.00 \$0.00 110 Mileage \$12,000.00 \$12,000.00 111 Contracted Services \$0.00 \$0.00 112 SUBTOTAL: Occupational Therapy K12 Funded by Service Provider \$1,457,417.00 \$0.00 \$1,457,417.00 0° 113 NPS Tuition \$241,365.00 \$4,082.00 \$237,283.00 -2° 115 Huntington Beach City \$248,318.00 \$26,406.00 \$274,724.00 10° 116 Huntington Beach High \$1,089,453.00 \$1,089,453.00 \$1,089,453.00 \$1,089,453.00 \$1,089,453.00 \$1,089,453.00 \$1,089,453.00 \$262,730.00 \$262,730.00 \$262,730.00 \$262,730.00 \$262,730.00 \$262,730.00 \$2,428,621.00 \$71,541.00 \$2,500,162.00 30°	106
109 Professional Business \$0.00 \$0.00 \$12,000.00 \$12,000.00 \$110 Mileage \$12,000.00 \$12,000.00 \$12,000.00 \$111 Contracted Services \$0.00 \$0.00 \$1,457,417.00 \$1,457,417.00	107
110 Mileage \$12,000.00 \$12,000.00 111 Contracted Services \$0.00 \$0.00 112 SUBTOTAL: Occupational Therapy K12 Funded by Service Provider \$1,457,417.00 \$0.00 \$1,457,417.00 0 113 NPS Tuition \$241,365.00 (\$4,082.00) \$237,283.00 -2 115 Huntington Beach City \$248,318.00 \$26,406.00 \$274,724.00 10 116 Huntington Beach High \$1,089,453.00 \$1,089,453.00 \$1,089,453.00 117 Ocean View \$586,755.00 \$49,217.00 \$635,972.00 8 118 Westminster \$262,730.00 \$71,541.00 \$2,500,162.00 3 119 SUBTOTAL: NPS Tuition \$2,428,621.00 \$71,541.00 \$2,500,162.00 3	108
111 Contracted Services \$0.00 \$0.00 112 SUBTOTAL: Occupational Therapy K12 Funded by Service Provider \$1,457,417.00 \$0.00 \$1,457,417.00 0 113 NPS Tuition SUBTOTAL: Occupational Therapy K12 Funded by Service Provider \$1,457,417.00 \$0.00 \$1,457,417.00 0 113 NPS Tuition SUBTOTAL: NPS Tuition \$241,365.00 (\$4,082.00) \$237,283.00 -2' 115 Huntington Beach City \$248,318.00 \$26,406.00 \$274,724.00 10' 116 Huntington Beach High \$1,089,453.00	109
112 SUBTOTAL: Occupational Therapy K12 Funded by Service Provider \$1,457,417.00 \$0.00 \$1,457,417.00 0° 113 NPS Tuition 114 Fountain Valley \$241,365.00 (\$4,082.00) \$237,283.00 -2° 115 Huntington Beach City \$248,318.00 \$26,406.00 \$274,724.00 10° 116 Huntington Beach High \$1,089,453.00 \$1,089,453.00 \$1,089,453.00 \$1,089,453.00 \$1,089,453.00 \$1,089,453.00 \$1,089,453.00 \$1,089,453.00 \$1,089,453.00 \$1,089,453.00 \$1,089,453.00 \$1,089,453.00 \$1,089,453.00 \$1,089,453.00 \$1,089,453.00 \$1,089,453.00 \$1,089,453.00 \$2,089,453.00 \$2,089,453.00 \$2,089,453.00 \$2,089,453.00 \$2,089,453.00 \$2,089,453.00 \$2,089,453.00 \$2,089,453.00 \$2,089,453.00 \$2,089,453.00 \$2,089,453.00 <td>110</td>	110
113 NPS Tuition 114 Fountain Valley \$241,365.00 (\$4,082.00) \$237,283.00 -2' 115 Huntington Beach City \$248,318.00 \$26,406.00 \$274,724.00 10' 116 Huntington Beach High \$1,089,453.00 \$1,089,453.00 117 Ocean View \$586,755.00 \$49,217.00 \$635,972.00 8' 118 Westminster \$262,730.00 \$262,730.00 119 SUBTOTAL: NPS Tuition \$2,428,621.00 \$71,541.00 \$2,500,162.00 3'	111
114 Fountain Valley \$241,365.00 (\$4,082.00) \$237,283.00 -2 115 Huntington Beach City \$248,318.00 \$26,406.00 \$274,724.00 10 116 Huntington Beach High \$1,089,453.00 \$1,089,453.00 \$1,089,453.00 117 Ocean View \$586,755.00 \$49,217.00 \$635,972.00 8 118 Westminster \$262,730.00 \$262,730.00 \$262,730.00 3 119 SUBTOTAL: NPS Tuition \$2,428,621.00 \$71,541.00 \$2,500,162.00 3	112
115 Huntington Beach City \$248,318.00 \$26,406.00 \$274,724.00 100 116 Huntington Beach High \$1,089,453.00 \$1,089,453.00 \$1,089,453.00 117 Ocean View \$586,755.00 \$49,217.00 \$635,972.00 80 118 Westminster \$262,730.00 \$262,730.00 \$262,730.00 \$2,500,162.00 30 119 SUBTOTAL: NPS Tuition \$2,428,621.00 \$71,541.00 \$2,500,162.00 30	113
116 Huntington Beach High \$1,089,453.00 \$1,089,453.00 117 Ocean View \$586,755.00 \$49,217.00 \$635,972.00 118 Westminster \$262,730.00 \$262,730.00 119 SUBTOTAL: NPS Tuition \$2,428,621.00 \$71,541.00 \$2,500,162.00	114
117 Ocean View \$586,755.00 \$49,217.00 \$635,972.00 8' 118 Westminster \$262,730.00 \$262,730.00 \$262,730.00 3' 119 SUBTOTAL: NPS Tuition \$2,428,621.00 \$71,541.00 \$2,500,162.00 3'	115
118 Westminster \$262,730.00 \$262,730.00 119 SUBTOTAL: NPS Tuition \$2,428,621.00 \$71,541.00 \$2,500,162.00	116
119 SUBTOTAL: NPS Tuition \$2,428,621.00 \$71,541.00 \$2,500,162.00 3	117
	118
120 Taxicab/Van Transportation	119
	120
121 Fountain Valley \$126,847.00 \$126,847.00	121
122 Huntington Beach City \$17,850.00 \$11,520.00 \$29,370.00 39	122
123 Huntington Beach High \$98,460.00 \$98,460.00	123
124 Ocean View \$113,250.00 \$113,250.00	124
125 Westminster \$50,136.00 \$50,136.00	125
126 Holding \$0.00 \$0.00	126
127 SUBTOTAL: Taxicab/Van Transportation \$406,543.00 \$11,520.00 \$418,063.00 3	127
128 County Tuition / Inter-District Tuition	128
129 Fountain Valley \$314,160.00 \$314,160.00	129
130 Huntington Beach City \$0.00 \$0.00 0	130
131 Huntington Beach High \$1,179,633.00 \$1,179,633.00	131
132 Ocean View \$68,909.00 \$68,909.00	132
133 Westminster \$288,176.00 \$23,213.00 \$311,389.00 7	133
134 SUBTOTAL: County Tuition / Inter-District Tuition \$1,850,878.00 \$23,213.00 \$1,874,091.00	134

Line	BUDGET DESCRIPTION	1920 SEC INTRM	diff	1920 EST ACTLS	%chg	Line
135	County Tuition Ongoing					135
136	Fountain Valley	\$8,091.00		\$8,091.00		136
137	Huntington Beach High	\$3,745.00		\$3,745.00		137
138	Westminster	\$3,737.00		\$3,737.00		138
139	SUBTOTAL: County Tuition Ongoing	\$15,573.00	\$0.00	\$15,573.00	0	139
140	Other Non-Shared					140
141	ULS and SIBS Licenses	\$47,567.00	\$4,498.00	\$52,065.00	9%	141
142	Low Incidence Chargeback	\$0.00		\$0.00		142
143	SUBTOTAL: Other Non-Shared	\$47,567.00	\$4,498.00	\$52,065.00	9%	143
144	SUBTOTAL: Responsible District	\$6,613,984.00	\$110,772.00	\$6,724,756.00	2%	144
145	TOTAL BUDGET	\$9,843,722.00	\$120,971.00	\$9,964,693.00	1%	145

WOCCSE BUDGET 2019/2020

	REVISED BUDGET	BUDGET ADJUSTMENTS (summary) 2019/2020
2019/2020 Budgeted Amount	Adjustment Description	REVISED BUDGET
	AU Regional Services - Public Hearing Publishing Fees	\$199.00
	VI Itinerant Services - Contracted Services	\$10,000.00
\$3,239,937.00	Administrative Budget Adjustments	\$10,199.00
	percent change of Adminstrative Budget 0.32%	
	Contracted Services - NPS Tuition - FVSD	(\$4,082.00)
	Contracted Services - NPS Tuition - HBCSD	\$26,406.00
	Contracted Services - NPS Tuition - OVSD	\$49,217.00
	Contracted Services - Transportation - HBCSD	\$11,520.00
	Contracted Services - County Tuition - WSD	\$23,213.00
	Other Non-Shared - ULS License Renewals	\$4,498.00
\$6,724,756.00	Non-Shared Budget Adjustments	\$110,772.00
	percent change of Non-Shared Budget 1.67%	
\$9,964,693.00	Total Budget Adjustments	\$120,971.00

WOCCSE Budget ADJ Summary

2019/2020 EXCESS COST CONTRIBUTION

2019/2020 ESTIMATED ACTUALS (EA)	FVSD	НВС	HBUHSD	OVSD	WSD	TOTAL
1. DECEMBER 2018 UDC	594	832	1,701	1,206	1,091	5,424
2. PERCENT TO TOTAL	10.95%	15.34%	31.36%	22.23%	20.11%	100.00%
3. 2018/2019 Excess Cost Estimate						
5,424 251.132190265	149,173.00	208,942.00	427,176.00	302,865.00	273,985.00	1,362,141.00
4. Autism Program	37,822.00	39,498.00	93,901.00	47,589.00	54,593.00	273,403.00
5. AT/AAC Specialist	33,495.00	33,495.00	-	33,496.00	33,496.00	133,982.00
6. Occupational Therapy	232,114.00	-	166,754.00	268,149.00	333,509.00	1,000,526.00
7. Physical Therapy	68,220.00	52,712.00	53,147.00	143,671.00	139,141.00	456,891.00
8. NPS/NPA Tuition	237,283.00	274,724.00	1,089,453.00	635,972.00	262,730.00	2,500,162.00
9. Taxicab/Van Transportation	126,847.00	29,370.00	98,460.00	113,250.00	50,136.00	418,063.00
10. County Tuition / Inter-District Tuition	314,160.00	-	1,179,633.00	68,909.00	311,389.00	1,874,091.00
11. Ongoing County Tuition	8,091.00		3,745.00		3,737.00	15,573.00
12. Purchase of ULS Licences	7,514.00	2,461.00	18,766.00	4,399.00	18,925.00	52,065.00
13. Low Incidence Chargebacks	-	-	-	-	-	-
14. TOTAL CONTRIBUTION	1,214,719.00	641,202.00	3,131,035.00	1,618,300.00	1,481,641.00	8,086,897.00
15. NET EXCESS COST CONTRIBUTION	149,173.00	208,942.00	427,176.00	302,865.00	273,985.00	1,362,141.00
16. Collections to Date - thru P1 APR20	121,192.00	169,752.00	347,048.00	246,056.00	222,593.00	1,106,641.00
17. Balance	27,981.00	39,190.00	80,128.00	56,809.00	51,392.00	255,500.00
18. Monthly CONTRIBUTION Deduct	13,991.00	19,596.00	40,064.00	28,405.00	25,696.00	127,752.00

	2019/2020 SECOND Excess Cost Cont	,	,	2019/2020 EST. ACTUALS (EA) Excess Cost Contribution		Excess Cost % Change	UDC %Change
	Excess Cost	2018 DEC UDC Count	Excess Cost	2018 DEC UDC Count			
FVSD	\$148,055.00	594	\$149,173.00	594	\$1,118.00	0.8%	
НВС	\$207,378.00	832	\$208,942.00	832	\$1,564.00	0.8%	
нвн	\$423,977.00	1701	\$427,176.00	1,701	\$3,199.00	0.8%	
OVSD	\$300,598.00	1206	\$302,865.00	1,206	\$2,267.00	0.8%	
WSD	\$271,934.00	1091	\$273,985.00	1,091	\$2,051.00	0.8%	
TOTAL	\$1,351,942.00	5,424	\$1,362,141.00	5,424	\$10,199.00	0.8%	
Excess Cost per UDC	249.251843658		251.132190265		1.880346608	0.8%	

WEST ORANGE COUNTY CONSORTIUM FOR SPECIAL EDUCATION

NPA/NPS/RTC Contracted Services Summary

Estimated Actuals Budget Projections

AB602	МН	Total	# ISAs	# Masters	Total	%
9,800.00	15,518.73	25,318.73	6	2	8	24%
10,694.34	24,000.00	34,694.34	6	5	11	33%
216,788.81	11,926.70	228,715.51	8	4	12	36%
-	84,058.00	84,058.00	1	1	2	6%
237,283.15	135,503.43	372,786.58	21	12	33	15%
19,892.23	33,750.00	53,642.23	11	1	12	39%
34,455.00	-	34,455.00	2	2	4	13%
220,376.57	7,116.59	227,493.16	8	5	13	42%
-	37,698.00	37,698.00	1	1	2	6%
274,723.80	78,564.59	353,288.39	22	9	31	14%
76,887.40	146,676.23	223,563.63	10	5	15	18%
54,585.86	-	54,585.86	21	2	23	27%
957,979.49	87,628.76	1,045,608.25	16	8	24	29%
-	1,019,018.15	1,019,018.15	13	9	22	26%
1,089,452.75	1,253,323.14	2,342,775.89	60	24	84	39%
42,435.54	_	42,435.54	15	0	15	42%
4,916.67	_	4,916.67	1	1	2	6%
588,619.35	42,947.81	631,567.16	14	5	19	53%
-	-	-	0	0	0	0%
635,971.56	42,947.81	678,919.37	30	6	36	17%
35,775.00	-	35,775.00	11	0	11	32%
20,918.75	-	20,918.75	4	2	6	18%
206,036.85	26,993.98	233,030.83	9	6	15	44%
-	51,539.97	51,539.97	1	1	2	6%
262,730.60	78,533.95	341,264.55	25	9	34	16%
			53			28%
125,570.62	24,000.00	149,570.62	34	12	46	21%
	150 010 04	2,366,414.91	55	28	83	38%
2,189,801.07	176,613.84	2,000,111.01		20	00	
2,189,801.07	1,192,314.12	1,192,314.12	16	12	28	13%
	9,800.00 10,694.34 216,788.81 - 237,283.15 19,892.23 34,455.00 220,376.57 - 274,723.80 76,887.40 54,585.86 957,979.49 - 1,089,452.75 42,435.54 4,916.67 588,619.35 - 635,971.56 35,775.00 20,918.75 206,036.85 - 262,730.60	9,800.00 15,518.73 10,694.34 24,000.00 216,788.81 11,926.70 - 84,058.00 237,283.15 135,503.43 19,892.23 33,750.00 34,455.00 - 220,376.57 7,116.59 - 37,698.00 274,723.80 78,564.59 76,887.40 146,676.23 54,585.86 - 957,979.49 87,628.76 - 1,019,018.15 1,089,452.75 1,253,323.14 42,435.54 - 4,916.67 - 588,619.35 42,947.81 635,971.56 42,947.81 35,775.00 - 20,918.75 - 206,036.85 26,993.98 - 51,539.97 262,730.60 78,533.95	9,800.00 15,518.73 25,318.73 10,694.34 24,000.00 34,694.34 216,788.81 11,926.70 228,715.51 - 84,058.00 84,058.00 237,283.15 135,503.43 372,786.58 19,892.23 33,750.00 53,642.23 34,455.00 - 34,455.00 220,376.57 7,116.59 227,493.16 - 37,698.00 37,698.00 274,723.80 78,564.59 353,288.39 76,887.40 146,676.23 223,563.63 54,585.86 - 54,585.86 957,979.49 87,628.76 1,045,608.25 - 1,019,018.15 1,019,018.15 1,089,452.75 1,253,323.14 2,342,775.89 42,435.54 - 42,435.54 4,916.67 - 4,916.67 588,619.35 42,947.81 631,567.16	$\begin{array}{c ccccccccccccccccccccccccccccccccccc$	9,800.00 15,518.73 25,318.73 6 2 10,694.34 24,000.00 34,694.34 6 5 216,788.81 11,926.70 228,715.51 8 4 - 84,058.00 84,058.00 1 1 237,283.15 135,503.43 372,786.58 21 12 19,892.23 33,750.00 53,642.23 11 1 34,455.00 - 34,455.00 2 2 220,376.57 7,116.59 227,493.16 8 5 - 37,698.00 37,698.00 1 1 274,723.80 78,564.59 353,288.39 22 9 76,887.40 146,676.23 223,563.63 10 5 54,585.86 - 54,585.86 21 2 957,979.49 87,628.76 1,045,608.25 16 8 - 1,019,018.15 1,019,018.15 13 9 1,089,452.75 1,253,323.14 2,342,775.89 60 24 42,435.54 - 42,435.54 15 0 4,916.67 - 4,916.67 1 1 588,619.35 42,947.81 631,567.16 14 5 0 0 635,971.56 42,947.81 678,919.37 30 6 35,775.00 - 35,775.00 11 0 20,918.75 - 20,918.75 4 2 206,036.85 26,993.98 233,030.83 9 6 - 51,539.97 51,539.97 1 1 262,730.60 78,533.95 341,264.55 25 9	9,800.00 15,518.73 25,318.73 6 2 8 10,694.34 24,000.00 34,694.34 6 5 11 216,788.81 11,926.70 228,715.51 8 4 12 - 84,058.00 84,058.00 1 1 2 237,283.15 135,503.43 372,786.58 21 12 33 19,892.23 33,750.00 53,642.23 11 1 12 220,376.57 7,116.59 227,493.16 8 5 13 - 37,698.00 37,698.00 1 1 2 274,723.80 78,564.59 353,288.39 22 9 31 76,887.40 146,676.23 223,563.63 10 5 15 54,585.86 - 54,585.86 21 2 23 957,979.49 87,628.76 1,045,608.25 16 8 24 - 1,019,018.15 1,019,018.15 13 9 22 1,089,452.75 1,253,323.14 2,342,775.89 60 24 84

GRANT ALLOCATIONS 2019-2020

ESTIMATED ACTUALS PROJECTIONS

GRANT			RESOURCE	GRANT AMOUNT	RECEIVED	% RECEIVED
Basic Local Assistance	FVSD	HBCSD	3310 HBUHSD	8,327,823.00 OVSD	0.00 WSD	WOCCSE
Allogation		1,245,200.00			_	
Allocation	1,149,797.00		2,577,923.00	1,609,165.00	1,745,738.00	0.00
Received Balance 100%	0.00 1,149,797.00	0.00	0.00	0.00	0.00 1,745,738.00	0.00
<i>Банансе 100%</i>	1,149,797.00	1,245,200.00	2,577,923.00	1,609,165.00	1,743,736.00	0.00
Federal Preschool			3315	233,449.00	0.00	0.00%
	FVSD	HBCSD	HBUHSD	OVSD	WSD	WOCCSE
Allocation	31,654.00	45,683.00	0.00	85,969.00	70,143.00	0.00
Received	0.00	0.00	0.00	0.00	0.00	0.00
Balance 100%	31,654.00	45,683.00	0.00	85,969.00	70,143.00	0.00
Federal Mental Health			3327	517,807.00	0.00	0.009
	FVSD	HBCSD	HBUHSD	OVSD	WSD	WOCCSE
Allocation	0.00	0.00	0.00	0.00	0.00	517,807.00
Received	0.00	0.00	0.00	0.00	0.00	0.00
Balance 100%	0.00	0.00	0.00	0.00	0.00	517,807.00
State Mental Health Ent	itlement		6512	2,894,926.00	2,171,195.00	75.00%
State Mental Hearth Ent	FVSD	HBCCD				WOCCSE
A11		HBCSD	HBUHSD	OVSD	WSD	
Allocation	261,011.00	209,635.00	1,564,924.00	200,865.00	259,695.00	398,796.00 1,588,873.00
RTC/NPS MH Costs	(135,503.00)	(78,565.00)	(1,253,323.00)	(42,948.00)	(78,534.00)	
Final Rcvable	125,508.00	131,070.00	311,601.00	157,917.00	181,161.00	1,987,669.00
Received	0.00	0.00	0.00	0.00	0.00	2,171,195.00
Balance 25%	125,508.00	131,070.00	311,601.00	157,917.00	181,161.00	(183,526.00
Preschool Staff Develop	ment		3345	2,220.00	0.00	0.00%
	FVSD	HBCSD	HBUHSD	OVSD	WSD	WOCCSE
Allocation	301.00	434.00	0.00	818.00	667.00	0.00
Received	0.00	0.00	0.00	0.00	0.00	0.00
Balance 100%	301.00	434.00	0.00	818.00	667.00	0.00
Early Intervention			3385	85,873.00	0.00	0.009
	FVSD	HBCSD	HBUHSD	OVSD	WSD	WOCCSE
Allocation	0.00	0.00	0.00	0.00	20,000.00	65,873.00
Received	0.00	0.00	0.00	0.00	0.00	0.00
Balance 100%	0.00	0.00	0.00	0.00	20,000.00	65,873.00
Alternative Dispute Res	solution		3395	14,601.00	0.00	0.00%
	FVSD	HBCSD	HBUHSD	OVSD	WSD	WOCCSE
Allocation	0.00	0.00	0.00	0.00	0.00	14,601.00
Received	0.00	0.00	0.00	0.00	0.00	0.00
Balance 100%	0.00	0.00	0.00	0.00	0.00	14,601.00
Infant Discustion and			(F1F	((0(00	0.00	0.000
Infant Discretionary	FVSD	HBCSD	6515 HBUHSD	6,686.00 OVSD	0.00 WSD	WOCCSE
Allogation						
Allocation	0.00	0.00	0.00	581.00	6,105.00	0.00
Received Balance 100%	0.00	0.00	0.00	0.00 581.00	6,105.00	0.00
	on Apportionment		6500	27,993,136.00 OVSD	22,832,007.08 WSD	82.009
AB 602 Special Education	DITOD			OVSD	W/SD	WOCCSE
•	FVSD	HBCSD	HBUHSD			
AB 602 Special Education Allocation Received	FVSD 3,629,639.00 2,943,274.00	3,678,368.00 2,977,883.00	9,020,459.00 7,445,726.00	4,834,026.00 3,919,581.00	5,042,538.00 4,086,084.00	1,788,106.00 1,459,459.08

2019/2020 DISTRIBUTION OF MENTAL HEALTH FUNDING

Educationally Related Mental Health Services Costs and Allocations

Estimated Award Allocations

Estimated Actuals Budget Report - 06/02/20

Total

Available Funds

Federal - 3327 17,905 Fed - 3327 ADA 517,807 State - 6512

2,894,926

\$ 3,430,638

535,712 TOTAL FEDERAL

Fed - 3327 ADA					
ORIGINAL	517,807				
AMENDMENT					
FINAL	517,807				

FEDERAL RESOURCE 3327 ALLOCATIONS

TOTAL SELPA FEDERAL EXPENDITURES					
Compass Center 19/20 Applied to 3327		507,447			
WOCCSE MH Support Progarm Specialist		-			
Indirect Cost (5.57 %)		28,265			
TOTAL INITIAL SELPA FEDERAL EXPENDITURES	\$	535,712			

Selpa Expenditures by Award 3327 17,905 3327 ADA 517,807 TOT SELPA EXP 535,712

Avail Funds

FED - 3327 535,712 \$

(535,712) TOTAL INITIAL FEDERAL EXPENDITURES

Remainder to be allocated by ADA

Federal 3327 ADA Allocations

			Remainder	Initial Selpa	FED - 3327 ADA		TOTAL 3327	\$ Per ADA
District	18/19 P2	%tage	ADA Allocation	Expenditures	Total Allocation	ADJUSTMENT	ALLOCATIONS	Allocation
FVSD	6,148.40	13.83%	=		-	-	-	\$ -
HBCSD	6,420.84	14.45%	-		-	-	-	\$ -
HBUHSD	15,264.77	34.35%	-		-	-	-	\$ -
OVSD	7,736.08	17.41%	-		-	-	-	\$ -
WSD	8,874.74	19.97%	-		-	-	-	\$ -
WOCCSE	-	0.00%	-	535,712	535,712	-	535,712	\$ 12.00
Total	44,444.83	100.00%	\$ -	\$ 535,712	\$ 535,712	\$ -	\$ 535,712	\$ 12.00

STATE RESOURCE 6512 ALLOCATIONS

TOTAL INITIAL SELPA STATE EXPENDITURES						
19/20 District RTC Mental Health/NPS Expenditures	\$ 1,588,873					
RTC Mental Health Travel	15,000					
Compass Center 19/20 Applied to 6512	363,546					
Indirect Cost (5.57 %)	20,250					
TOTAL INITIAL SELPA STATE EXPENDITURES	\$ 1,987,669					

19/20 RTC Mental Health/NPS Expenditures Detail							
District	RTC MH & NPS Contracts		Total				
FVSD	135,503		135,503				
HBCSD	78,565		78,565				
HBUHSD	1,253,323		1,253,323				
OVSD	42,948		42,948				
WSD	78,534		78,534				
TOTAL	1,588,873		1,588,873				

Avail Funds

STATE - 6512 2,894,926

\$ (1,987,669) TOTAL INITIAL SELPA STATE EXPENDITURES

907,257 Remainder to be allocated by ADA

State Resource 6512 Allocations

District of	40 /40 P2	0/	Remainder	Total Initial	_	TATE - 6512		C/NPS Costs	FINAL		er ADA
District	18/19 P2	%tage	Allocation	SELPA State Exp	10	otal Allocation	Pai	d By SELPA	RCVBLE	Alle	ocation
FVSD	6,148.40	13.83%	\$ 125,508	\$ 135,503	\$	261,011	\$	(135,503)	\$ 125,508	\$	42
HBCSD	6,420.84	14.45%	131,070	78,565		209,635		(78,565)	131,070	\$	33
HBUHSD	15,264.77	34.35%	311,601	1,253,323		1,564,924		(1,253,323)	311,601	\$	103
OVSD	7,736.08	17.41%	157,917	42,948		200,865		(42,948)	157,917	\$	26
WSD	8,874.74	19.97%	181,161	78,534		259,695		(78,534)	181,161	\$	29
WOCCSE	-	0.00%	-	398,796		398,796		1,588,873	1,987,669	\$	9
Total	44,444.83	100.00%	\$ 907,257	\$ 1,987,669	\$	2,894,926	\$	-	\$ 2,894,926	\$	65

6(14)

	/2020 P-1 As Cert. 02/20/20 /2021 PROJ Proposed	2019/2020 P-1 As Cert. 02/20/20	2020/2021 PROJ Proposed			
		Column I	Column II	Difference		
FVSD	State Aid	3,521,836	3,637,613	115,777		
	Supplemental to Base Rate			-		
	COLA Growth	108,955	- 7.706	(108,955)		
	Out of Home Care	(27,510) 8,093	7,726 8,099	35,236 6		
	Total State Apportionment	3,611,374	3,653,438	42,064		
HBC	State Aid Supplemental to Base Rate	3,603,284	3,675,954	72,670		
	COLA	115,301	-	(115,301)		
	Growth	(77,757)	(93,592)	(15,835)		
	Out of Home Care	2,538	2,531	(7)		
	Total State Apportionment	3,643,366	3,584,893	(58,473)		
НВН	State Aid	8,477,552	8,712,659	235,107		
ЮП	Supplemental to Base Rate	0,477,332 -	6,712,039	233,107		
	COLA	245,735	-	(245,735)		
	Growth	(93,268)	19,437	112,705		
	Out of Home Care	343,179	343,230	51		
	Total State Apportionment	8,973,198	9,075,326	102,128	1	
	Home Teaching Allocation	-	-	=	ı	
OVSD	State Aid	4,770,510	4,813,795	43,285		
	Supplemental to Base Rate	-	-	-		
	COLA	140,422	-	(140,422)		
	Growth	(143,641)	(143,896)	(255)		
	Out of Home Care Total State Apportionment	41,263 4,808,554	41,257 4,711,156	(6) (97,398)		
	Shared Program Allocation	577,610	565,809	(11,801)		
	Charca Frogram Amodation	077,010	000,000	(11,001)		
WSD	State Aid	4,916,932	5,051,628	134,696		
	Supplemental to Base Rate	450 445	=	- (450 445)		
	COLA Growth	158,445	(40,589)	(158,445) 31,091		
	Out of Home Care	(71,680) 13,079	13,083	31,091		
	Total State Apportionment	5,016,776	5,024,122	7,346		
WOCCSE	State Aid - Itinerant Funding Itinerant COLA	458,952 13,303	471,681	12,729 (13,303)	.	2020/2021 PRO
	Itinerant COLA	(5,049)	1,053	6,102		(2021Proposed)
	Itinerant Funding Total	467,206	472,734	5,528		(20211 1000000)
					_ \	
	State Aid - VI Funding	436,643	448,753	12,110	.] \	AU - REG
	VI COLA VI Growth	12,657 (4,803)	1,001	(12,657) 5,804		922,488
	VI Funding Total	444,497	449,754	5,257	.]	
		,				
	Otata Aid. Otaff Davidson and	00.505	04.040	000		AU - OTH
	State Aid - Staff Development SD COLA	20,525 623	21,348	823 (623)		138,063
	Staff Development Total	21,148	21,348	200	// ل	
				()	_//	
	Program Specialist/Regionalized Services	733,476	726,463	(7,013)	/ ا	
	Low Incidence	117,011	116,715	(296)	. 7	AU - TOTAL
	Total State Apportionment	1,049,862	1,060,551	10,689	_	1,060,551
TOTALS	State Aid	06.000.004	06 000 404	607 407		
TOTALS	State Aid Supplemental to Base Rate	26,206,234	26,833,431	627,197 -		
	COLA	795,441	=	(795,441)		
	Growth	(423,708)	(248,860)	174,848		
	Program Specialist/Regionalized Services	733,476	726,463	(7,013)		
	Low Incidence	117,011	116,715	(296)		
	Out of Home Care	408,152	408,200	48		
	Total State Apportionment	27,836,606	27,835,949	(657)		

2021 Fiscal Year (2021 Proposed) * HBUHSD-FNL * SELPA VI HBUHSD-TOT FVSD HBCSD B-7 Percent of Total B-7 13 5563009 13 699200% 1.672400% B-7 Percent of Sub-Total District B-SECTION A: ADA and RATES 90.445100% 0.000000% 4.896500% 4.658500% 100.000100% SELDA total K-12 ADA 6162 72 6262 44 13848 740 713 15311 74 Prior Year SELPA total ADA 6162.72 6262.44 0.00 15311.74 13848.70 749.74 713.30 Prior Prior Year SELPA total ADA SELPA funded ADA (Greater of A-1 or 6149 52 6422 35 13815 49 0.00 747 94 711 50 15275.02 6162.72 6262.44 13848.70 0.00 749.74 713.30 15311.74 Prior Year SELPA funded ADA (Greater 6149.52 6422 35 13815.49 0.00 747 94 711 50 15275.02 557.2716061212 557.2716061212 557.2716061212 557.2716061212 557.2716061212 557.2716061212 557.2716061212 Rebenched PY Statewide Target Current Year COLA Rate (A-6 * Current Year STR (A-6 + A-8) 1.0000 1.0000 1.0000 1.0000 1.0000 1.0000 1.0000 0.0000000000 0.000000000 0.0000000000 0.0000000000 0.000000000 0.000000000 0.000000000 557.2716061212 557.2716061212 557.2716061212 557.2716061212 557.2716061212 557.2716061212 557.2716061212 SECTION-B-BASE-[E.C. 56836.101 Prior-Year Base(Less CY Fed IDEA Prior-Year Supplement to Base Rate 0 00 0.00 0 00 0.00 0.00 0.00 108,955.33 245,734.82 13,303.49 271,694.89 115,301.31 12,656.58 Prior-Year COLA Entitlement 0.00 (27,510.46) 3,637,613.04 (77,756.89) 3,675,953.88 Prior-Year Growth or Declining ADA (93,268.29) 0.00 (5,048.63) (4,803.05) (103,119.97) 471.680.74 448.753.01 Prior-Year Total (Sum of B-1 through 8.712.659.42 0.00 9.633.093.11 591.5279627904 Base Rate (B-7 / A-5) 630.6442564615 0.0000000000 630.6435715106 572.3689738265 630.6398112549 630.6342255585 Base Entitlement (A-5 * B-8) 3.637.613.04 3.675.953.88 8.712.659.42 0.00 471.680.74 448.753.01 Local Special Education Property Applicable Excess ERAF B-11 0.00 0.00 0.00 0.00 0.00 0.00 Total Deductions (Sum of B-10 and B-0.00 0.00 0.00 0.00 0.00 0.00 Net Base Entitlement (if B-7 > B-10, Net Base Entitlement (if B-7 < B-10, 3.637.613.04 3.675.953.88 8.712.659.42 0.00 471,680.74 448.753.01 0.00 B-14 0.00 0.00 0.00 0.00 0.00 Base Proration Factor 1.0000000000 1.0000000000 1.0000000000 1.0000000000 1.0000000000 1.0000000000 Base Apportionment (B-11 * B13) or B-3.637.613.04 3.675.953.88 8.712.659.42 0.00 471.680.74 448.753.01 SECTION-C-COLA-[E.C. 56836.08 (d)]
COLA Base Entitlement: DISTRICT[(A-2 * A-8) - sum(selpa c-1)*P2] 0.00 0.00 0 00 0 00 COLA Proration Factor
COLA Apportionment (C-1 * C-2) C- 2 C- 3 1.0000000000 1.0000000000 1.0000000000 1.0000000000 1.0000000000 1.0000000000 0.00 0.00 0.00 0.00 0.00 0.00 SECTION D-GROWTH-[E.C. 56836.15] Growth ADA (if A-4 > A-5, A-4 - A-5, Growth Base Entitlement (A-9 * D-1) 0.00 33.21 1.80 19,437.08 0.00 1,053.50 1,000.83 Decline in Funded ADA (If A-4 < A-5, (159.91) 0.00 0.00 0.00 0.00 0.00 Declining ADA Adjustment (D-3 * (93,591.80 Growth Proration Factor 1.0000000000 1 0000000000 1 0000000000 1 0000000000 1 0000000000 1 0000000000 Growth or Declining ADA Adjustment 7.725.67 (93,591.80) 19.437.08 0.00 1,053.50 1,000.83 SECTION E-PROGRAM SPECIALISTS/REGIONAL SERVICES (PS/RS)-[E.C. 56836.24 & E.C. 56836.31 Prior Year Statewide Average PS/RS Ra E- 1 Current Year Statewide Average PS/RS E- 2 Necessary Small SELPA (NSS) PS/RS Apportionment NSS ADA Threshold E- 3 Qualifying NSS ADA Adjustment (If E-3 E- 4 NSS PS/RS Entitlement (E-2 * E-4) NSS PS/RS Proration Factor NSS PS/RS Apportionment (E-5 * E-6) PS/RS Apportionment PS/RS Entitlement (A-5 * E-2) PS/RS Proration Factor PS/RS Apportionment (E-8 * E-9) Total PS/RS Apportionment (E-7 + E-10 SECTION F-LOW INCIDENCE MATERIALS AND EQUIPMENT [E.C. 56836.22] Low Incidence PY December Pupil 465.0000000000 465.0000000000 465.0000000000 Low Incidence Rate Low Incidence Apportionment 7,440.00 8,370.00 46,500.00 SECTION G-OUT OF HOME CARE - [E.C. 56836.165] Out of Home Care Apportionment 8,099.00 2,531.00 343,230.00 SECTION H-NPS/LCI EXTRAORDINARY COST POOL 56836.211 NPS Extraordinary Cost Pool NPS Extraordinary Cost Pool 0.00 0 00 0 00 NPS Extraordinary Cost Pool 0.00 0.00 0.00 SECTION I-ADJUSTMENT FOR NSS WITH DE Prior Year Funding (Total Deductions Current Year Funding (Total 0.00 0.00 0.00 Deductions, Base, COLA, & Growth), 26,567,456.63 26,567,456.63 26,567,456.63 Adjustment, NSS with Declining ADA 0.00 0 00 SECTION J-APPORTIONMENT SUMMARY Base Apportionment (B-14) 3,637,613.04 3,675,953.88 8,712,659,42 471,680.74 448,753.01 COLA Apportionment (C-3) Growth or Declining ADA Adjustment 7 725 67 (93 591 80) 19 437 08 0.00 1 053 50 1 000 83 Program Specialist/Regionalized Servi 0.00 0.00 0.00 0.00 0.00 0.00 Low Incidence (F-3)
Out of Home Care Apportionment (G-1) 46 500 00 7 440 00 8 370 00 0.00 0 00 0 00 343,230.00 8,099.00 2,531.00 0.00 0.00 NPS Extraordinary Cost Pool Adjustment for NSS with Declining 0.00 0.00 0.00 0.00 0.00 0.00 660.877.71 3,593,263.08 449.753.84 Total Apportionment (Sum of J - 1 thr 9.121.826.50 0 00 FVSD * HBUHSD-FNL 3,660,877.71 HBCSI 3,593,263.08 HBUHSI 9,121,826.50 HBCSD ovsi WSI TO PAGE 2 922,488.08

Other than just COLA the Base Income fluctuates with the Base Proration Factor and the Growth or _Decline of ADA. For our dedicated program allocations that are embedded in district base income and now our SELPA allocations a simple COLA calculation does not seem as accurate as it should be to fairly adjust for the changes that the individual districts see year by year. These embedded and SELPA objects have been identified with a " * ". For this current and subsequent AB602 computations these base income embedded values will be subjected to the Base Proration Factor, COLA and the Growth/Decline and SELPA values subjected to the Base Proration Factor and COLA for a more accurate increase or decrease each year.

		2021 Fiscal	Year (2021 Pr	oposed)				
_		OVSD-FNL	* OVSD SHAR PROG	OVSD-TOT	WSD	* SELPA STF DEV	* SELPA RS/PS	TOTAL
	-1	15.766000% 15.778500%	2.173600% 2.175300%		18.825900% 18.840900%	0.079600%	0.000000%	100.000200%
B-7 Percent of Sub-Total District B- P SECTION A: ADA and RATES	-	87.883900%	12.116100%	100.000000%	18.840300%	100.000000%	0.000000%	100.000100%
	- 1	6582.98	907.56	7490.54	8817.65	44045.09	44045.09	44045.09
	2	6582.98	907.56	7490.54	8817.65	44045.09	44045.09	44045.09
	3 4	6799.05 6582.98	937.35 907.56	7736.40 7490.54	8887.00 8817.65	44470.29 44045.09	44470.29 44045.09	44470.29 44045.09
Prior Year SELPA funded ADA (Greater A		6799.05	937.35	7736.40	8887.00	44470.29	44470.29	44470.29
	6	557.2716061212	557.2716061212	557.2716061212	557.2716061212	557.2716061212	557.2716061212	557.2716061212
Current Year Cost of Linving A Current Year COLA Rate (A-6 * (A-7 - A-7)	7	1.0000	1.0000	1.0000	1.0000	1.0000	1.0000	1.00000
Current Year STR (A-6 + A-8)		557.2716061212	557.2716061212	557.2716061212	557.2716061212	557.2716061212	557.2716061212	557.2716061212
SECTION-B-BASE-[E.C. 56836.10]					•			
	- 1	4,233,381.41	583,632.32 0.00	4,817,013.73 0.00	4,964,863.12 0.00	20,725.13	0.00	26,461,697.86
	- 3	123,408.28	17,013.60	140,421.88	158,444.70	622.83	0.00	0.00 795,440.94
	- 4	(126,238.58)	(17,401.78)	(143,640.36)	(71,680.26)	0.00	0.00	(423,707.95)
	- 7	4,230,551.11	583,244.14	4,813,795.25	5,051,627.56	21,347.96	0.00	26,833,430.85
	- 8 - 9	622.2267973131 4,230,551.11	622.2266379877 583,244.14	622.2267780091	568.4288916530 5,051,627.56	603.4013011833 21,347.96	603.4013011833 0.00	603.4013011833 26,833,430.85
	-10	0.00	0.00		0.00	0.00	0.00	0.00
	-11	0.00	0.00		0.00	0.00	0.00	0.00
· · · · · · · · · · · · · · · · · · ·	-12	0.00	0.00		0.00	0.00	0.00	0.00
Net Base Entitlement (if B-7 > B-10, B Net Base Entitlement (if B-7 < B-10, B	-13	4,230,551.11	583,244.14 0.00		5,051,627.56 0.00	21,347.96 0.00	0.00	26,833,430.85
Base Proration Factor B	-15	1.0000000000	1.000000000		1.0000000000	1.0000000000	1.0000000000	1.0000000000
Base Apportionment (B-11 * B13) or B-B	-16	4,230,551.11	583,244.14		5,051,627.56	21,347.96	0.00	26,833,430.85
SECTION-C-COLA-[E.C. 56836.08 (d)] COLA Base Entitlement: DISTRICT-	- 1	Т			ı	Т		
[(A-2 * A-8) - sum(selpa c-1)*P2] C	- 1	0.00	0.00		0.00	0.00	0.00	0.00
	- 2	1.0000000000	1.0000000000		1.0000000000	1.0000000000	1.0000000000	1.0000000000
COLA Apportionment (C-1 * C-2) SECTION D-GROWTH-[E.C. 56836.15]	- 3	0.00	0.00		0.00	0.00	0.00	0.00
Growth ADA (if A-4 > A-5, A-4 - A-5, D	- 1	0.00	0.00		0.00			0.00
Growth Base Entitlement (A-9 * D-1) D		0.00	0.00		0.00			0.00
,	- 3	(216.07) (126,461.00)	(29.79) (17,435.43)		(69.35) (40,589.03)			(425.20) (248,860.18)
	- 5	1.0000000000	1.0000000000		1.0000000000			1.0000000000
Growth or Declining ADA Adjustment D	- 6	(126,461.00)	(17,435.43)		(40,589.03)			(248,860.18)
SECTION E-PROGRAM SPECIALISTS/REGIONAL		SERVICES (PS/RS)-[E.C. 56836.24 & I	E.C. 56836.31]			16 4036016146	16 4036016146
Prior Year Statewide Average PS/RS Ra E Current Year Statewide Average PS/RS E							16.4936216146 16.4936216146	16.4936216146 16.4936216146
Necessary Small SELPA (NSS) PS/RS Appor		nment						
	- 3						0.00	0.00
Qualifying NSS ADA Adjustment (If E-3E NSS PS/RS Entitlement (E-2 * E-4) E	- 4						0.00	0.00
	- 6						1.0000000000	1.0000000000
	- 7						0.00	0.00
PS/RS Apportionment							726,463.05	706 463 05
	- 8 - 9						1.0000000000	726,463.05 1.0000000000
	-10						726,463.05	726,463.05
Total PS/RS Apportionment (E-7 + E-10E							726,463.05	726,463.05
SECTION F-LOW INCIDENCE MATERIALS AND I Low Incidence PY December Pupil F	EQUII	PMENT [E.C. 5683 60.00	6.22]		57.00			251.00
Low Incidence Materials and Services F		465.0000000000			465.0000000000			465.0000000000
Low Incidence Materials and Services F		27,900.00			26,505.00			116,715.00
SECTION G-OUT OF HOME CARE - [E.C. 568]					12 002 00			400 000 00
Out of Home Care Apportionment SECTION H-NPS/LCI EXTRAORDINARY COST PO	- 1	41,257.00 [56836.21]			13,083.00			408,200.00
	- 1	0.00			0.00			0.00
	- 2	0.00			0.00			0.0000000000
NPS Extraordinary Cost Pool SECTION I-ADJUSTMENT FOR NSS WITH DECL:	- 3	0.00	F C 562121		0.00			0.00
Prior Year Funding (Total Deductions I		0.00	E.C. 30213]		0.00			0.00
Current Year Funding (Total								
	- 2 - 3	26,567,456.63 0.00			26,567,456.63 0.00			26,584,570.67 0.00
SECTION J-APPORTIONMENT SUMMARY					J.00			0.00
	- 1	4,230,551.11	583,244.14		5,051,627.56	21,347.96	0.00	26,833,430.85
	- 2	0.00 (126,461.00)	0.00 (17,435.43)		0.00 (40,589.03)	0.00	0.00	0.00
Program Specialist/Regionalized ServiJ		0.00	0.00		0.00	0.00	726,463.05	726,463.05
Low Incidence (F-3)	- 5	27,900.00	0.00		26,505.00	0.00	0.00	116,715.00
Out of Home Care Apportionment (G-1) J NPS Extraordinary Cost Pool	- 6 - 7	41,257.00 0.00	0.00		13,083.00	0.00	0.00	408,200.00
	- 8	0.00	0.00		0.00	0.00	0.00	0.00
Total Apportionment (Sum of J - 1 thr J		4,173,247.11	565,808.71		5,050,626.53	21,347.96	726,463.05	27,835,948.72
	J	OVSD-FNL	* OVSD SHAR PROG		WSD	* SELPA STF DEV	* SELPA RS/PS	TOTAL
FROM PAGE								2 660 977 71
FVSD 3,660,877 HBCSD 3,593,263								3,660,877.71 3,593,263.08
HBUHSD 9,121,826								9,121,826.50
OVSD		4,173,247.11	565,808.71					4,739,055.82
WSD		OVSD	* OVSD SHAR PROG		5,050,626.53			5,050,626.53
SELPA 922,488	.08				WSD	21,347.96	726,463.05	1,670,299.09
						* SELPA STF DEV	* SELPA RS/PS	27,835,948.74

NOTE Other than just COLA the Base Income fluctuates with the Base Proration Factor and the Growth or Decline of ADA. For our dedicated program allocations that are embedded in district base income and now our SELPA allocations a simple COLA calculation does not seem as accurate as it should be to fairly adjust for the changes that the individual districts see year by year. These embedded and SELPA objects have been identified with a " * ". For this current and subsequent AB602 computations these base income embedded values will be subjected to the Base Proration Factor, COLA and the Growth/Decline and SELPA values subjected to the Base Proration Factor and COLA for a more accurate increase or decrease each year.

		WOCCSE	INCOME AND BUDGET	2019/2020 Est	imated	Actu	als (EA) vs	s. 2020/2021 Proposed (B1)	6/2/2020	
20	019/2020 ESTIMATED ACTUA	LS (EA)			2020	/202	21 PROPOS	SED BUDGET (B1)		DIFF.	%DIFF
	OME	COLA	Unadjusted Reg. Ser.				COLA	Unadjusted Reg. Ser.			
A.	Carry Over from Prior Year	COLA	0.00% IPSUs	\$ -			COLA	0.00% IPSUs	\$ -	0	
B.	Carry-Over Low Incidence			61,781					0	(61,781)	-100.0%
C.	Carry-Over - Staff Developmen			27,909					0	(27,909)	-100.0%
D.	Income WOCCSE Staff Develop	ment		0					0	0	
E.	Copy Charges and Miscellaneou	1S		0					0	0	
F.	PY Adjustments			0					0	0	
G.	Regional Services (AB602 Sect	on F)	733,476					726,463		(7,013)	-1.0%
1	. Prior Year Income		4,768					0		(4,768)	-100.0%
2	. IPSU Funding Forward		467,206					472,734		5,528	1.2%
3	. VI Funding Forward		444,497					449,754		5,257	1.2%
4	Low Incidence 251 X	466.18	117,011		251	X	465.00	116,715		(296)	-0.3%
5	. AB602 Staff Development Fund	ls	21,148					21,348		200	0.9%
	Total State			1,788,106					1,787,014		
H.	Excess Costs Contribution	5424 X	251.13	1,362,141	5275	X	256.50		1,353,016	(9,125)	-0.7%
I.	Total Gross Income		•	3,239,937					3,140,030	(99,907)	-3.1%
J.	Deficits: Reg.Ser./Low Inc.	0.00%	0				0.00%	0			
	IPSUs	0.00%	0				0.00%	0			
	Total Deficits			0					0	0	
	Total Income W/O Non-Shared		•	3,239,937					3,140,030	(99,907)	-3.1%
	NON-SHARED PROGRAMS:										
K.	Autism Program - Certificated		273,403					273,434		31	0.0%
L.	AT/AAC Specialist		133,982					137,991		4,009	3.0%
M.	Occupational/Phsical Therapy		1,457,417					1,465,059		7,642	0.5%
N.	NPS/NPA Tuition		2,500,162					2,269,361		(230,801)	-9.2%
0.	Taxicab/Van Transportation		418,063					476,171		58,108	13.9%
P.	County Tuition / Inter-District	Tuition	1,874,091					1,922,518		48,427	2.6%
Q.	ULS Licenses		52,065					52,065		0	
R.	SIBS Licenses		0					0		0	
S.	Low Incidence Chargeback		0					0		0	
T.	Ongoing County Tuition		15,573					15,573		0	
				6,724,756					6,612,172	(112,584)	-1.7%
U.	Prior Year			, ,					• •	0	
V.	Mental Health									0	
			-	6,724,756					6,612,172	(112,584)	-1.7%
W.	NET INCOME		Ī	\$9,964,693	<u> </u>				\$9,752,202	(212,491)	-2.1%

			WOCCSE INCOME AND B	UDGET 2019/20	20 Estimated Actuals (EA) vs. 2020/2021 Pro	posed (B1)	6/2/2020	
	20	019/2020 ESTIMATED ACTUA	LS (EA)		2020/2021 PROPOSED BUDGET (B1)		DIFF.	%DIFF
II.	BUL	DGET						
	A.	Regional Services	1,377,164		1,378,539		1,375	0.1%
	B.	Program Specialists	339,730		335,394		(4,336)	-1.3%
	C.	Occupational/Physical Therapy	y 40,032		0		(40,032)	-100.0%
	D.	Misc. Expenses (Audio & Facili	ties) 186,618		186,618		0	
	E.	Low Incidence Materials	117,011		116,715		(296)	-0.3%
	F.	SDC Itinerant Teachers	881,495		864,567		(16,928)	-1.9%
	G.	All Other Operating	78,197		78,197		0	
	H.	Carry-Over Low Incidence	61,781		0		(61,781)	-100.0%
	I.	Carry-Over WOCCSE Staff Deve	elopment 27,399		0		(27,399)	-100.0%
	J.	Carry-Over District Training /	Staff Development 510		0		(510)	-100.0%
	K.	Reserve for Economic Uncertain	· · · · · · · · · · · · · · · · · · ·		30,000		0	
	L.	Reserve for General Counsel Li	tigation Support 100,000	=	150,000	_	50,000	50.0%
		Total Administrative Costs		3,239,937		3,140,030	(99,907)	-3.1%
	M.	Expenses Paid by Responsible						
		. Autism Program - Certificated	273,403		273,434		31	0.0%
		. AT/AAC Specialist	133,982		137,991		4,009	3.0%
		. Occupational/Phsical Therapy			1,465,059		7,642	0.5%
		. NPS/NPA Tuition	2,500,162		2,269,361		(230,801)	-9.2%
		. Taxicab/Van Transportation	418,063		476,171		58,108	13.9%
		. County Tuition / Inter-District			1,922,518		48,427	2.6%
	-	. ULS Licenses	52,065		52,065		0	
		. Low Incidence Chargeback	0		0		0	
	9	. Ongoing County Tuition	15,573	_	15,573	_	0	
		Total Non-Shared Programs		6,724,756		6,612,172	(112,584)	-1.7%
	N.	Prior Year Adjustment					0	
	0.	Holding for Reduction in Grow	th				0	
	P.	TOTAL EXPENSES/BUDGET		\$9,964,693		\$9,752,202	(212,491)	-2.1%
III.	BAL		AL INCOME	\$9,964,693		\$9,752,202		
			AL BUDGET	9,964,693		9,752,202		
		C. BALA	ANCE	\$0		\$0		

Line	BUDGET DESCRIPTION	1920 EST ACTLS	diff	2021 PROPOSED	%chg	Line
1	Administrative Unit					1
2	Regional Services					2
3	WOCCSE Executive Director Salary	\$184,009.00	\$1,840.00	\$185,849.00	1%	3
4	WOCCSE Director Salary	\$162,481.00	\$1,625.00	\$164,106.00	1%	4
5	WOCCSE General Counsel Salary	\$206,748.00	\$2,067.00	\$208,815.00	1%	5
6	Fiscal Manager Salary	\$130,260.00	\$1,303.00	\$131,563.00	1%	6
7	Executive Secretary Salary	\$74,376.00	\$2,744.00	\$77,120.00	4%	7
8	Senior Account Clerk Salary	\$65,037.00	\$693.00	\$65,730.00	1%	8
9	Administrative Secretary Salary	\$63,271.00	\$633.00	\$63,904.00	1%	9
10	WOCCSE Executive Director Fringe	\$63,650.00	(\$4,532.00)	\$59,118.00	-7%	10
11	WOCCSE Director Fringe	\$52,294.00	(\$4,107.00)	\$48,187.00	-8%	11
12	WOCCSE General Counsel Fringe	\$87,870.00	(\$828.00)	\$87,042.00	-1%	12
13	Fiscal Manager Fringe	\$63,763.00	(\$333.00)	\$63,430.00	-1%	13
14	Executive Secretary Fringe	\$46,902.00	\$673.00	\$47,575.00	1%	14
15	Senior Account Clerk Fringe	\$44,109.00	\$175.00	\$44,284.00	0%	15
16	Administrative Secretary Fringe	\$28,582.00	(\$258.00)	\$28,324.00	-1%	16
17	Other Books	\$135.00		\$135.00		17
18	Supplies Administration	\$15,000.00		\$15,000.00		18
19	Equipment	\$2,110.00		\$2,110.00		19
20	Equipment Replacement	\$0.00		\$0.00		20
21	Professional Business	\$6,500.00		\$6,500.00		21
22	Mileage Reimbursement Only	\$75.00		\$75.00		22
23	Mileage Other Administration	\$6,456.00	(\$52.00)	\$6,404.00	-1%	23
24	Mileage WOCCSE Directors	\$8,688.00	(\$69.00)	\$8,619.00	-1%	24
25	Professional Dues	\$2,900.00		\$2,900.00		25
26	Liability Insurance	\$0.00		\$0.00		26
27	Copier Lease	\$11,857.00		\$11,857.00		27
28	Equipment Maintenance	\$0.00		\$0.00		28
29	Supplies Warehouse - District	\$0.00		\$0.00		29
30	Duplicating	\$3,000.00		\$3,000.00		30
31	Professional Services - Non-Instruction	\$2,923.00	(\$199.00)	\$2,724.00	-7%	
32	Legal Fees	\$5,000.00		\$5,000.00		32
33	San Joaquin - SEIS	\$37,968.00		\$37,968.00		33
34	Postage	\$1,200.00		\$1,200.00		34
35	SUBTOTAL: Regional Services	\$1,377,164.00	\$1,375.00	\$1,378,539.00	0%	35

Line	BUDGET DESCRIPTION	1920 EST ACTLS	diff	2021 PROPOSED	%chg	Line
36	Program Specialists	·				36
37	Program Specialists Salary (1.90 FTE)	\$236,532.00	\$1,446.00	\$237,978.00	1%	37
38	Program Specialists Fringe	\$96,828.00	(\$5,782.00)	\$91,046.00	-6%	38
39	Supplies Administration	\$450.00		\$450.00		39
40	Equipment	\$950.00		\$950.00		40
41	Professional Business	\$0.00		\$0.00		41
42	Mileage	\$4,920.00		\$4,920.00		42
43	Duplicating	\$50.00		\$50.00		43
44	SUBTOTAL: Program Specialists	\$339,730.00	(\$4,336.00)	\$335,394.00	-1%	44
45	Occupational Therapy/Physical Therapy					45
46	Equipment	\$0.00		\$0.00		46
47	Professional Services - Contractor	\$40,032.00	(\$40,032.00)	\$0.00	-100%	47
48	SUBTOTAL: Occupational Therapy/Physical Therapy	\$40,032.00	(\$40,032.00)	\$0.00	-100%	48
49	Miscellaneous Operations					49
50	Facilities/Rents/Leases	\$117,914.00		\$117,914.00		50
51	Audiologist	\$68,704.00		\$68,704.00		51
52	Telephone Systems Charge	\$0.00		\$0.00		52
53	SUBTOTAL: Miscellaneous Operations	\$186,618.00	\$0.00	\$186,618.00	0%	53
54	Low-Incidence Materials					54
55	Materials and Equipment	\$117,011.00	(\$296.00)	\$116,715.00	0%	55
56	SUBTOTAL: Low-Incidence Materials	\$117,011.00	(\$296.00)	\$116,715.00	0%	56
57	SDC Itinerant Teachers					57
58	Teachers Salary (1.00 FTE, HI)	\$131,412.00	\$2,935.00	\$134,347.00	2%	58
59	VI Teacher Salary (4.00 FTE)	\$417,335.00	\$12,914.00	\$430,249.00	3%	59
60	VI Braille Transcriber Salary (0.9355 FTE)	\$62,322.00	\$624.00	\$62,946.00	1%	60
61	Teacher Fringe	\$45,516.00	(\$2,805.00)	\$42,711.00	-6%	61
62	VI Teacher Fringe	\$146,739.00	\$2,069.00	\$148,808.00	1%	62
63	VI Braille Transcriber Fringe	\$18,635.00	(\$444.00)	\$18,191.00	-2%	63
64	Instructional Materials	\$1,425.00		\$1,425.00		64
65	Equipment	\$3,290.00		\$3,290.00		65
66	Professional Business	\$1,000.00		\$1,000.00		66
67	Mileage	\$9,850.00		\$9,850.00		67
68	Supplies Warehouse - District	\$0.00		\$0.00		68
69	Duplicating	\$240.00		\$240.00		69

Line	BUDGET DESCRIPTION	1920 EST ACTLS	diff	2021 PROPOSED	%chg	Line
70	Professional Services - Non-Instruction	\$42,221.00	(\$32,221.00)	\$10,000.00	-76%	70
71	. Telephone Monthly	\$1,510.00		\$1,510.00		71
72	SUBTOTAL: SDC Itinerant Teachers	\$881,495.00	(\$16,928.00)	\$864,567.00	-2%	72
73	All Other Operating					73
74	Interpretors/Bilingual Aides/Translation	\$1,000.00		\$1,000.00		74
75	CAC Advisory Travel	\$5,000.00		\$5,000.00		75
76	AB602 Personnel Staff Development Funds	\$19,760.00		\$19,760.00		76
77	Local Staff Development	\$23,800.00		\$23,800.00		77
78	WOCCSE Staff Development Funds	\$8,637.00		\$8,637.00		78
79	District Training / Staff Development / Consultants	\$20,000.00		\$20,000.00		79
80	SUBTOTAL: All Other Operating	\$78,197.00	\$0.00	\$78,197.00	0%	80
81	Contigency/Economic Uncertanties/Refund					81
82	Reserve	\$30,000.00		\$30,000.00		82
83	General Counsel Litigation Support Reserve	\$100,000.00	\$50,000.00	\$150,000.00	33%	83
84	Carry-Over Low Incidence	\$61,781.00	(\$61,781.00)	\$0.00	-100%	84
85	Carry-Over WOCCSE Staff Development Funds	\$27,399.00	(\$27,399.00)	\$0.00	-100%	85
86	Carry-Over Refund	\$510.00	(\$510.00)	\$0.00	-100%	86
87	SUBTOTAL: Contigency/Economic Uncertanties/Refund	\$219,690.00	(\$39,690.00)	\$180,000.00	-18%	87
88	SUBTOTAL: Administrative Unit	\$3,239,937.00	(\$99,907.00)	\$3,140,030.00	-3%	88
89	Responsible District					89
90	Autism Program K12					90
91	Program Specialists Salary (1.50 FTE)	\$197,054.00	\$4,201.00	\$201,255.00	2%	91
92	Program Specialists Fringe	\$75,149.00	(\$4,170.00)	\$70,979.00	-6%	92
93	Professional Business	\$0.00		\$0.00		93
94	Mileage	\$1,200.00		\$1,200.00		94
95	Autism Consultant	\$0.00		\$0.00		95
96	Other	\$0.00		\$0.00		96
97	SUBTOTAL: Autism Program K12	\$273,403.00	\$31.00	\$273,434.00	0%	97
98	AT/AAC Specialist					98
99	AT/AAC Specialist Salary (1.00 FTE)	\$102,645.00	\$5,656.00	\$108,301.00	5%	99
100	AT/AAC Specialist Fringe	\$30,487.00	(\$1,647.00)	\$28,840.00	-5%	100
101	Mileage	\$850.00		\$850.00		101
102	SUBTOTAL: AT/ACC Specialist	\$133,982.00	\$4,009.00	\$137,991.00	3%	102

104 Occupational Therapists Salary (6.00 FTE) \$663,629.00 \$2,078.00 \$665,707.00 2% 10 105 Physical Therapist Salary (3.00 FTE) \$293,330.00 \$4,957.00 \$256,287.00 2% 10 106 Physical Therapist Fringe \$159,911.00 \$314.00 \$160,225.00 0% 10 107 Occupational Therapist Fringe \$329,032.00 \$293.00 \$329,325.00 0% 10 108 Supplies Administration \$1,515.00 \$1,515.00 \$1,515.00 10 109 Professional Business \$0,000 \$12,000.00 \$11,000.00 \$11,000.00 \$11,000.00 \$11,000.00 \$11,000.00 \$11,000.00 \$11,000.00 \$11,000.00 \$11,000.00 \$11,000.00 \$11,000.00 \$1,412,933.00 \$1,412,933.00 \$237,4724.00 \$1,412,933.00 \$1,412,933.00 \$238,411 117 Ocean View \$635,972.00 \$521,260.00 \$448,736.00 \$3	Line	BUDGET DESCRIPTION	1920 EST ACTLS	diff	2021 PROPOSED	%chg	Line
105 Physical Therapist Salary (3.00 FTE) \$291,330.00 \$4,957.00 \$296,287.00 2% 10 106 Physical Therapist Fringe \$159,911.00 \$314.00 \$160,225.00 0% 10 107 0 0 0 0 0 0 0 0 0	103	Occupational/Physical Therapy K12 Funded by Services Provided					103
106 Physical Therapist Fringe \$159,911.00 \$314.00 \$160,225.00 0% 10 107 Occupational Therapists Fringe \$329,032.00 \$293.00 \$329,325.00 0% 10 108 Supplies Administration \$1,515.00 \$15,151.00 10 109 Professional Business \$0.00 \$0.00 \$0.00 10 110 Mileage \$12,000.00 \$12,000.00 \$0.00 \$11 111 Contracted Services \$0.00 \$7,642.00 \$1,465,059.00 11 112 SUBTOTAL: Occupational Therapy K12 Funded by Service Provider \$1,457,417.00 \$7,642.00 \$1,465,059.00 11 113 NPS Tuition \$237,283.00 \$(\$112,183.00) \$12,5100.00 47% 11 115 Huntington Beach City \$237,283.00 \$(\$112,183.00) \$125,100.00 -36% 11 116 Huntington Beach City \$274,724.00 \$99,190.00 \$175,534.00 -36% 11 116 Huntington Beach City \$22,300.00 \$21,2	104	Occupational Therapists Salary (6.00 FTE)	\$663,629.00	\$2,078.00	\$665,707.00	0%	104
107 Occupational Therapists Fringe \$329,032.00 \$293.00 \$329,325.00 0% 10 108 Supplies Administration \$1,515.00 \$1,515.00 10 109 Professional Business \$0.00 \$0.00 \$12,000.00 \$12,000.00 \$12,000.00 \$12,000.00 \$12,000.00 \$11 110 Mileage \$12,000.00 \$0.00 \$0.00 \$0.00 \$1.00 \$1.00 \$1.00 \$1.00 \$1.00 \$1.00 \$1.10 \$1.10 \$1.10 \$1.00 \$1.00 \$1.00 \$1.10 \$1.11 \$1.00 \$1.00 \$1.00 \$1.11 \$1.10 \$1.00 \$1.00 \$1.00 \$1.11 \$1.11 \$1.10 \$1.10 \$1.10 \$1.11 <td>105</td> <td>Physical Therapist Salary (3.00 FTE)</td> <td>\$291,330.00</td> <td>\$4,957.00</td> <td>\$296,287.00</td> <td>2%</td> <td>105</td>	105	Physical Therapist Salary (3.00 FTE)	\$291,330.00	\$4,957.00	\$296,287.00	2%	105
108 Supplies Administration \$1,515.00 \$1,515.00 \$0.00 10 109 Professional Business \$0.00 \$1.2000.00 \$0.00 10 110 Mileage \$12,000.00 \$12,000.00 \$11,000.00 11 111 Contracted Services \$0.00 \$7,642.00 \$1,465,059.00 11 112 SUBTOTAL: Occupational Therapy K12 Funded by Service Provider \$1,457,417.00 \$7,642.00 \$1,465,059.00 13 113 NPS Tuition \$237,283.00 \$(\$112,183.00) \$125,100.00 47% 11 114 Fountain Valley \$237,283.00 \$(\$112,183.00) \$125,100.00 47% 11 115 Huntington Beach City \$274,724.00 \$(\$99,190.00) \$175,534.00 -36% 11 116 Huntington Beach High \$1,089,453.00 \$323,500.00 \$1,412,953.00 23% 11 117 Ocean View \$635,720.00 \$(\$217,236.00) \$418,736.00 -34% 11 118 Westminster \$262,730.00 \$(\$217,236.00) \$418,736.00 -48% 11 119 SUBTOTAL: NPS Tuition \$2,500,162.00 \$(\$230,801.00) \$2,269,361.00 -9% 11 120 Taxicab/Van Transportation \$126,847.00 \$(\$14,328.00) \$110,000.00 -13% 12 121 Fountain Valley \$126,847.00 \$(\$14,328.00) \$15,042.00 -49% 12 122 Huntington Beach City \$29,370.00 \$(\$14,328.00) \$110,000.00 -13% 12 123 Huntington Beach High \$98,460.00 \$72,053.00 \$170,513.00 42% 12 124 Ocean View \$113,250.00 \$22,938.00 \$170,513.00 42% 12 125 Westminster \$50,136.00 \$55,708.00 \$44,428.00 -11% 12 126 Holding \$0.00 \$5,708.00 \$44,428.00 -11% 12 127 SUBTOTAL: Taxicab/Van Transportation \$418,663.00 \$58,909.00 \$476,671.10 12% 12 128 County Tuition / Inter-District Tuition \$11,79,633.00 \$60.00 \$1,39,9227.00 \$16% 13 129 Fountain Valley \$114,100.00 \$68,909.00 \$60.00 -100% 13 131 Huntington Beach High \$1,179,633.00 \$21,594.00 \$1,399,227.00 616% 13 132 Ocean View \$68,909.00 \$68,909.00 \$60.00 -1000% 13 133 Westminster \$60.00 \$60.00 \$60.00 \$60.00 \$60.00 \$60.00 \$60.	106	Physical Therapist Fringe	\$159,911.00	\$314.00	\$160,225.00	0%	106
109 Professional Business \$0.00 \$12,000.00 \$12,000.00 \$12,000.00 \$11 \$11 \$11 \$Contracted Services \$5.00 \$5.00,00 \$11 \$11 \$11 \$SUBTOTAL: Occupational Therapy K12 Funded by Service Provider \$1,457,417.00 \$7,642.00 \$1,465,059.00 \$14 \$11 \$13 NPS Tuition \$237,283.00 \$112,183.00 \$125,100.00 -47% \$11 \$11 \$114 Fountain Valley \$237,283.00 \$512,890.00 \$175,534.00 -36% \$11 \$116 Huntington Beach City \$274,724.00 \$99,190.00 \$175,534.00 -36% \$11 \$116 Huntington Beach High \$1,089,453.00 \$323,500.00 \$1,412,953.00 23% \$11 \$118 Westminster \$635,972.00 \$521,7236.00 \$418,736.00 -34% \$11 \$118 Westminster \$262,730.00 \$125,500.00 \$418,736.00 -44% \$11 \$119 SUBTOTAL: NPS Tuition \$2,500,162.00 \$230,801.00 \$2,269,361.00 -9% \$11 \$120 Taxicab/Van Transportation \$2,500,162.00 \$230,801.00 \$2,269,361.00 -9% \$12 \$120 Huntington Beach City \$29,370.00 \$14,828.00 \$15,042.00 -43% \$12 \$12 Huntington Beach High \$98,460.00 \$72,053.00 \$170,513.00 42% 12 \$12 \$12 \$12 \$12 \$12 \$12 \$12 \$12 \$12 \$12 \$12 \$12 \$12 \$13 \$12 \$13 \$13 \$14 \$15 \$14 \$14 \$15 \$14 \$15 \$14 \$15 \$14 \$15 \$14 \$15 \$14 \$15 \$14 \$15 \$15 \$14 \$15 \$15 \$14 \$15 \$15 \$15 \$15 \$15 \$15 \$15 \$15 \$15 \$15 \$15 \$15 \$15 \$15 \$15 \$15 \$15 \$15	107	Occupational Therapists Fringe	\$329,032.00	\$293.00	\$329,325.00	0%	107
110 Mileage \$12,000.00 \$12,000.00 \$11,000.00 \$11 Contracted Services \$0.00 \$0.00 \$111 \$112 SUBTOTAL: Occupational Therapy K12 Funded by Service Provider \$1,457,417.00 \$7,642.00 \$1,465,059.00 \$1 \$111 \$113 NPS Tuition	108	Supplies Administration	\$1,515.00		\$1,515.00		108
111 Contracted Services \$0.00 \$1,455,059.00 \$1,455,045.00 \$1,455,0	109	Professional Business	\$0.00		\$0.00		109
SUBTOTAL: Occupational Therapy K12 Funded by Service Provider \$1,457,417.00 \$7,642.00 \$1,465,059.00 1% 11	110	Mileage	\$12,000.00		\$12,000.00		110
113 NPS Tuition	111	Contracted Services	\$0.00		-		111
114 Fountain Valley	112	SUBTOTAL: Occupational Therapy K12 Funded by Service Provider	\$1,457,417.00	\$7,642.00	\$1,465,059.00	1%	112
115 Huntington Beach City \$274,724.00 (\$99,190.00) \$175,534.00 -36% 11 116 Huntington Beach High \$1,089,453.00 \$323,500.00 \$1,412,953.00 23% 11 117 Ocean View \$635,972.00 (\$217,236.00) \$418,736.00 -34% 11 118 Westminster \$262,730.00 (\$125,692.00) \$137,038.00 -48% 11 119 SUBTOTAL: NPS Tuition \$2,500,162.00 (\$230,801.00) \$2,269,361.00 -9% 11 120 Taxicab/Van Transportation 12 Fountain Valley \$126,847.00 (\$16,847.00) \$110,000.00 -13% 12 122 Huntington Beach City \$29,370.00 (\$14,328.00) \$15,042.00 -49% 12 123 Huntington Beach High \$98,460.00 \$72,053.00 \$170,513.00 42% 12 124 Ocean View \$113,250.00 \$22,938.00 \$136,188.00 17 12 125 Westminster \$50,136.00 (\$5,708.00) \$44,428.00<	113	NPS Tuition					113
116 Huntington Beach High \$1,089,453.00 \$323,500.00 \$1,412,953.00 23% 11 117 Ocean View \$635,972.00 (\$217,236.00) \$418,736.00 -34% 11 118 Westminster \$262,730.00 (\$125,692.00) \$137,038.00 -48% 11 119 SUBTOTAL: NPS Tuition \$2,500,162.00 (\$230,801.00) \$2,269,361.00 -9% 11 120 Taxicab/Van Transportation 12 Fountain Valley \$126,847.00 (\$16,847.00) \$110,000.00 -13% 12 122 Huntington Beach City \$29,370.00 (\$14,328.00) \$15,042.00 -49% 12 123 Huntington Beach High \$98,460.00 \$72,053.00 \$170,513.00 42% 12 124 Ocean View \$113,250.00 \$22,938.00 \$136,188.00 17% 12 125 Westminster \$50,136.00 (\$5,708.00) \$44,428.00 -11% 12 126 Holding \$0.00 \$58,108.00 \$476,171.00 12%<	114	Fountain Valley	\$237,283.00	(\$112,183.00)	\$125,100.00	-47%	114
117 Ocean View \$635,972.00 (\$217,236.00) \$418,736.00 -34% 11 118 Westminster \$262,730.00 (\$125,692.00) \$137,038.00 -48% 11 119 SUBTOTAL: NPS Tuition \$2,500,162.00 (\$230,801.00) \$2,269,361.00 -9% 11 120 Taxicab/Van Transportation 12 12 Fountain Valley \$126,847.00 (\$16,847.00) \$110,000.00 -13% 12 122 Huntington Beach City \$29,370.00 (\$14,328.00) \$15,042.00 -49% 12 123 Huntington Beach High \$98,460.00 \$72,053.00 \$170,513.00 42% 12 124 Ocean View \$113,250.00 \$22,938.00 \$136,188.00 17% 12 125 Westminster \$50,136.00 (\$5,708.00) \$44,428.00 -11% 12 126 Holding \$0.00 \$58,108.00 \$476,171.00 12% 12 127 SUBTOTAL: Taxicab/Van Transportation \$418,063.00 \$58,108.00 \$47	115	Huntington Beach City	\$274,724.00	(\$99,190.00)	\$175,534.00	-36%	115
118 Westminster \$262,730.00 (\$125,692.00) \$137,038.00 -48% 11 119 SUBTOTAL: NPS Tuition \$2,500,162.00 (\$230,801.00) \$2,269,361.00 -9% 11 120 Taxicab/Van Transportation 12 121 Fountain Valley \$126,847.00 (\$16,847.00) \$110,000.00 -13% 12 122 Huntington Beach City \$29,370.00 (\$14,328.00) \$15,042.00 -49% 12 123 Huntington Beach High \$98,460.00 \$72,053.00 \$170,513.00 42% 12 124 Ocean View \$113,250.00 \$22,938.00 \$136,188.00 17% 12 125 Westminster \$50,136.00 (\$5,708.00) \$44,428.00 -11% 12 126 Holding \$0.00 \$50.00 \$0.00 \$0.00 \$0.00 127 SUBTOTAL: Taxicab/Van Transportation \$418,063.00 \$58,108.00 \$476,171.00 12% 12 128 County Tuition / Inter-District Tuition \$0.00 <	116	Huntington Beach High	\$1,089,453.00	\$323,500.00	\$1,412,953.00	23%	116
119 SUBTOTAL: NPS Tuition \$2,500,162.00 \$230,801.00 \$2,269,361.00 -9% 11 120 Taxicab/Van Transportation 12 121 Fountain Valley \$126,847.00 \$16,847.00 \$110,000.00 -13% 12 122 Huntington Beach City \$29,370.00 \$14,328.00 \$15,042.00 -49% 12 123 Huntington Beach High \$98,460.00 \$72,053.00 \$170,513.00 42% 12 124 Ocean View \$113,250.00 \$22,938.00 \$136,188.00 17% 12 125 Westminster \$50,136.00 \$5,708.00 \$44,428.00 -11% 12 126 Holding \$0.00 \$58,108.00 \$476,171.00 12% 12 127 SUBTOTAL: Taxicab/Van Transportation \$418,063.00 \$58,108.00 \$476,171.00 12% 12 128 County Tuition / Inter-District Tuition 12 Fountain Valley \$314,160.00 \$116,760.00 \$197,400.00 -37% 12 130 H	117	Ocean View	\$635,972.00	(\$217,236.00)	\$418,736.00	-34%	117
Taxicab/Van Transportation	118	Westminster	\$262,730.00	(\$125,692.00)	\$137,038.00	-48%	118
121 Fountain Valley \$126,847.00 (\$16,847.00) \$110,000.00 -13% 12 122 Huntington Beach City \$29,370.00 (\$14,328.00) \$15,042.00 -49% 12 123 Huntington Beach High \$98,460.00 \$72,053.00 \$170,513.00 42% 12 124 Ocean View \$113,250.00 \$22,938.00 \$136,188.00 17% 12 125 Westminster \$50,136.00 (\$5,708.00) \$44,428.00 -11% 12 126 Holding \$0.00 \$58,108.00 \$476,171.00 12% 12 127 SUBTOTAL: Taxicab/Van Transportation \$418,063.00 \$58,108.00 \$476,171.00 12% 12 128 County Tuition / Inter-District Tuition 12	119	SUBTOTAL: NPS Tuition	\$2,500,162.00	(\$230,801.00)	\$2,269,361.00	-9%	119
122 Huntington Beach City \$29,370.00 (\$14,328.00) \$15,042.00 -49% 12 123 Huntington Beach High \$98,460.00 \$72,053.00 \$170,513.00 42% 12 124 Ocean View \$113,250.00 \$22,938.00 \$136,188.00 17% 12 125 Westminster \$50,136.00 (\$5,708.00) \$44,428.00 -11% 12 126 Holding \$0.00 \$0.00 \$0.00 \$0.00 12 127 SUBTOTAL: Taxicab/Van Transportation \$418,063.00 \$58,108.00 \$476,171.00 12% 12 128 County Tuition / Inter-District Tuition 12	120	Taxicab/Van Transportation					120
123 Huntington Beach High \$98,460.00 \$72,053.00 \$170,513.00 42% 12 124 Ocean View \$113,250.00 \$22,938.00 \$136,188.00 17% 12 125 Westminster \$50,136.00 (\$5,708.00) \$44,428.00 -11% 12 126 Holding \$0.00 \$0.00 \$0.00 12 127 SUBTOTAL: Taxicab/Van Transportation \$418,063.00 \$58,108.00 \$476,171.00 12% 12 128 County Tuition / Inter-District Tuition \$314,160.00 (\$116,760.00) \$197,400.00 -37% 12 130 Huntington Beach City \$0.00 \$0.00 \$0.00 0% 13 131 Huntington Beach High \$1,179,633.00 \$219,594.00 \$1,399,227.00 16% 13 132 Ocean View \$68,909.00 (\$68,909.00) \$0.00 -100% 13 133 Westminster \$311,389.00 \$14,502.00 \$325,891.00 4% 13	121	Fountain Valley	\$126,847.00	(\$16,847.00)	\$110,000.00	-13%	121
124 Ocean View \$113,250.00 \$22,938.00 \$136,188.00 17% 12 125 Westminster \$50,136.00 (\$5,708.00) \$44,428.00 -11% 12 126 Holding \$0.00 \$0.00 \$0.00 12 127 SUBTOTAL: Taxicab/Van Transportation \$418,063.00 \$58,108.00 \$476,171.00 12% 12 128 County Tuition / Inter-District Tuition 12 12 Fountain Valley \$314,160.00 (\$116,760.00) \$197,400.00 -37% 12 130 Huntington Beach City \$0.00 \$0.00 \$0.00 0% 13 131 Huntington Beach High \$1,179,633.00 \$219,594.00 \$1,399,227.00 16% 13 132 Ocean View \$68,909.00 (\$68,909.00) \$0.00 -100% 13 133 Westminster \$311,389.00 \$14,502.00 \$325,891.00 4% 13	122	Huntington Beach City	\$29,370.00	(\$14,328.00)	\$15,042.00	-49%	122
125 Westminster \$50,136.00 (\$5,708.00) \$44,428.00 -11% 12 126 Holding \$0.00 \$0.00 \$0.00 12 127 SUBTOTAL: Taxicab/Van Transportation \$418,063.00 \$58,108.00 \$476,171.00 12% 12 128 County Tuition / Inter-District Tuition 12	123	Huntington Beach High	\$98,460.00	\$72,053.00	\$170,513.00	42%	123
126 Holding \$0.00 \$0.00 12 127 SUBTOTAL: Taxicab/Van Transportation \$418,063.00 \$58,108.00 \$476,171.00 12% 12 128 County Tuition / Inter-District Tuition 12	124	Ocean View	\$113,250.00	\$22,938.00	\$136,188.00	17%	124
127 SUBTOTAL: Taxicab/Van Transportation \$418,063.00 \$58,108.00 \$476,171.00 12% 12 128 County Tuition / Inter-District Tuition 12 129 Fountain Valley \$314,160.00 (\$116,760.00) \$197,400.00 -37% 12 130 Huntington Beach City \$0.00 \$0.00 0% 13 131 Huntington Beach High \$1,179,633.00 \$219,594.00 \$1,399,227.00 16% 13 132 Ocean View \$68,909.00 (\$68,909.00) \$0.00 -100% 13 133 Westminster \$311,389.00 \$14,502.00 \$325,891.00 4% 13	125			(\$5,708.00)	• •	-11%	125
128 County Tuition / Inter-District Tuition 129 Fountain Valley \$314,160.00 (\$116,760.00) \$197,400.00 -37% 12 130 Huntington Beach City \$0.00 \$0.00 0% 13 131 Huntington Beach High \$1,179,633.00 \$219,594.00 \$1,399,227.00 16% 13 132 Ocean View \$68,909.00 (\$68,909.00) \$0.00 -100% 13 133 Westminster \$311,389.00 \$14,502.00 \$325,891.00 4% 13	126	Holding	\$0.00		\$0.00		126
129 Fountain Valley \$314,160.00 (\$116,760.00) \$197,400.00 -37% 12 130 Huntington Beach City \$0.00 \$0.00 0% 13 131 Huntington Beach High \$1,179,633.00 \$219,594.00 \$1,399,227.00 16% 13 132 Ocean View \$68,909.00 (\$68,909.00) \$0.00 -100% 13 133 Westminster \$311,389.00 \$14,502.00 \$325,891.00 4% 13	127	SUBTOTAL: Taxicab/Van Transportation	\$418,063.00	\$58,108.00	\$476,171.00	12%	127
130 Huntington Beach City \$0.00 \$0.00 0% 13 131 Huntington Beach High \$1,179,633.00 \$219,594.00 \$1,399,227.00 16% 13 132 Ocean View \$68,909.00 \$68,909.00 \$0.00 -100% 13 133 Westminster \$311,389.00 \$14,502.00 \$325,891.00 4% 13	128	County Tuition / Inter-District Tuition					128
131 Huntington Beach High \$1,179,633.00 \$219,594.00 \$1,399,227.00 16% 13 132 Ocean View \$68,909.00 \$68,909.00 \$0.00 -100% 13 133 Westminster \$311,389.00 \$14,502.00 \$325,891.00 4% 13	129	Fountain Valley	\$314,160.00	(\$116,760.00)	\$197,400.00	-37%	129
132 Ocean View \$68,909.00 (\$68,909.00) \$0.00 -100% 13 133 Westminster \$311,389.00 \$14,502.00 \$325,891.00 4% 13	130	Huntington Beach City	\$0.00		\$0.00	0%	130
133 Westminster \$311,389.00 \$14,502.00 \$325,891.00 4% 13	131	Huntington Beach High	\$1,179,633.00	\$219,594.00	\$1,399,227.00	16%	131
	132	Ocean View	\$68,909.00	(\$68,909.00)	\$0.00	-100%	132
134 SUBTOTAL: County Tuition / Inter-District Tuition \$1,874,091.00 \$48,427.00 \$1,922,518.00 3% 13	133	Westminster	\$311,389.00	\$14,502.00	\$325,891.00	4%	133
	134	SUBTOTAL: County Tuition / Inter-District Tuition	\$1,874,091.00	\$48,427.00	\$1,922,518.00	3%	134

Line	BUDGET DESCRIPTION	1920 EST ACTLS	diff	2021 PROPOSED	%chg	Line
135	County Tuition Ongoing					135
136	Fountain Valley	\$8,091.00		\$8,091.00		136
137	Huntington Beach High	\$3,745.00		\$3,745.00		137
138	Westminster	\$3,737.00		\$3,737.00		138
139	SUBTOTAL: County Tuition Ongoing	\$15,573.00	\$0.00	\$15,573.00	0	139
140	Other Non-Shared					140
141	ULS and SIBS Licenses	\$52,065.00		\$52,065.00		141
142	Low Incidence Chargeback	\$0.00		\$0.00		142
143	SUBTOTAL: Other Non-Shared	\$52,065.00	\$0.00	\$52,065.00	0%	143
144	SUBTOTAL: Responsible District	\$6,724,756.00	(\$112,584.00)	\$6,612,172.00	-2%	144
145	TOTAL BUDGET	\$9,964,693.00	(\$212,491.00)	\$9,752,202.00	-2%	145

6(24)

WOCCSE BUDGET 2020/2021

	WOCCSE BODGET 2020/2021	DUDCET
	PROPOSED BUDGET	BUDGET
		ADJUSTMENTS
		(summary)
2020/2021 Budgeted Amount	Adjustment Description	2020/2021 PROPOSED BUDGET
2020/2021 Budgeted Amount	Adjustment Description	PROPOSED BODGET
	AU Regional Services - Certificated Management - Salary Incr + Benefits Rate Adj	(\$5,243.00)
	AU Regional Services - Classified Management - Salary Incr + Benefits Rate Adj	\$2,157.00
	AU Regional Services - Confidential - Salary Incr + Benefits Rate Adj	\$3,417.00
	AU Regional Services - Classified - Salary Incr + Benefits Rate Adj	\$1,243.00
	AU Regional Services - Public Hearing Publishing Fees	(\$199.00)
	AU Program Specialist - Salary Inc + Benefits Rate Adj	(\$4,336.00)
	AU Occupational / Physical Therapy - Contracted Services Adj	(\$40,032.00)
	Low Incidence Materials - Decrease in Projected Funding Rate	(\$296.00)
	SDC Itinerant Teachers - Salary Incr + Benefits Rate Adj + ESY Hours	\$130.00
	VI Teachers - Salary Incr + Benefits Rate Adj + ESY Hours	\$14,983.00
	VI Braille Transcriber - Salary Incr + Benefits Rate Adj	\$180.00
	VI Itinerant Services - Contracted Services	(\$32,221.00)
	General Counsel Litigation Support Reserve Carryover	\$50,000.00
	PY Carryover Funds - Low Incidence - Not included in FY20/21	(\$61,781.00)
	PY Carryover Funds - WOCCSE Staff Development - Not included in FY20/21	(\$27,909.00)
\$3,140,030.00	Administrative Budget Adjustments	(\$99,907.00)
	percent change of Adminstrative Budget -3.08%	
	Autism Program Specialist - Salary Incr + Benefits Rate Adj	\$31.00
	AT/AAC Specialist - Salary Incr + Benefits Rate Adj	\$4,009.00
	OTs - Salary Incr + Benefits Rate Adj + ESY Hours	\$2,371.00
	PTs - Salary Incr + Benefits Rate Adj + ESY Hours	\$5,271.00
	Contracted Services - NPS Tuition - FVSD	(\$112,183.00)
	Contracted Services - NPS Tuition - HBCSD	(\$99,190.00)
	Contracted Services - NPS Tuition - HBUHSD	\$323,500.00
	Contracted Services - NPS Tuition - OVSD	(\$217,236.00)
	Contracted Services - NPS Tuition - WSD	(\$125,692.00)
	Contracted Services - Transportation - FVSD	(\$16,847.00)
	Contracted Services - Transportation - HBCSD	(\$14,328.00)
	Contracted Services - Transportation - HBUHSD	\$72,053.00
	Contracted Services - Transportation - OVSD	\$22,938.00
	Contracted Services - Transportation - WSD	(\$5,708.00)
	Contracted Services - County Tuition - FVSD	(\$116,760.00)
	Contracted Services - County Tuition - HBUHSD	\$219,594.00
	Contracted Services - County Tuition - OVSD	(\$68,909.00)
	Contracted Services - County Tuition - WSD	\$14,502.00
\$6,612,172.00	Non-Shared Budget Adjustments	(\$112,584.00)
	percent change of Non-Shared Budget -1.67%	
\$9,752,202.00	Total Budget Adjustments	(\$212,491.00)

2020/2021 EXCESS COST CONTRIBUTION

2020/2021 PROPOSED (B1)	FVSD	НВС	HBUHSD	OVSD	WSD	TOTAL
1. OCTOBER 2019 UDC	573	779	1,707	1,139	1,077	5,275
2. PERCENT TO TOTAL	10.86%	14.77%	32.36%	21.59%	20.42%	100.00%
3. 2018/2019 Excess Cost Estimate						
5,275 256.495924171	146,972.00	199,810.00	437,839.00	292,149.00	276,246.00	1,353,016.00
4. Autism Program	38,258.00	38,878.00	95,056.00	46,502.00	54,740.00	273,434.00
5. AT/AAC Specialist	34,498.00	34,498.00	-	34,497.00	34,498.00	137,991.00
6. OccupationaL Therapy	232,664.00	-	167,150.00	268,784.00	334,299.00	1,002,897.00
7. Physical Therapy	69,007.00	53,320.00	53,760.00	145,329.00	140,746.00	462,162.00
8. NPS/NPA Tuition	125,100.00	175,534.00	1,412,953.00	418,736.00	137,038.00	2,269,361.00
9. Taxicab/Van Transportation	110,000.00	15,042.00	170,513.00	136,188.00	44,428.00	476,171.00
10. County Tuition / Inter-District Tuition	197,400.00	-	1,399,227.00	-	325,891.00	1,922,518.00
11. Ongoing County Tuition	8,091.00		3,745.00		3,737.00	15,573.00
12. Purchase of ULS Licences	7,514.00	2,461.00	18,766.00	4,399.00	18,925.00	52,065.00
13. Low Incidence Chargebacks	-	-	-	-	-	-
14. TOTAL CONTRIBUTION	969,504.00	519,543.00	3,759,009.00	1,346,584.00	1,370,548.00	7,965,188.00
15. NET EXCESS COST CONTRIBUTION	146,972.00	199,810.00	437,839.00	292,149.00	276,246.00	1,353,016.00
16. Collections to Date	0.00	0.00	0.00	0.00	0.00	0.00
17. Balance	146,972.00	199,810.00	437,839.00	292,149.00	276,246.00	1,353,016.00
18. Monthly CONTRIBUTION Deduct	12,248.00	16,651.00	36,487.00	24,346.00	23,021.00	112,753.00

	2019/2020 ESTIMATED ACTUALS (EA) Excess Cost Contribution		2020/2021 PRO Excess Cost Co	` ,	DIFFERENCE	Excess Cost % Change	UDC %Change
	Excess Cost	2018 DEC UDC Count	2019 OCT Excess Cost UDC Count				
FVSD	\$149,173.00	594	\$146,972.00	573	(\$2,201.00)	-1.5%	-3.5%
НВС	\$208,942.00	832	\$199,810.00	779	(\$9,132.00)	-4.4%	-6.4%
нвн	\$427,176.00	1,701	\$437,839.00	1,707	\$10,663.00	2.5%	0.4%
OVSD	\$302,865.00	1,206	\$292,149.00	1,139	(\$10,716.00)	-3.5%	-5.6%
WSD	\$273,985.00	1,091	\$276,246.00	1,077	\$2,261.00	0.8%	-1.3%
TOTAL	\$1,362,141.00	5,424	\$1,353,016.00	5,275	(\$9,125.00)	-0.7%	-2.7%
Excess Cost per UDC	251.132190265		256.495924171		5.363733905	2.1%	

WEST ORANGE COUNTY CONSORTIUM FOR SPECIAL EDUCATION

NPA/NPS/RTC Contracted Services Summary

Proposed Budget Projections

Type of Placement	AB602	MH	Total	# IS A c	# Masters	Total	%
Type of Flacement	110002	IVIII	Total	т ЮА	π Wiasters	Total	/0
FVSD							-0/
Independent Contractor	-	-	-	0	0	0	0%
Non-Public Agency	5,900.00	-	5,900.00	2	2	4	33%
NPS Day School	119,200.37	8,271.20	127,471.57	3	3	6	50%
Residential Placement		132,833.08	132,833.08	1	1	2	17%
FVSD NPS/NPA Contracted Services	125,100.37	141,104.28	266,204.65	6	6	12	11%
HBCSD							
Independent Contractor	-	-	-	0	0	0	0%
Non-Public Agency	7,725.00	-	7,725.00	1	1	2	29%
NPS Day School	167,809.41	-	167,809.41	3	2	5	71%
Residential Placement	-	-	-	0	0	0	0%
HBCSD NPS/NPA Contracted Services	175,534.41	-	175,534.41	4	3	7	7%
HBUHSD							
Independent Contractor	24,000.00	25,000.00	49,000.00	1	1	2	3%
Non-Public Agency	51,377.53	-	51,377.53	19	2	21	32%
NPS Day School	1,337,575.64	93,983.12	1,431,558.76	20	8	28	42%
Residential Placement	-	1,356,133.21	1,356,133.21	8	7	15	23%
HBUHSD NPS/NPA Contracted Services	1,412,953.17	1,475,116.33	2,888,069.50	48	18	66	62%
OVSD Independent Contractor		_		0	0		0%
•		-	4.010.05			0	
Non-Public Agency	4,916.67	-	4,916.67	1	1	2	15%
NPS Day School	413,819.38	33,576.29	447,395.67	7	4	11	85%
Residential Placement		-		0	0	0	0%
OVSD NPS/NPA Contracted Services	418,736.05	33,576.29	452,312.34	8	5	13	12%
WSD							
Independent Contractor	-	-	-	0	О	O	0%
Non-Public Agency	10,000.00	-	10,000.00	1	1	2	25%
NPS Day School	127,038.34	18,138.60	145,176.94	3	3	6	75%
Residential Placement	-	-	-	0	0	0	0%
WSD NPS/NPA Contracted Services	137,038.34	18,138.60	155,176.94	4	4	8	8%
SELPA							
Independent Contractor	24,000.00	25,000.00	49,000.00	1	1	2	2%
Non-Public Agency	79,919.20	-	79,919.20	24	7	31	29%
NPS Day School	2,165,443.14	153,969.21	2,319,412.35	36	20	56	53%
Residential Placement	-	1,488,966.29	1,488,966.29	9	8	17	16%
SELPA NPS/NPA Contracted Services	2,269,362.34	1,667,935.50	3,937,297.84	70	36	106	100%

GRANT ALLOCATIONS 2020-2021

PROPOSED BUDGET PROJECTIONS

GRANT			RESOURCE	GRANT AMOUNT	RECEIVED	% RECEIVED
Basic Local Assistance	FVSD	HBCSD	3310 HBUHSD	8,327,823.00 OVSD	0.00 WSD	WOCCSE
Allocation	1,148,241.00		2,609,323.00	1,573,095.00	1,766,575.00	0.00
Received	0.00	1,230,589.00	0.00	0.00	0.00	0.00
Balance 100%	1,148,241.00	1,230,589.00	2,609,323.00	1,573,095.00	1,766,575.00	0.00
Federal Preschool			3315	233,449.00	0.00	0.009
	FVSD	HBCSD	HBUHSD	OVSD	WSD	WOCCSE
Allocation	27,843.00	46,404.00	0.00	84,241.00	74,961.00	0.00
Received	0.00	0.00	0.00	0.00	0.00	0.00
Balance 100%	27,843.00	46,404.00	0.00	84,241.00	74,961.00	0.00
Federal Mental Health			3327	517,807.00	0.00	0.00
	FVSD	HBCSD	HBUHSD	OVSD	WSD	WOCCSE
Allocation	0.00	0.00	0.00	0.00	0.00	517,807.00
Received	0.00	0.00	0.00	0.00	0.00	0.00
Balance 100%	0.00	0.00	0.00	0.00	0.00	517,807.00
State Mental Health En	titlement		6512	2,894,926.00	0.00	0.00%
	FVSD	HBCSD	HBUHSD	OVSD	WSD	WOCCSE
Allocation	261,846.00	122,696.00	1,775,111.00	180,333.00	190,898.00	364,042.00
RTC/NPS MH Costs	(141,104.00)	0.00	(1,475,117.00)	(33,576.00)	(18,139.00)	1,667,936.00
Final Rcvable	120,742.00	122,696.00	299,994.00	146,757.00	172,759.00	2,031,978.00
Received	0.00	0.00	0.00	0.00	0.00	0.00
Balance 100%	120,742.00	122,696.00	299,994.00	146,757.00	172,759.00	2,031,978.00
Preschool Staff Develo	pment		3345	2,320.00	0.00	0.00%
	FVSD	HBCSD	HBUHSD	OVSD	WSD	WOCCSE
Allocation	277.00	461.00	0.00	837.00	745.00	0.00
Received	0.00	0.00	0.00	0.00	0.00	0.00
Balance 100%	277.00	461.00	0.00	837.00	745.00	0.00
Early Intervention			3385	85,873.00	0.00	0.00%
	FVSD	HBCSD	HBUHSD	OVSD	WSD	WOCCSE
Allocation	0.00	0.00	0.00	0.00	20,000.00	65,873.00
Received	0.00	0.00	0.00	0.00	0.00	0.00
Balance 100%	0.00	0.00	0.00	0.00	20,000.00	65,873.00
Alternative Dispute Re	solution		3395	14,601.00	0.00	0.009
	FVSD	HBCSD	HBUHSD	OVSD	WSD	WOCCSE
Allocation	0.00	0.00	0.00	0.00	0.00	14,601.00
Received Balance 100%	0.00	0.00	0.00	0.00	0.00	0.00 14,601.00
	0.00	0.00				
Infant Discretionary			6515	6,686.00	0.00	0.00%
	FVSD	HBCSD	HBUHSD	OVSD	WSD	WOCCSE
Allocation	397.00	861.00	0.00	2,714.00	2,714.00	0.00
Received Balance 100%	397.00	0.00 861.00	0.00	2,714.00	2,714.00	0.00
AB 602 Special Educati	ion Annortionment		6500	27,835,949.00	0.00	0.009
איס מוז בייט	FVSD	HBCSD	HBUHSD	0VSD	WSD	WOCCSE
	1.420	110000	חפווסחוו	0 7 3 0	עטיי	
Allocation	3 653 438 00	3 584 893 00	9 075 326 00	4 711 156 00	5 024 122 00	1 797 በ14 በበ
Allocation Received	3,653,438.00	3,584,893.00 0.00	9,075,326.00	4,711,156.00 0.00	5,024,122.00	1,787,014.00 0.00

2020/2021 DISTRIBUTION OF MENTAL HEALTH FUNDING

Educationally Related Mental Health Services Costs and Allocations

Estimated Award Allocations

Proposed Budget Report - 06/02/20

Available Funds

Federal - 3327 18,007 Fed - 3327 ADA 517,807 State - 6512 2,894,926

535,814 TOTAL FEDERAL

 Fed - 3327 ADA

 ORIGINAL
 517,807

 AMENDMENT
 517,807

Total \$ 3,430,740

FEDERAL RESOURCE 3327 ALLOCATIONS

TOTAL SELPA FEDERAL EXPENDITURES							
Compass Center 20/21 Applied to 3327		509,232					
WOCCSE MH Support Progarm Specialist	İ	-					
Indirect Cost (5.22 %)		26,582					
TOTAL INITIAL SELPA FEDERAL EXPENDITURES	\$	535,814					

Selpa Expenditures by Award						
3327	18,007					
3327 ADA	517,807					
TOT SELPA EXP	535,814					

Avail Funds

	FED - 3327
\$	535,814
\$	(535,814)
4	

TOTAL INITIAL FEDERAL EXPENDITURES

- Remainder to be allocated by ADA

Federal 3327 ADA Allocations

			Remainder	Initial Selpa	FED - 3327 ADA		TOTAL 3327	\$ Per ADA
District	19/20 P1	%tage	ADA Allocation	Expenditures	Total Allocation	ADJUSTMENT	ALLOCATIONS	Allocation
FVSD	6,162.72	13.99%	-		-	-	-	\$ -
HBCSD	6,262.44	14.22%	-		-	-	-	\$ -
HBUHSD	15,311.74	34.76%	-		-	-	-	\$ -
OVSD	7,490.54	17.01%	-		-	-	-	\$ -
WSD	8,817.65	20.02%	-		-	-	-	\$ -
WOCCSE	-	0.00%	-	535,814	535,814	-	535,814	\$ 12.00
Total	44,045.09	100.00%	\$ -	\$ 535,814	\$ 535,814	\$ -	\$ 535,814	\$ 12.00

STATE RESOURCE 6512 ALLOCATIONS

TOTAL INITIAL SELPA STATE EXPENDITURES							
20/21 District RTC Mental Health/NPS Expenditures	\$ 1,667,936						
RTC Mental Health Travel	15,000						
Compass Center 20/21 Applied to 6512	331,726						
Indirect Cost (5.22 %)	17,316						
TOTAL INITIAL SELPA STATE EXPENDITURES	\$ 2,031,978						

20/21 RTC Mental Health/NPS Expenditures Detail								
District RTC MH & NPS Contracts To								
FVSD	141,104		141,104					
HBCSD	-		-					
HBUHSD	1,475,117		1,475,117					
OVSD	33,576		33,576					
WSD	18,139		18,139					
TOTAL	1,667,936	-	1,667,936					
		'						

Avail Funds

STATE - 6512
\$ 2,894,926
\$ (2.031.978)

B) TOTAL INITIAL SELPA STATE EXPENDITURES

\$ 862,948 Remainder to be allocated by ADA

State Resource 6512 Allocations

District	19/20 P1	%tage	Remainder Allocation	Total Initial SELPA State Exp	_	STATE - 6512 otal Allocation	RTC/NPS Costs Paid By SELPA		FINAL RCVBLE	Per ADA location
FVSD	6,162.72	13.99%	\$ 120,742	\$ 141,104	\$	261,846	\$ (141,104)	\$	120,742	\$ 42
HBCSD	6,262.44	14.22%	122,696	-		122,696	-		122,696	\$ 20
HBUHSD	15,311.74	34.76%	299,994	1,475,117		1,775,111	(1,475,117))	299,994	\$ 116
OVSD	7,490.54	17.01%	146,757	33,576		180,333	(33,576))	146,757	\$ 24
WSD	8,817.65	20.02%	172,759	18,139		190,898	(18,139))	172,759	\$ 22
WOCCSE	-	0.00%	-	364,042		364,042	1,667,936		2,031,978	\$ 8
Total	44,045.09	100.00%	\$ 862,948	\$ 2,031,978	\$	2,894,926	\$ -	\$	2,894,926	\$ 66

6(29)

SELPA | West Orange County Consortium for Special

Fiscal Year | 2020-21

LOCAL PLAN Section A: Contacts and Certifications SPECIAL EDUCATION LOCAL PLAN AREA



California Department of Education **Special Education Division** January 2020

SELPA | West Orange County Consortium for Special E

Fiscal Year | 2020-21

Contact Information and Certification Requirements

From the five choices below, check the box that best represents the Special Education Local Plan Area's (SELPA's) planned submission to the CDE: ☐ Initial Local Plan (new SELPAs only) ☐ Amended Governance and Administration Amended Local Educational Agency ☐ Amended Annual Plan Annual Plan Membership

Special Education Local Plan Area Contact Information

Include current contact information for the SELPA administrator and the administrative unit and fiscal agency responsible for the implementation of the local plan.

Special Education Local Plan Area Administrator

SELPA administrator position changes do not require amendments to the local plan. However, in such cases, new SELPA administrators assume the responsibility for the contents and implementation of the last submitted and approved local plan filed with the California Department of Education (CDE).

SELPA Contact Informati	ion			
SELPA Name	West Orange County 0	Consortium for S	Special Eduo	
SELPA Code	3020			
Street Address	5832 Bolsa Ave.		Zip Code	92649
City	Huntington Beach		County	Orange
Administrator First Name	Jimmy			
Administrator Last Name	Templin			
Email	jtemplin@hbuhsd.edu			
Telephone	714-903-7000	Extension		
Contact Title	Executive Director			
Web Address	woccse.hbuhsd.edu			

Page A-1 of 6 CDE Form Version 2.0

Fiscal Year 2020-21

Responsible Local Agency	(RLA)/Administrative Unit (AL	I) Contact Information
--------------------------	-------------------------------	------------------------

RLA/AU Huntington Beach Union High School District Street Address 5832 Bolsa Ave. Zip Code 92649 City **Huntington Beach** County Orange Superintendent First Name Clint Last Name Harwick **Email** charwick@hbuhsd.edu Extension Telephone 714-903-7000 Web Address www.hbuhsd.edu

Special Education Local Plan Agency Review Requirements

Community Advisory Committee

The SELPA must provide the local plan Governance and Administration component (Section B) to the Community Advisory Committee (CAC) for review. The CAC must be provided with at least 30 days to conduct this review.

The local plan was provided to the CAC for review on what date Feb 11, 2020

County Office of Education

(California Education Code (EC) sections 56140, 56195.1(c), and 56205)

Within 45 days, the County Office of Education (COE), or COEs (as applicable) must approve or disapprove any proposed initial local plan submitted by a local educational agency (LEA) or group of LEAs within the county or counties, and any amendment to the Governance and Administration element thereafter.

COE responsible for approving the Local Plan is the

Orange County Department of Education

The local plan was submitted to the COE on what date NA

NA

CDE Form Version 2.0 Page A-2 of 6

Fiscal Year | 2020-21

Public Hearing Requirements

Local Educational Agency

Annual Budget and Service Plans (Sections D, E, and Attachments)

LEAs participating in a SELPA's governance structure are not required to convene a separate public hearing for the adoption of the Annual Budget and Service Plans. However, LEAs must post PH notices at each school site with information related to the SELPA's PH for the adoption of the Annual Budget Plan, and/or Annual Service Plan at least 15 days before the hearing. Evidence of the posting should be maintained and made available upon request by the CDE.

Special Education Local Plan Area

Annual Budget and Services Plans (Sections D, E, and Attachments)

A PH notice for the adoption of the Annual Budget and/or Annual Service Plan(s) shall be posted at least 15 days before the hearing.

Annual Budget Plan PH Posting Date

May 11, 2020

Annual Budget Plan PH Date

May 26, 2020

Annual Services Plan PH Posting Date

May 11, 2020

Annual Services Plan PH Date

May 26, 2020

Submitting the Local Plan to the California Department of Education

STEP 1:

Section A is required when submitting any and all local plan sections to the CDE for approval.

STEP 2:

Select the radio button and check-box that represents whether the SELPA's organization is a single-LEA, or multiple-LEA structure; and the membership participation (including charter schools, COEs, and whether the SELPA meets the criteria for a small and sparse SELPA).

○ Single-LEA

Multiple-LEAs

☐ Charter Schools Only

■ LEAs Only (including Charter LEAs)

CDE Form Version 2.0 Page A-3 of 6

SELPA	West Orange County Consortium for Special E	Fiscal Year	2020-21
	COE/LEA		
	☐ Small and Sparse (EC sections 56211 through 56212)		

STEP 3:

Is the local plan component (Governance and Administration, Annual Budget Plan, or Annual Service Plan) an amendment to a previously submitted plan?

Yes	\bigcirc No	If "Yes," enter the fiscal year of the previously approved plan	2019-20

STEP 4:

Include the agency, name, and title of the participants who collaborated in the development of the local plan sections. Select the "Add" button to insert a new row and the "-" button to delete the corresponding row.

Add	Agency	First and Last Name	Title	Section
-	FVSD	Jennifer Weimer	CAC Member	Multiple Sections
	FVSD	Stephanie Jensen	CAC Member	Multiple Sections
	HBCSD	Kari Cone	CAC Member	Multiple Sections
-	HBCSD	Jamie Divis	CAC Member	Multiple Sections
-	HBCSD	Linda Stame	CAC Member	Multiple Sections
-	HBUHSD	Amy Tompkins	CAC Member	Multiple Sections
-	HBUHSD	Lan Tran	CAC Member	Multiple Sections
	HBUHSD	Nina Jones	CAC Member	Multiple Sections
	OVSD	Bobby Guillen	CAC Member	Multiple Sections
	OVSD	Leah Allen	CAC Member	Multiple Sections
	OVSD	Chileen Spaulding	CAC Member	Multiple Sections
	WSD	Olivia Ortega	CAC Member	Multiple Sections
-	WSD	MyLinh McDonald	CAC Member	Multiple Sections
	WSD	Jocelin Carmona	CAC Member	Multiple Sections

CDE Form Version 2.0 Page A-4 of 6

Fiscal Year | 2020-21

Add	Agency	First and Last Name	Title	Section
	FVSD	Kate Smith	Administrator	Multiple Sections
	HBCSD	Stacy Wheat	Administrator	Multiple Sections
	HBUHSD	Doug Siembieda	Administrator	Multiple Sections
	OVSD	Reagan Headrick	Administrator	Multiple Sections
	WSD	Darek Jaronczyk	Administrator	Multiple Sections
	WOCCSE	Jimmy Templin	Administrator	Multiple Sections
	WOCCSE	Lindy Leech-Painter	Administrator	Multiple Sections
	WOCCSE	Rachel Rios	Finance	Multiple Sections
	WOCCSE	Heidi Goble	Administrator	Multiple Sections
	HBUHSD	Jennifer Bledsoe	Parent	Multiple Sections
	OVSD	Kim Davis	Special Ed. Teacher	Multiple Sections
	OVSD	Lily Seelig	General Ed. Teacher	Multiple Sections
	OVSD	Kristen Spencer	General Ed. Teacher	Multiple Sections
	OVSD	Sara Ostoparvour	General Ed. Teacher	Multiple Sections
-	FVSD	Page Hertzberg	General Ed. Teacher	Multiple Sections
	HBUHSD	Kendra Rosales	General Ed. Teacher	Multiple Sections
	HBCSD	Cheryl Nord	Special Ed. Teacher	Multiple Sections
-	HBUHSD	Nikki Jo Brandt	Special Ed. Teacher	Multiple Sections
	WOCCSE	Erica Wagner	Resource Specialist	Multiple Sections
	WSD	Kristin Lomeli	Resource Specialist	Multiple Sections
	HBUHSD	Alison Peterson	Resource Specialist	Multiple Sections
	OVSD	Chileen Spaulding	Administrator	Multiple Sections
	OVSD	Keith Farrow	Finance	Multiple Sections
	WSD	Sandy Poteet	Finance	Multiple Sections

CDE Form Version 2.0 Page A-5 of 6

Fiscal Year 2020-21

STEP 5:

Select the check box to indicate which of the five certifications are being submitted. Include the total number of each type of certification being submitted.

Certification 1	Number Submitted	
■ Certification 2	Number Submitted	1
Certification 3	Number Submitted	
Certification 4	Number Submitted	
Certification 5	Number Submitted	

STEP 6:

Make sure all applicable certifications are signed electronically and are attached to this pdf.

STEP 7:

Electronically submit the completed section(s) to the CDE at <u>SELPALocalPlan@cde.ca.gov</u>. SELPAs may individually email the corresponding Sections (B, D, E), and the Attachments file to the CDE in the same manner. Or, SELPA may attach all files to a single email.

IMPORTANT: Include the SELPA name, "Local Plan" and the Sections (A, B, D, E, and/or Attachments) being submitted in the "Subject" line of all emails sent to the CDE.

CDE Form Version 2.0 Page A-6 of 6

Fiscal Year 2020-21

Certification 1: Governance and Administration

Certification 1 is required for an initial Section B submission to the CDE, and each subsequently amended submission.

I certify the attached Governance and Administration local plan section has been adopted at LEA public hearings by the represented local board(s) (LEA/county) and is the basis for the operation and administration of special education programs. I further assure the agency(ies) represented herein will meet all applicable requirements of state and federal laws, regulations, and state policies and procedures, including compliance with the Individuals with Disabilities Education Act (IDEA), Title 20 of *United States Code* (*USC*) 1400 et seq., implementing regulations under Title 34 *Code of Federal Regulations* (34 *CFR*) Parts 300 and 303, 29 *USC* 705 (20) and 794-794b, the Federal Rehabilitation Act of 1973 as amended, the provisions of the California *EC* Part 30, and Chapter 3 Division 1 of Title 5 of the *California Code of Regulations* (5 *CCR*). Copies of all interagency agreements have been attached to the Governance and Administration section of the local plan.

I further certify written agreements have been developed and entered into by LEAs participating in the local plan. Such agreements include, but are not limited to all provisions pursuant to *EC* Section 56195.7.

Web address where the SELPA local plan, including all sections, is posted.

woccse.hbuhsd.edu		
RLA/AU Authorized Agent	Da	te
Local Governance Council Chairperson	Da	te

SELPA Administrator

Date

Fiscal Year | 2020-21

Certification 2: Annual Budget Plan and Annual Service Plan

Certification 2 is required for an initial Section D, and/or E submission to the CDE and each subsequent annual revision.

I certify the attached local plan section(s) including, (1) the Annual Budget Plan; and/or (2) the Annual Service Plan has/have was/were adopted at a SELPA public hearing and is/are the basis for the operation and administration of special education programs specified herein. I further assure the agency(ies) represented will meet all applicable requirements of state and federal laws, regulations. and state policies and procedures, including compliance with the Individuals with Disabilities Education Act (IDEA), 20 USC 1400 et seq., and implementing regulations under 34 CFR Parts 300 and 303, 29 USC 705 (20) and 794-794b, the Federal Rehabilitation Act of 1973 as amended, the provisions of the California EC Part 30, and Chapter 3 Division 1 of 5 CCR.

Web address where the SELPA local plan, including all sections, is posted. woccse.hbuhsd.edu RLA/AU Authorized Agent Date Local Governance Council Chairperson Date SELPA Administrator Date

Fiscal Year | 2020-21

LOCAL PLAN

Section D: Annual Budget Plan

SPECIAL EDUCATION LOCAL PLAN AREA



California Department of Education **Special Education Division**

SELPA West Orange County Consortium for Special E Fiscal Year 2020-21

D. Budget Plan

Each special education local plan area (SELPA) must have a responsible local agency or an administrative unit (RLA/AU), which is the legal entity that receives funds and is responsible for seeing that every eligible child receives appropriate services.

Public Hearing Notice Posting Date:	May 11, 2020			
The Budget Plan was adopted at a SI	ELPA public hear	ring on (date):	May 26,	2020

Projected special education budget funding, revenues, and expenditures by local educational agencies (LEAs) are specified in **Attachments II–V**. This includes supplemental aids and services provided to meet the needs of students with disabilities as defined by the Individuals with Disabilities Education Act (IDEA), as well as those who are placed in regular education classrooms and environments, and those who have been identified with low incidence disabilities who also receive special education services. Enter the following information:

RLA/AU Name	Huntington Beach Union High School District	
Number of LEAs	5	
SELPA Mission Sta	atement—(this field is optional)	
SELPA Beliefs—(tl	his field is optional)	
SELPA Support Pr	rovided to LEAs	

CDE Form Version 2.0 Page D-1 of 6

Fiscal Year

2020-21

Table 1: Special Education Revenue by Source

Using the fields below, identify the special education revenues by funding source. The total revenue and the percent of total funding by source is automatically calculated.

Funding Revenue Source	Amount	Percentage of Total Funding
Assembly Bill (AB) 602 State Aid	\$27,836,606	26.47%
AB 602 Property Taxes	\$0	0.00%
Federal IDEA Part B	\$8,590,650	8.17%
Federal IDEA Part C	\$85,873	0.08%
State Infant/Toddler	\$349,617	0.33%
Preschool	\$0	0.00%
State Mental Health	\$2,894,926	2.75%
Federal Mental Health	\$680,285	0.65%
Other Federal/State Grants	\$891,139	0.85%
Other Other Local Rev/Contributions	\$63,852,452	60.71%
Total Revenue	105,181,548	100.00%

Using the form template provided in **Attachment II**, complete a distribution of revenues to all LEAs participating in the SELPA by funding source.

CDE Form Version 2.0 Page D-2 of 6

Fiscal Year

2020-21

Table 2: Total Budget by Object Codes

Object Code	Amount	Percentage of Total Funding
Object Code 1000—Certificated Salaries	42,224,768	40.14%
Object Code 2000—Classified Salaries	22,603,146	21.49%
Object Code 3000—Employee Benefits	25,013,035	23.78%
Object Code 4000—Supplies	\$841,140	0.80%
Object Code 5000—Services and Operations	10,998,369	10.46%
Object Code 6000—Capital Outlay	\$35,000	0.03%
Object Code 7000—Other Outgo and Financing*	\$3,466,090	3.30%
Total Expenditures	105,181,548	100.00%

Using the templates provided in **Attachment** III, complete a distribution of projected expenditures by LEAs participating in the SELPA by object code.

Payments to Other School Districts and County Office for student placements. Indirect costs for applicable federal and state grant programs.

CDE Form Version 2.0

^{*}Include a description of the expenditures identified under object code 7000:

Fiscal Year

2020-21

Table 3: Federal, State, and Local Revenue Summary

Using the fields below, identify funding by revenue jurisdiction and percent of total budget.

Revenue Source	Amount	Percentage of Total Funding
State Special Education Revenue	31,412,835	29.87%
Federal Revenue	\$9,916,261	9.43%
Local Contribution	63,852,452	60.71%
Total Revenue From All Sources	105,181,548	100.00%

Using the form template provided in **Attachment IV**, provide a complete distribution of revenues to all LEAs participating in the SELPA by federal and state funding source.

Special Education Local Plan Area Funding Distribution

Describe the basic premise of the SELPA Allocation Plan for distributing dollars as closely as possible to how they are earned.

Special Education income is distributed to each district pursuant to the annual ADA for each district.

Describe how the SELPA distributes IDEA revenues to the LEAs, including the models used to provide services to member LEAs:

IDEA revenues are distributed to LEAs based on Unduplicated pupil counts (UDC) associated with each IDEA grant (i.e., age level grants).

Mental Health revenues are first used to fund all ERMHS-related expenditures for students at each LEA who receive services including Residential Treatment Center (RTCs) Mental Health and related costs. Any remaining funds are distributed to each LEA pursuant to the P-2 ADA for support of local mental health services.

IDEA Early Intervention and ADR Expansion Grants are maintained at the SELPA level and used to provide IFSP case management, respite costs, and staff development activities to all member districts.

CDE Form Version 2.0 Page D-4 of 6

Fiscal Year

2020-21

Table 4: Special Education Local Plan Area Operating Expenditures

Using the fields below, identify the total projected SELPA operating expenditures by SELPA accounting codes, the amount, and the percent of total expenses.

Accounting Categories and Codes		Amount	Percentage of Total
Certificated Salaries Code	50505060	\$799,112	33.70%
Classified Salaries Code	50505060	\$545,318	23.00%
Employee Benefits Code	50505060	\$653,750	27.57%
Supplies Code	50505060	\$23,935	1.01%
Services and Operations Code	50505060	\$349,100	14.72%
Capital Outlay Code	50505060	\$0	0.00%
Other Outgo/Financing Code	50505060	\$0	0.00%
Total Operating Expenditures		\$2,371,215	100.00%

CDE Form Version 2.0 Page D-5 of 6

West Orange County Consortium for Special E SELPA

Fiscal Year

2020-21

Table 5: Projected Expenditures for Supplemental Aids and Services in the Regular Classroom for Students with Low Incidence Disabilities

Enter the total revenue expenditures for supplemental aids and services for students with disabilities who are placed in the regular education classroom and for those who are identified with low incidence disabilities.

Total Federal and State Revenue budgeted for Supplemental Aids and Service Expenditures in the Regular Classroom Setting

\$3,480,167

Total Federal and State Funding

41,329,096

Percent of Total LEA Federal and State Revenue Expenditures for Supplemental Aids and Services in the Regular Classroom Setting

8.42%

Total Projected Federal and State Revenue budgeted for Students with Low Incidence Disability Expenditures.

\$1,184,269

Percent of Total LEA Federal and State Revenue Expenditures for Students with Low Incidence Disabilities

2.87%

Using the form template provided in **Attachment V**, provide a complete distribution of projected federal and state revenue expenditures by LEAs participating in the SELPA.

CDE Form Version 2.0

LOCAL PLAN

Section E: Annual Service Plan

SPECIAL EDUCATION LOCAL PLAN AREA



California Department of Education

Special Education Division

Section E: Annual Service Plan

SELPA: West Orange County Consortium for Special E Fiscal Year: 2020-21

E. Annual Service Plan

California Education Code (EC) sections 56205(b)(2) and (d); 56001; and 56195.9

The annual service plan shall be adopted at a public hearing held by the Special Education Local Plan Area (SELPA). Notice of this hearing shall be posted in each school in the SELPA at least 15 days before the hearing. The annual service plan may be revised during any fiscal year according to the policymaking process as established and specified in the local plan consistent with *EC* sections 56001(f) and 56195.9. The annual service plan shall include a description of services to be provided by each local educational agency (LEA), including the nature of the services and the physical location at which the services will be provided, regardless of whether the LEA is participating in the local plan.

Services Included in the Local Plan: Annual Service Plan

All entities and individuals providing related services shall meet the qualifications found in Title 34 of the *Code of Federal Regulations* (34 *CFR*) Section 300.156(b), Title 5 of the *California Code of Regulations* (5 *CCR*) 3001(r) and the applicable portions 3051 et. seq.; and shall be either employees of an LEA or county office of education (COE), employed under contract pursuant to *EC* sections 56365-56366, or employees, vendors or contractors of the State Departments of Health Care Services or State Hospitals, or any designated local public health or mental health agency. Services provided by individual LEAs are listed in **Attachments V**. Services provided by school sites are listed in **Attachment VII**.

Include a description of the service provided and the physical location where the service is delivered:

CDE Form Version 2.0 Page E-1 of 34

Section E: Annual Service Plan SELPA: West Orange County Consortium for Special E Fiscal Year: 2020-21 330–Specialized Academic Instruction Service is Not Currently Provided Provide a detailed description of the services to be provided under this code. Specialized academic instruction: Adapting, as appropriate to the needs of the child with a disability, the content, methodology, or delivery of instruction to ensure access of the child to the general curriculum, so that he or she can meet the educational standards within the jurisdiction of the public agency that apply to all children. Physical location(s) where the service is provided: ■ Schools operated by the LEA Opportunity schools and classes Alternative schools Other Private/Parochial ☐ Community schools—COE Other **RTC** Community day schools—LEA ☐ Other ■ Nonpublic schools (NPSs)

☐ Other

CDE Form Version 2.0 Page E-2 of 34

Section E: Annual Service Plan SELPA: | West Orange County Consortium for Special E Fiscal Year: 2020-21 210-Family Training, Counseling, Home Service is Not Currently Provided Visits (Ages 0-2 only) Provide a detailed description of the services to be provided under this code. Family training, counseling, and home visits (ages 0–2 only): This service includes: services provided by social workers, psychologists, or other qualified personnel to assist the family in understanding the special needs of the child and enhancing the child's development. Note: Services provided by specialists (such as medical services, nursing services, occupational therapy, and physical therapy) for a specific function should be coded under the appropriate service category, even if the services were delivered in the home. Physical location(s) where the service is provided: Schools operated by the LEA Opportunity schools and classes Alternative schools Other ☐ Community schools—COE Other ☐ Community day schools—LEA Other Nonpublic agencies (NPAs) Other

NPSs

CDE Form Version 2.0 Page E-3 of 34

Section E: Annual Service Plan SELPA: West Orange County Consortium for Special E Fiscal Year: 2020-21 230-Nutrition (Ages 0-2 only) Service is Not Currently Provided Provide a detailed description of the services to be provided under this code. Nutrition services (ages 0–2 only): These services include conducting assessments in: nutritional history and dietary intake; anthropometric, biochemical, and clinical variables; feeding skills and feeding problems; and food habits and food preferences. Physical location(s) where the service is provided: Schools operated by the LEA Opportunity schools and classes Alternative schools Other |Not currently utilized ☐ Community schools—COE ີ Other ☐ Community day schools—LEA Other ☐ NPAs Other **NPSs** 240–Service Coordination (Ages 0-2 only) Service is Not Currently Provided Provide a detailed description of the services to be provided under this code. Service coordination (ages 0–2 only) Physical location(s) where the service is provided: Schools operated by the LEA Opportunity schools and classes Alternative schools ☐ Other Community schools—COE Other Community day schools—LEA Other NPAs Other

CDE Form Version 2.0 Page E-4 of 34

NPSs

Section E: Annual Service Plan SELPA: West Orange County Consortium for Special E Fiscal Year: 2020-21 250–Special Instruction (Ages 0-2 only) Service is Not Currently Provided Provide a detailed description of the services to be provided under this code. Special instruction (ages 0-2 only): Special instruction includes: the design of learning environments and activities that promote the child's acquisition of skills in a variety of developmental areas, including cognitive processes and social interaction; curriculum planning, including the planned interaction of personnel, materials, and time and space, that leads to achieving the outcomes in the child's individualized family service plan (IFSP); providing families with information, skills, and support related to enhancing the skill development of the child; and working with the child to enhance the child's development. Physical location(s) where the service is provided: Schools operated by the LEA Opportunity schools and classes Alternative schools Other Community schools—COE Other ☐ Community day schools—LEA Other NPAs Other **NPSs** 260–Special Education Aide (Ages 0-2 only) Service is Not Currently Provided Provide a detailed description of the services to be provided under this code. Special education aide in regular development class, childcare center, or family childcare home (ages 0-2 only) Physical location(s) where the service is provided: Schools operated by the LEA Opportunity schools and classes Alternative schools Other |Not currently utilized Community schools—COE Other Community day schools—LEA Other NPAs

CDE Form Version 2.0 Page E-5 of 34

Other

ີ NPSs

Section E: Annual Service Plan SELPA: West Orange County Consortium for Special E Fiscal Year: 2020-21 270–Respite Care (Ages 0-2 only) Service is Not Currently Provided Provide a detailed description of the services to be provided under this code. Respite care services (ages 0-2 only): Through the IFSP process, short-term care given inhome or out-of-home, which temporarily relieves families of the ongoing responsibility for specialized care for child with a disability. (Note: only for infants and toddlers from birth through 2, but under 3.) Physical location(s) where the service is provided: ■ Schools operated by the LEA Opportunity schools and classes ☐ Alternative Schools Other Community schools—COE Other Community day schools—LEA Other Nonpublic agencies (NPAs) Other Nonpublic school (NPS) sites 340-Intensive Individual Instruction Service is Not Currently Provided Provide a detailed description of the services to be provided under this code. Intensive individual instruction: IEP Team determination that student requires additional support for all or part of the day to meet his or her IEP goals. Physical location(s) where the service is provided: Schools operated by the LEA Deportunity schools and classes Alternative schools Other ☐ Community schools—COE Other ☐ Community day schools—LEA Other NPAs Other

CDE Form Version 2.0 Page E-6 of 34

NPSs

Section E: Annual Service Plan SELPA: West Orange County Consortium for Special E Fiscal Year: 2020-21 350-Individual and Small Group Instruction Service is Not Currently Provided Provide a detailed description of the services to be provided under this code. Individual and small group instruction: Instruction delivered one-to-one or in a small group as specified in an IEP enabling the individual(s) to participate effectively in the total school program. Physical location(s) where the service is provided: Schools operated by the LEA Opportunity schools and classes Other Community schools—COE Other Community day schools—LEA Other ☐ NPAs Other

NPSs

CDE Form Version 2.0 Page E-7 of 34

Section E: Annual Service Plan SELPA: West Orange County Consortium for Special E Fiscal Year: 2020-21 415–Speech and Language (5 CCR 3051.1) Service is Not Currently Provided Provide a detailed description of the services to be provided under this code. Language and speech: Language and speech services provide remedial intervention for eligible individuals with difficulty understanding or using spoken language. The difficulty may result from problems with articulation (excluding abnormal swallowing patterns, if that is the sole assessed disability); abnormal voice quality, pitch, or loudness; fluency; hearing loss; or the acquisition, comprehension, or expression of spoken language. Language deficits or speech patterns resulting from unfamiliarity with the English language and from environmental, economic or cultural factors are not included. Services include specialized instruction and services: monitoring, reviewing, and consultation, and may be direct or indirect, including the use of a speech consultant. Physical location(s) where the service is provided: Schools operated by the LEA Opportunity schools and classes ■ Other |RTC Alternative schools Community schools—COE ■ Other |Private/Parochial Community day schools—LEA Other □ NPAs Other ■ NPSs 425-Adapted Physical Education Service is Not Currently Provided (5 CCR 3051.5) Physical location(s) where the service is provided: Schools operated by the LEA Opportunity schools and classes ☐ Alternative schools Other Community schools—COE Other Community day schools—LEA Other □NPAs Other

CDE Form Version 2.0 Page E-8 of 34

■ NPSs

Section E: Annual Service Plan SELPA: | West Orange County Consortium for Special E Fiscal Year: 2020-21 435-Health and Nursing: Special Physical Service is Not Currently Provided Health Care (5 CCR 3051.12) Provide a detailed description of the services to be provided under this code. Health and nursing-specialized physical health care services: Specialized physical health care services means those health services prescribed by the child's licensed physician and surgeon, requiring medically related training of the individual who performs the services and which are necessary during the school day to enable the child to attend school (5 CCR Section 3051.12[b]). Specialized physical health care services include but are not limited to suctioning, oxygen administration, catheterization, nebulizer treatments, insulin administration, and glucose testing. Physical location(s) where the service is provided: Schools operated by the LEA Opportunity schools and classes Alternative schools Other ☐ Community schools—COE Other ☐ Community day schools—LEA Other **NPAs** Other

NPSs

CDE Form Version 2.0 Page E-9 of 34

Section E: Annual Service Plan SELPA: West Orange County Consortium for Special E Fiscal Year: 2020-21 436-Health and Nursing: Other Services Service is Not Currently Provided (5 CCR 3051.12) Provide a detailed description of the services to be provided under this code. Health and nursing-other services: This includes services that are provided to individuals with exceptional needs by a qualified individual pursuant to an IEP when a student has health problems which require nursing intervention beyond basic school health services. Services include managing the health problem, consulting with staff, group and individual counseling, making appropriate referrals, and maintaining communication with agencies and health care providers. These services do not include any physician supervised or specialized health care service. IEP required health and nursing services are expected to supplement the regular health services program. Physical location(s) where the service is provided: Schools operated by the LEA Opportunity schools and classes Alternative schools Other Community schools—COE Other Community day schools—LEA Other **NPAs**

Other

NPSs

CDE Form Version 2.0 Page E-10 of 34

Section E: Annual Service Plan SELPA: West Orange County Consortium for Special E Fiscal Year: 2020-21 445-Assistive Technology Services Service is Not Currently Provided (5 CCR 3051.19) Provide a detailed description of the services to be provided under this code. Assistive technology services: Any specialized training or technical support for the incorporation of assistive devices, adapted computer technology, or specialized media with the educational programs to improve access for students. The term includes a functional analysis of the student's needs for assistive technology; selecting, designing, fitting, customizing, or repairing appropriate devices; coordinating services with assistive technology devices; training or technical assistance for students with a disability, the student's family, individuals providing education or rehabilitation services, and employers. Physical location(s) where the service is provided: Schools operated by the LEA Opportunity schools and classes Alternative schools Other ☐ Community schools—COE Other Community day schools—LEA Other NPAs Other

NPSs

CDE Form Version 2.0 Page E-11 of 34

Section E: Annual Service Plan SELPA: West Orange County Consortium for Special E Fiscal Year: 2020-21 450–Occupational Therapy (5 CCR 3051.6) Service is Not Currently Provided Provide a detailed description of the services to be provided under this code. Occupational therapy: Occupational Therapy (OT) includes services to improve student's educational performance, postural stability, self-help abilities, sensory processing and organization, environmental adaptation and use of assistive devices, motor planning and coordination, visual perception and integration, social and play abilities, and fine motor abilities. Both direct and indirect services may be provided within the classroom, other educational settings, or the home, in groups or individually, and may include therapeutic techniques to develop abilities, adaptations to the student's environment or curriculum, and consultation and collaboration with other staff and parents. Services are provided, pursuant to an IEP, by a qualified occupational therapist registered with the American Occupational Therapy Certification Board. Physical location(s) where the service is provided: ■ Schools operated by the LEA Opportunity schools and classes ☐ Alternative schools ■ Other |Private/Parochial Community schools—COE Other Community day schools—LEA Other **NPAs**

Other

■ NPSs

CDE Form Version 2.0 Page E-12 of 34

Section E: Annual Service Plan		
SELPA: West Orange County Consortium	m for Special E Fiscal Year: 2020-21	
460–Physical Therapy (5 CCR 305	(51.6) Service is Not Currently Provided	
Provide a detailed description of the se	ervices to be provided under this code.	
Physical therapy: These services are provided, pursuant to an IEP, by a registered physical therapist, or physical therapist assistant, when assessment shows a discrepancy between gross motor performance and other educational skills. Physical therapy includes, but is not limited to, motor control and coordination, posture and balance, self-help, functional mobility, accessibility and use of assistive devices. Services may be provided within the classroom, other educational settings or in the home, and may occur in groups or individually. These services may include adaptations to the student's environment and curriculum, selected therapeutic techniques and activities, and consultation and collaborative interventions with staff and parents.		
Physical location(s) where the service i	s provided:	
Schools operated by the LEA	Opportunity schools and classes	
☐ Alternative schools	☐ Other	
☐ Community schools—COE	☐ Other	
☐ Community day schools—LEA	☐ Other	
☐ NPAs	☐ Other	

CDE Form Version 2.0 Page E-13 of 34

Section E: Annual Service Plan SELPA: West Orange County Consortium for Special E Fiscal Year: 2020-21 510-Individual Counseling (5 CCR 3051.9) Service is Not Currently Provided Provide a detailed description of the services to be provided under this code. Individual counseling: One-to-one counseling, provided by a qualified individual pursuant to an IEP. Counseling may focus on such student aspects as education, career, personal, or be with parents or staff members on learning problems or guidance programs for students. Individual counseling is expected to supplement the regular guidance and counseling program. Physical location(s) where the service is provided: ■ Schools operated by the LEA Opportunity schools and classes ☐ Alternative schools Other RTC Community schools—COE Other Community day schools—LEA Other **NPAs** Other

■ NPSs

CDE Form Version 2.0 Page E-14 of 34

Section E: Annual Service Plan SELPA: West Orange County Consortium for Special E Fiscal Year: 2020-21 515-Counseling and Guidance Service is Not Currently Provided (5 CCR 3051.9) Provide a detailed description of the services to be provided under this code. Counseling and guidance: Counseling in a group setting, provided by a gualified individual pursuant to an IEP. Group counseling is typically social skills development, but may focus on such student aspects as education, career, personal, or be with parents or staff members on learning problems or guidance programs for students. IEP required group counseling is expected to supplement the regular guidance and counseling program. Guidance services include interpersonal, intrapersonal, or family interventions, performed in an individual or group setting by a qualified individual pursuant to an IEP. Specific programs include social skills development, self-esteem building, parent training, and assistance to special education students supervised by staff credentialed to serve special education students. These services are expected to supplement the regular guidance and counseling program. Physical location(s) where the service is provided: Schools operated by the LEA Opportunity schools and classes ☐ Alternative schools ■ Other |Private/Parochial Community schools—COE Other Community day schools—LEA Other

Other

NPAs

■ NPSs

CDE Form Version 2.0 Page E-15 of 34

Section E: Annual Service Plan SELPA: West Orange County Consortium for Special E Fiscal Year: 2020-21 520-Parent Counseling (5 CCR 3051.9) Service is Not Currently Provided Provide a detailed description of the services to be provided under this code. Parent counseling: Individual or group counseling provided by a qualified individual pursuant to an IEP to assist the parent(s) of special education students in better understanding and meeting their child's needs and may include parenting skills or other pertinent issues. IEP required parent counseling is expected to supplement the regular guidance and counseling program. Physical location(s) where the service is provided: Schools operated by the LEA Opportunity schools and classes Alternative schools Other RTC Community schools—COE Other Community day schools—LEA Other **NPAs** Other

■ NPSs

CDE Form Version 2.0 Page E-16 of 34

Section E: Annual Service Plan SELPA: West Orange County Consortium for Special E Fiscal Year: 2020-21 525–Social Worker (5 CCR 3051.13) Service is Not Currently Provided Provide a detailed description of the services to be provided under this code. Social work services: Social work services, provided by a qualified individual pursuant to an IEP, include, but are not limited to, preparing a social or developmental history of a child with a disability, group and individual counseling with the child and family, working with those problems in a child's living situation (home, school, and community) that affect the child's adjustment in school, and mobilizing school and community resources to enable the child to learn as effectively as possible in his or her educational program. Social work services are expected to supplement the regular guidance and counseling program. Physical location(s) where the service is provided: ☐ Schools operated by the LEA Opportunity schools and classes Alternative schools Other ☐ Community schools—COE Other ☐ Community day schools—LEA Other ∃ NPAs Other

■ NPSs

CDE Form Version 2.0 Page E-17 of 34

Section E: Annual Service Plan SELPA: West Orange County Consortium for Special E Fiscal Year: 2020-21 530–Psychological Services (5 CCR 3051.10) Service is Not Currently Provided Provide a detailed description of the services to be provided under this code. Psychological services: These services, provided by a credentialed or licensed psychologist pursuant to an IEP, include interpreting assessment results for parents and staff in implementing the IEP, obtaining and interpreting information about child behavior and conditions related to learning, and planning programs of individual and group counseling and guidance services for children and parents. These services may include consulting with other staff in planning school programs to meet the special needs of children as indicated in the IEP. IEP required psychological services are expected to supplement the regular guidance and counseling program. Physical location(s) where the service is provided: Schools operated by the LEA Opportunity schools and classes ■ Other |RTC Alternative schools Community schools—COE Other Community day schools—LEA Other **NPAs** Other

NPSs

CDE Form Version 2.0 Page E-18 of 34

Section E: Annual Service Plan SELPA: West Orange County Consortium for Special E Fiscal Year: 2020-21 535-Behavior Intervention (5 CCR 3051.23) Service is Not Currently Provided Provide a detailed description of the services to be provided under this code. Behavior intervention services: A systematic implementation of procedures designed to promote lasting, positive changes in the student's behavior resulting in greater access to a variety of community settings, social contacts, public events, and placement in the least restrictive environment. Physical location(s) where the service is provided: ■ Schools operated by the LEA Opportunity schools and classes Alternative schools Other Community schools—COE Other Community day schools—LEA Other NPAs Other ■ NPSs 540-Day Treatment Service is Not Currently Provided Provide a detailed description of the services to be provided under this code. Day treatment services: Structured education, training, and support services to address the student's mental health needs. Physical location(s) where the service is provided: Schools operated by the LEA Opportunity schools and classes ☐ Alternative schools Other |Not currently utilized Community schools—COE Other ☐ Community day schools—LEA Other **NPAs** Other

CDE Form Version 2.0 Page E-19 of 34

NPSs

Section E: Annual Service Plan SELPA: West Orange County Consortium for Special E Fiscal Year: 2020-21 545–Residential Treatment Service is Not Currently Provided Provide a detailed description of the services to be provided under this code. Residential treatment services: A 24-hour, out-of-home placement that provides intensive therapeutic services to support the educational program. Physical location(s) where the service is provided: Schools operated by the LEA Opportunity schools and classes ■ Other |RTC Alternative schools Community schools—COE ■ Other Private/parochial Community day schools—LEA Other **NPAs** Other **NPSs** 610-Specialized Service for Low Incidence Service is Not Currently Provided Disabilities (5 CCR 3051.16) Provide a detailed description of the services to be provided under this code. Specialized services for low incidence disabilities: Low incidence services are defined as those provided to the student population who have orthopedic impairment (OI), visual impairment (VI), who are deaf, hard of hearing (HH), or deaf-blind (DB). Typically, services are provided in education settings by an itinerant teacher or an itinerant teacher/specialist. Consultation is provided to the teacher, staff, and parents as needed. These services must be clearly written in the student's IEP, including frequency and duration of the services to the student. Physical location(s) where the service is provided: ■ Schools operated by the LEA Opportunity schools and classes ☐ Alternative schools Other Community schools—COE Other Community day schools—LEA Other ∃ NPAs Other

CDE Form Version 2.0 Page E-20 of 34

ີ NPSs

Section E. Annual Service Plan				
SELPA: West Orange County Consortium for Special E Fiscal Year: 2020-21				
710–Specialized Deaf and Hard of (5 CCR 3051.18)	Hearing Service is Not Currently Provided			
Provide a detailed description of the services to be provided under this code.				
Specialized deaf and hard of hearing services: These services include speech therapy, speech reading, auditory training, and/or instruction in the student's mode of communication. Rehabilitative and educational services; adapting curricula, methods, and the learning environment; and special consultation to students, parents, teachers, and other school personnel.				
Physical location(s) where the service i	s provided:			
■ Schools operated by the LEA	Opportunity schools and classes			
☐ Alternative schools	☐ Other			
☐ Community schools—COE	☐ Other			
☐ Community day schools—LEA	☐ Other			
□ NPAs	Other			
☐ NPSs				
 720–Audiological (5 CCR 3051.2) 	Service is Not Currently Provided			
Provide a detailed description of the se	rvices to be provided under this code.			
Audiological services: These services include measurements of acuity, monitoring amplification, and frequency modulation system use. Consultation services with teachers, parents, or speech pathologists must be identified in the IEP as to reason, frequency, and duration of contact; infrequent contact is considered assistance and would not be included.				
Physical location(s) where the service i	s provided:			
■ Schools operated by the LEA	Opportunity schools and classes			
☐ Alternative schools	☐ Other			
☐ Community schools—COE	☐ Other			
☐ Community day schools—LEA	☐ Other			
☐ NPAs	Other			
☐ NPSs				

CDE Form Version 2.0 Page E-21 of 34

Section E: Annual Service Plan	
SELPA: West Orange County Consorti	um for Special E Fiscal Year: 2020-21
725–Specialized Vision (5 CCR 3	Service is Not Currently Provided
Provide a detailed description of the	services to be provided under this code.
visual impairments. It includes asses necessary to meet the student's educe media; instruction in areas of need; of skills including alternative modes of revocational, and independent living skills providing services to the students sur	broad category of services provided to students with sment of functional vision; curriculum modifications cational needs including Braille, large type, and aural concept development and academic skills; communication eading and writing; and social, emotional, career, ills. It may include coordination of other personnel ch as transcribers, readers, counselors, orientation and I staff, and others, and collaboration with the student's
Physical location(s) where the service	e is provided:
Schools operated by the LEA	Opportunity schools and classes
☐ Alternative schools	☐ Other
☐ Community schools—COE	☐ Other
☐ Community day schools—LEA	☐ Other
☐ NPAs	☐ Other

☐ NPSs

CDE Form Version 2.0 Page E-22 of 34

Section E. Annual Service Plan	
SELPA: West Orange County Consortiu	m for Special E Fiscal Year: 2020-21
730–Orientation and Mobility (5 Co	CR 3051.3)
Provide a detailed description of the se	ervices to be provided under this code.
awareness and to understand how to them to travel safely and independent	n identified visual impairments are trained in body move. Students are trained to develop skills to enable by around the school and in the community. It may ts regarding their children requiring such services
Physical location(s) where the service	is provided:
■ Schools operated by the LEA □ Alternative schools □ Community schools—COE □ Community day schools—LEA □ NPAs □ NPSs	□ Opportunity schools and classes □ Other □ Other □ Other □ Other
● 735–Braille Transcription (5 CCR 3	Service is Not Currently Provided
Provide a detailed description of the se	ervices to be provided under this code.
include textbooks, tests, worksheets, o	services to convert materials from print to Braille. It may or anything necessary for instruction. The transcriber s well as Nemeth Code (mathematics) and be certified
Physical location(s) where the service	is provided:
■ Schools operated by the LEA	Opportunity schools and classes
☐ Alternative schools	☐ Other
☐ Community schools—COE	☐ Other
☐ Community day schools—LEA	☐ Other
☐ NPAs	Other

CDE Form Version 2.0 Page E-23 of 34

☐ NPSs

Section E: Annual Service Plan SELPA: West Orange County Consortium for Special E Fiscal Year: | 2020-21 740-Specialized Orthopedic Service Service is Not Currently Provided (5 CCR 3030(e) and 3051.16) Provide a detailed description of the services to be provided under this code. Specialized orthopedic services: Specially designed instruction related to the unique needs of students with orthopedic disabilities, including specialized materials and equipment. Physical location(s) where the service is provided: Opportunity schools and classes Schools operated by the LEA Other Not currently utilized Alternative schools Community schools—COE Other Community day schools—LEA Other **NPAs** Other **NPSs** 745–Reading Service (5 *CCR* 3051.16) Service is Not Currently Provided Provide a detailed description of the services to be provided under this code. Reading services Physical location(s) where the service is provided: Schools operated by the LEA Opportunity schools and classes Other |Not currently utilized Alternative schools Community schools—COE Other Community day schools—LEA Other **NPAs**

CDE Form Version 2.0 Page E-24 of 34

Other

NPSs

Section E: Annual Service Plan SELPA: West Orange County Consortium for Special E Fiscal Year: 2020-21 750–Note Taking Service (5 *CCR* 3051.16) Service is Not Currently Provided Provide a detailed description of the services to be provided under this code. Note taking services: Any specialized assistance given to the student for the purpose of taking notes when the student is unable to do so independently. This may include, but is not limited to, copies of notes taken by another student or transcription of tape-recorded information from a class or aide designated to take notes. This does not include instruction in the process of learning how to take notes. Physical location(s) where the service is provided: Schools operated by the LEA Opportunity schools and classes Other |Not currently utilized Alternative schools Community schools—COE Other Community day schools—LEA Other **NPAs** Other **NPSs** 755–Transcription Service (5 CCR 3051.16) Service is Not Currently Provided Provide a detailed description of the services to be provided under this code. Transcription services: Any transcription service to convert materials from print to a mode of communication suitable for the student. This may also include dictation services as it may pertain to textbooks, tests, worksheets, or anything necessary for instruction. Physical location(s) where the service is provided: Schools operated by the LEA Opportunity schools and classes Other |Not currently utilized Alternative schools Community schools—COE Other Community day schools—LEA Other **NPAs** Other

CDE Form Version 2.0 Page E-25 of 34

NPSs

Section E. Annual Service Plan	
SELPA: West Orange County Consortiu	m for Special E Fiscal Year: 2020-21
760–Recreation Service, Including Therapeutic Recreation (5 CCR 30	Service is Nint i Hrrentiv Provinen
Provide a detailed description of the se	ervices to be provided under this code.
instructional programs designed to ass	utic recreation: Therapeutic recreation and specialized sist pupils to become as independent as possible in nd appropriate, facilitate the pupil's integration into
Physical location(s) where the service	is provided:
☐ Schools operated by the LEA	Opportunity schools and classes
☐ Alternative schools	Other Not currently utilized
☐ Community schools—COE	Other
☐ Community day schools—LEA	Other
☐ NPAs	☐ Other
☐ NPSs	
 820-College Awareness (34 CFR 300.39 and 300.43) 	Service is Not Currently Provided
Provide a detailed description of the se	ervices to be provided under this code.
learning about higher education oppor	ss is the result of acts that promote and increase student tunities, information, and options that are available nning, course prerequisites, admission eligibility, and
Physical location(s) where the service	is provided:
■ Schools operated by the LEA	Opportunity schools and classes
☐ Alternative schools	■ Other RTC
☐ Community schools—COE	☐ Other
☐ Community day schools—LEA	Other
☐ NPAs	☐ Other
■ NPSs	

CDE Form Version 2.0 Page E-26 of 34

Section E: Annual Service Plan	
SELPA: West Orange County Consortiu	m for Special E Fiscal Year: 2020-21
 830–Vocational Assessment, Coul Guidance, and Career Assessment (5 CCR 3051.14) 	•
Provide a detailed description of the se	ervices to be provided under this code.
educational programs that are directly unpaid employment, and may include development and/or placement, and s	uidance, and career assessment: Organized related to the preparation of individuals for paid or provision for work experience, job coaching, ituational assessment. This includes career counseling r aptitudes, abilities, and interests in order to make
Physical location(s) where the service	is provided:
■ Schools operated by the LEA	Opportunity schools and classes
☐ Alternative schools	☐ Other
☐ Community schools—COE	Other
☐ Community day schools—LEA	☐ Other
□ NPAs	☐ Other

NPSs

CDE Form Version 2.0 Page E-27 of 34

Si	ection E: Annual Service Plan	
SI	ELPA: West Orange County Consortium	n for Special E Fiscal Year: 2020-21
	840–Career Awareness (5 CCR 305)	51.14) Service is Not Currently Provided
	Provide a detailed description of the ser	vices to be provided under this code.
	and career guidance. This also emphas	include a provision for self-advocacy, career planning, sizes the need for coordination between these e that students with disabilities in middle schools will funds.
	Physical location(s) where the service is	s provided:
	■ Schools operated by the LEA	☐ Opportunity schools and classes
	☐ Alternative schools	■ Other RTC
	☐ Community schools—COE	Other Private/parochial
	☐ Community day schools—LEA	Other
	☐ NPAs	☐ Other
	■ NPSs	
	 850–Work Experience Education (5 CCR 3051.14) 	Service is Not Currently Provided
	Provide a detailed description of the ser	vices to be provided under this code.
	programs that are directly related to the	erience education means organized educational e preparation of individuals for paid or unpaid on for a career requiring other than a baccalaureate or
	Physical location(s) where the service is	provided:
	☐ Schools operated by the LEA	☐ Opportunity schools and classes
	☐ Alternative schools	☐ Other
	☐ Community schools—COE	☐ Other
	☐ Community day schools—LEA	☐ Other
	☐ NPAs	☐ Other
		1

CDE Form Version 2.0 Page E-28 of 34

■ NPSs

Section E: Annual Service Plan	
SELPA: West Orange County Consortion	um for Special E Fiscal Year: 2020-21
855–Job Coaching (5 CCR 3051.	14) Service is Not Currently Provided
Provide a detailed description of the s	ervices to be provided under this code.
employee who may be experiencing and functions. The service is provided	difficulty with one or more aspects of the daily job tasks by a job coach who is highly successful, skilled and how the employee that is experiencing difficulty learns mprove job performance.
Physical location(s) where the service	is provided:
Schools operated by the LEA	Opportunity schools and classes
☐ Alternative schools	☐ Other
☐ Community schools—COE	☐ Other
☐ Community day schools—LEA	☐ Other
☐ NPAs	☐ Other

NPSs

CDE Form Version 2.0 Page E-29 of 34

Section E: Annual Service Plan	
SELPA: West Orange County Consortion	um for Special E Fiscal Year: 2020-21
 860–Mentoring (5 CCR 3051.14) 	Service is Not Currently Provided
Provide a detailed description of the s	ervices to be provided under this code.
through ongoing involvement. The me assistance as the learner encounters acquisition of job skills. Mentoring car	coaching relationship between a student and teacher entor offers support, guidance, encouragement and challenges with respect to a particular area such as a be either formal, as in planned, structured instruction, gh friendship, counseling, and collegiality in a casual,
Physical location(s) where the service	is provided:
■ Schools operated by the LEA	Opportunity schools and classes
☐ Alternative schools	☐ Other
☐ Community schools—COE	☐ Other
☐ Community day schools—LEA	☐ Other
☐ NPAs	Other

☐ NPSs

CDE Form Version 2.0 Page E-30 of 34

Section E: Annual Service Plan	
SELPA: West Orange County Consortium	n for Special E Fiscal Year: 2020-21
865–Agency Linkages, Referral and Placement (30 EC Section 56341.5)	Service is Not Currently Provided
Provide a detailed description of the ser	rvices to be provided under this code.
facilitates the linkage of individualized e family service plans under part C with ir State programs, such as title I of the Re	nt): Service coordination and case management that education programs under this part and individualized ndividualized service plans under multiple Federal and ehabilitation Act of 1973 (vocational rehabilitation), title d), and title XVI of the Social Security Act
Physical location(s) where the service is	s provided:
Schools operated by the LEA	Opportunity schools and classes
☐ Alternative schools	Other Private/parochial
☐ Community schools—COE	Other
☐ Community day schools—LEA	☐ Other
☐ NPAs	☐ Other
☐ NPSs	
870–Travel Training, Including Mobi Training (5 CCR 3051.3)	Service is Not Currently Provided
Provide a detailed description of the ser	rvices to be provided under this code.
Travel training (includes mobility training	g)
Physical location(s) where the service is	s provided:
☐ Schools operated by the LEA	Opportunity schools and classes
☐ Alternative schools	Other Not currently utilized
☐ Community schools—COE	☐ Other
☐ Community day schools—LEA	☐ Other
☐ NPAs	Other

CDE Form Version 2.0 Page E-31 of 34

Section E: Annual Service Plan SELPA: West Orange County Consortium for Special E Fiscal Year: 2020-21 890-Other Transition Services Service is Not Currently Provided (5 CCR 3051 and 3051.24) Provide a detailed description of the services to be provided under this code. Other transition services: These services may include program coordination, case management and meetings, and crafting linkages between schools and between schools and postsecondary agencies. Physical location(s) where the service is provided: Schools operated by the LEA Opportunity schools and classes Other ☐ Community schools—COE ☐ Other Community day schools—LEA Other ☐ NPAs Other

NPSs

CDE Form Version 2.0 Page E-32 of 34

Section E: Annual Service Plan SELPA: West Orange County Consortium for Special E Fiscal Year: | 2020-21 Qualified Service 900-Other Related Service (5 CCR 3051 and 3051.24) Physical location(s) where the service is provided: ■ Schools operated by the LEA Opportunity schools and classes Alternative schools Other RTC Community schools—COE ■ Other |Private/parochial Community day schools—LEA Other NPAs

Use of Code 900 requires further explanation. Related services may be provided throughout the full continuum of educational settings when needed as determined by the IEP team. All entities and individuals providing related services shall meet the qualifications found in 34 *CFR* sections 300.156(b) and 3001(r) and the applicable portions of section 3051 et seq. Provide a description of staff qualifications for each of the Code 900 services identified herein.

Other

NPSs

ABA Extended and SupervisionColab Physical Science (HBUHSD)Social Think Pull-Out (Private School student)D/HH Infant (unknown service)Aide Support - health/mobility/feedingSocial Thinking GroupConsult/Goal Monitor - Gen Ed. Pre-KSocial Thinking

O 900–Other Related Service (5 <i>CCR</i> 3051 and 3051.24)	Qualified Service
O 900–Other Related Service (5 <i>CCR</i> 3051 and 3051.24)	Qualified Service

CDE Form Version 2.0 Page E-33 of 34

Section E: Annual Service Plan SELPA: | West Orange County Consortium for Special E Fiscal Year: 2020-21 **Qualified Service** 900-Other Related Service (5 CCR 3051 and 3051.24) Physical location(s) where the service is provided: Schools operated by the LEA Opportunity schools and classes Alternative schools Other Community schools—COE Other Community day schools—LEA Other ∃ NPAs Other **NPSs** Use of Code 900 requires further explanation. Related services may be provided throughout the full continuum of educational settings when needed as determined by the IEP team. All entities and individuals providing related services shall meet the qualifications found in 34 CFR sections 300.156(b) and 3001(r) and the applicable portions of section 3051 et seq. Provide a description of staff qualifications for each of the Code 900 services identified herein.

CDE Form Version 2.0 Page E-34 of 34

SELPA | West Orange County Consortium for Special

Fiscal Year | 2020-21

LOCAL PLAN Attachments SPECIAL EDUCATION LOCAL PLAN AREA



California Department of Education **Special Education Division** January 2020

CDE Form Version 2.0

SELPA: West Orange County Consortium for Special E

Fiscal Year: 2020-21

Attachment I—Local Educational Agency Listing

Participating Local Educational Agency Identification

Enter the California Department of Education (CDE) issued county/district/school code (CDS) and the full name for each local educational agency (LEA) participating in the local plan. The LEA names will automatically populate the remaining attachments. Pursuant to California *Education Code (EC)* sections 56205(a)(12)(D)(iii) and 56195.1(b) and (c). Special Education Local Plan Areas (SELPAs) with one or more LEAs, or those who join with the county office of education (COE) to submit a local plan to the CDE for consideration of approval must include copies of joint powers agreements or contractual agreements, as appropriate.

Users may remove all entries in each Attachment template (I through VI) by selecting the "Reset" button below. Similarly, users may add, or remove table rows by selecting the "plus" or "minus" buttons bellow. Actions taken here will be automatically repeated for each table included herein.

Add or Delete Row	List Number	CDS CODE	LEA
+ -	1	3066498	Fountain Valley School District
+ -	2	3066530	Huntington Beach City School District
+ -	3	3066548	Huntington Beach Union High School District
+ -	4	3066613	Ocean View School District
+ -	5	3066746	Westminster School District

Attachment I-1 of 1

Attachment II

SELPA: West Orange County Consortium for Special E

Fiscal Year: 2020-21

Attachment II—Projected Special Education Revenue by Local Educational Agency

For each local educational agency (LEA) participating in the local plan, enter the projected special education revenue funding sources allowed by the Individuals with Disabilities Education Act (IDEA). Information included in this table must be consistent with revenues identified in Section D, Table 1.

LEA	Assembly Bill (AB) 602 State Aid	AB 602 Property Tax	Federal IDEA Part C	Federal IDEA Part B	State Infant/ Toddler	State Preschool	State Mental Health	Federal Mental Health	Subtotal
Fountain Valley Elementary School District	\$3,611,374	\$0	\$0	\$1,181,752	\$0	\$0	\$261,011	\$0	\$5,054,137
Huntington Beach City Elementary School District	\$3,643,366	\$0	\$0	\$1,291,317	\$0	\$0	\$209,635	\$0	\$5,144,318
Huntington Beach Union High School District	10,756,536	\$0	\$85,873	\$2,605,081	\$0	\$0	\$1,963,720	\$680,285	16,091,495
Ocean View Elementary School District	\$4,808,554	\$0	\$0	\$1,695,952	\$0	\$0	\$200,865	\$0	\$6,705,371
Westminster Elementary School District	\$5,016,776	\$0	\$0	\$1,816,548	\$349,617	\$0	\$259,695	\$0	\$7,442,636
Totals:	27,836,606	\$0	\$85,873	\$8,590,650	\$349,617	\$0	\$2,894,926	\$680,285	40,437,957

CDE Form Version 2.0 Attachment II-1 of 1

9(54)

Attachment III

SELPA: West Orange County Consortium for Special E

Fiscal Year: 2020-21

Attachment III—Projected Expenditures by Object Code by Local Educational Agency

For each local educational agency (LEA) participating in the local plan, enter the projected special education expenditures by LEA and object code as allowed by the IDEA. Information included in this table must be consistent with expenditures identified in Section D, Tables 2.

LEA	1000 Certificated Salaries	2000 Classified Salaries	3000 Employee Benefits	4000 Supplies	5000 Services and Operations	6000 Capital Outlay	7000 Other Outgo and Financing	Subtotal
Fountain Valley Elementary School District	\$4,732,000	\$3,119,306	\$3,145,133	\$70834	\$1,016,570	\$35000	\$0	12,118,843
Huntington Beach City Elementary School District	\$4,915,483	\$3,261,130	\$2,563,269	\$46537	\$1,044,348	\$0	\$520,662	12,351,429
Huntington Beach Union High School District	14,898,683	\$6,810,675	\$9,698,759	\$303,150	\$6,240,645	\$0	\$1,418,285	39,370,197
Ocean View Elementary School District	\$7,904,097	\$4,607,694	\$4,405,679	\$244,279	\$1,785,285	\$0	\$342,499	19,289,533
Westminster Elementary School District	\$9,774,505	\$4,804,341	\$5,200,195	\$176,340	\$911,521	\$0	\$1,184,644	22,051,546
Totals:	42,224,768	22,603,146	25,013,035	\$841,140	10,998,369	\$35,000	\$3,466,090	105,181,548

CDE Form Version 2.0 Attachment III-1 of 1

9(55)

Attachment IV

SELPA: West Orange County Consortium for Special E

Fiscal Year: 2020-21

Attachment IV—Projected Revenue by Federal, State, and Local Funding Source by Local Educational Agency

For each local educational agency (LEA) participating in the local plan, enter the projected special education expenditures allowed by each funding source. Information included in this table must be consistent with revenues identified in Section D, Table 3.

LEA	Federal Revenue	Percent of Total Federal Revenue	State Revenue	Percent of Total State Revenue	Local Revenue	Total Federal and State Fundings
Fountain Valley Elementary School District	\$1,181,752	11.92%	\$3,872,385	12.33%	\$7,064,706	\$5,054,137
Huntington Beach City Elementary School District	\$1,291,317	13.02%	\$3,853,001	12.27%	\$7,207,111	\$5,144,318
Huntington Beach Union High School District	\$3,930,692	39.64%	13,045,256	41.53%	22,394,249	16,975,948
Ocean View Elementary School District	\$1,695,952	17.10%	\$5,010,000	15.95%	12,583,581	\$6,705,952
Westminster Elementary School District	\$1,816,548	18.32%	\$5,632,193	17.93%	14,602,805	\$7,448,741
Totals:	\$9,916,261	100.00%	31,412,835	100.00%	63,852,452	41,329,096

CDE Form Version 2.0 Attachment IV-1 of 1

9(56)

Attachment V

SELPA: West Orange County Consortium for Special E

Fiscal Year: 2020-21

Attachment V—Projected Expenditures by Local Educational Agency for Supplemental Aids and Services in the Regular Classroom for Students with Disabilities and Those Identified with Low Incidence Disabilities

Enter the revenue allocated to each LEA for supplemental aids and services (SAS) for those students with disabilities placed in the regular classroom setting and those who are identified with low incidence (LI) disabilities. Information included in this table must be consistent with revenues identified in Section D, Table 5.

LEA	Total Federal and State Revenue	Total Revenue Allocated to SAS in Regular Classroom	Percent of Total LEA Federal and State Revenue SAS	Total Revenue Allocated to Students with LI Disabilities	Percent of Total LEA Federal and State Revenue Low Incidence	Total Percent of Projected Total Revenue by LEA for SAS and LI
Fountain Valley Elementary School District	\$5,054,137	\$0	0%	\$124,438	2%	2.46%
Huntington Beach City Elementary School District	\$5,144,318	\$889,844	17%	\$168,044	3%	20.56%
Huntington Beach Union High School District	16,975,948	\$2,217,308	13%	\$394,913	2%	15.39%
Ocean View Elementary School District	\$6,705,952	\$0	0%	\$256,271	4%	3.82%
Westminster Elementary School District	\$7,448,741	\$373,015	5%	\$240,603	3%	8.24%
Totals:	41,329,096	\$3,480,167	Not Applicable	\$1,184,269	Not Applicable	Not Applicable

CDE Form Version 2.0 Attachment V-1 of 1

SELPA: West Orange County Consortium for Special E

Fiscal Year: 2020-21

Attachment VI—Specialized Academic Instruction and Related Services by Local Educational Agency, Service Codes 210–900

LEA	 Enter the names of all LEAs, vendors or contractors of the State Departments of Health Care Services, State Hospitals, and any designated local public health or mental health agency participating in the local plan. Select the California Longitudinal Pupil Achievement Data System (CALPADs) School Owner Code from the drop-down menu. Check the box for each service provided by the corresponding LEA. If a service is not provided by a provider, leave the box "blank." Service codes are defined in Section E of the local plan. 										
Fountain Valley School District	330 ■ 210 ■ 220 230 240 ■ 250 ■ 260 270 340 ■ 350 360 370 415 ■ 425 ■ 436 ■ 445 ■ 460 510 ■ 515 ■ 520 ■ 525 530 ■ 535 ■ 540 545 610 710 715 720 ■ 725 ■ 730 ■ 735 ■ 740 745 750 755 760 820 830 840 850 855 860 865 870 890 900 ■ 900 900 900 900										
Huntington Beach City School District	330 ■ 210 ■ 220 230 240 ■ 250 ■ 260 270 ■ 340 ■ 350 360 370 415 ■ 425 ■ 435 436 445 450 ■ 460 ■ 510 ■ 515 ■ 520 ■ 525 ■ 530 535 ■ 540 545 610 710 ■ 715 720 ■ 725 ■ 730 ■ 735 740 745 750 755 760 820 830 840 850 855 860 865 870 890 900 ■ 900 900 900										
Huntington Beach Union High School District	330 ■ 210 220 230 240 250 ■ 260 270 340 ■ 350 360 370 415 ■ 425 ■ 436 ■ 445 ■ 450 ■ 460 ■ 510 ■ 520 ■ 525 ■ 530 ■ 535 ■ 540 545 ■ 610 710 ■ 715 ■ 720 ■ 725 ■ 730 ■ 735 ■ 740 745 750 755 760 820 ■ 830 ■ 840 ■ 855 ■ 865 ■ 870 890 ■ 900 ■ 900 ● 900 ● 900 ● 900 ● 900 ● 900 ● 900 ● ● 900 ● 900 ● 900 ● 900 ● 900 ● 900 ● 900 ● 900 ● 900 ● ● 900 <										

CDE Form Version 2.0 Attachment VI-1 of 2

Attachment VI

SELPA: West Orange County Consortium for Special E

LEA	 Enter the names of all LEAs, vendors or contractors of the State Departments of Health Care Services, State Hospitals, and any designated local public health or mental health agency participating in the local plan. Select the California Longitudinal Pupil Achievement Data System (CALPADs) School Owner Code from the drop-down menu. Check the box for each service provided by the corresponding LEA. If a service is not provided by a provider, leave the box "blank." Service codes are defined in Section E of the local plan. 								
Ocean View School District	330 ■ 210 ■ 220 230 240 ■ 250 ■ 260 270 ■ 340 350 ■ 360 ■ 370 ■ 415 ■ 425 ■ 435 ■ 445 450 ■ 460 ■ 515 ■ 520 ■ 525 530 ■ 535 ■ 540 545 610 710 ■ 715 ■ 725 ■ 735 ■ 740 745 750 755 760 820 830 840 850 855 860 865 870 890 900 ■ 900 900 900 900								
Westminster School District	330 ■ 210 ■ 220 230 240 ■ 250 ■ 260 270 ■ 340 ■ 350 360 370 415 ■ 425 ■ 435 ■ 445 ■ 460 ■ 510 ■ 525 ■ 530 ■ 530 ■ 540 545 610 ■ 710 ■ 725 ■ 735 740 745 750 755 760 820 830 840 850 855 860 865 870 890 900 ■ 900 ■ 900 900 900 ■								

CDE Form Version 2.0 Attachment VI-2 of 2


9(59)

Fiscal Year: 2020-21

Attachment VII—Specialized Academic Instruction and Related Services by School Site Participating Local Educational Agency and School Site Information

LEA: Fountain Valley School District										
Superintendent:	Mark Johns	son, Ed.D.	Phone:	7148433200						
Email: johnsonm	@fvsd.us									
Special Education	Director:	Kate Smith	Phone:	7148433200						
Email: smithk@f	vsd.us									
	School Site: Fulton Middle School CDS Code: 6027916									
School Ownership	o Code: 62:	Public Intermediate/Middle								
Specialized Academic Instruction—Code 330 is provided: ● Yes ○ No										
Related Services Co	urrently Pro	vided by the School Site:								
If code 900 is used, t	he specific s	ervice must be identified, and a	as will all ser\	vices provided, must						

meet requirements for licensing, certification, and provider qualifications in accordance with law.



Version 2.0 Attachment VII-1 of

Attachment VII—Specialized Academic Instruction and Related Services by School Site Participating Local Educational Agency and School Site Information

LEA:	Fountain Valley	School Distri	ct								
Superi	ntendent: Ma	rk Johnson, E		Phone:	7148433	200					
Email:	johnsonm@fv	sd.us									
Specia	I Education Dir	ector: Kate	Smith		Phone:	7148433	200				
Email: smithk@fvsd.us											
Schoo	I Site: Tamura	Elementary			CDS Code	e: 602792	4				
Schoo	l Ownership Co	de: 60: Publi	c Elementary								
Related	zed Academic In Services Current 00 is used, the solution under the solution is used.	ntly Provided	by the Schoor	ool Site:	as will all ser	•					
210	220 230	240	250	260	270	340	350				
360	370 415	425	435	436	445	450	460				
510	515 🔳 520	525	530	535	540	545	610				
710	715 720	725	730	735	740	745	750				
755	760 820	830	840	850	855	860	865				
870	890										
900			900								
900			900								

Version 2.0 Attachment VII-2 of

Attachment VII—Specialized Academic Instruction and Related Services by School Site Participating Local Educational Agency and School Site Information

LEA: Fountain Valley School District												
Superintendent: Mark Johnson, Ed.D. Phone: 7148433200												
Email: johnsonm@fvsd.us												
Special	ecial Education Director: Kate Smith Phone: 7148433200											
Email: smithk@fvsd.us												
School Site: Gisler Elementary CDS Code: 6027973												
School	Ownership Code:	0: Public E	lementary									
•	Specialized Academic Instruction—Code 330 is provided: Yes No Related Services Currently Provided by the School Site:											
	00 is used, the specificularity is used, the specificular is used in the specificular in the specifical in the specifica			•			•					
210	220 230	240	250	260	270	340	350					
360	370 415	425	435	436	445	450	460					
510	515 🔳 520	525	530	535	540	545	610					
710	715 720	725	730	735	740	745	750					
755	760 820	830	840	850	855	860	865					
870	890											
900			900									
900			900									

Version 2.0 Attachment VII-3 of

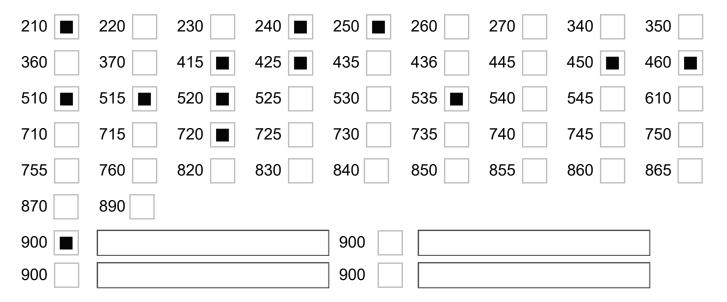
Attachment VII—Specialized Academic Instruction and Related Services by School Site Participating Local Educational Agency and School Site Information

LEA: Fountain Valley School District									
Superintendent: Mark Johnson, Ed.D.	Phone: 7148433200								
Email: johnsonm@fvsd.us									
Special Education Director: Kate Smith Phone: 7148433200									
Email: smithk@fvsd.us									
School Site: Newland Elementary	CDS Code: 6027999								
School Ownership Code: 60: Public Elementary									

Specialized Academic Instruction—Code 330 is provided: ● Yes ○ No

Related Services Currently Provided by the School Site:

If code 900 is used, the specific service must be identified, and as will all services provided, must meet requirements for licensing, certification, and provider qualifications in accordance with law.



Version 2.0 Attachment VII-4 of

900

SELPA: West Orange County Consortium for Special E Fiscal Year: 2020-21

Attachment VII—Specialized Academic Instruction and Related Services by School Site Participating Local Educational Agency and School Site Information

LEA: Fountain Valley School District												
Superi	ntendent:	Mark John	son, Ed.D.		Phone:	7148433	200					
Email:	johnsonn	n@fvsd.us										
Special Education Director: Kate Smith						Phone:	7148433	200				
Email: smithk@fvsd.us												
School	Site: Cox	Elementary	1			CDS Code	6066922	2				
School	Ownershi	p Code: 60	: Public El	ementary								
•		mic Instruct		•		Yes 🔿	No					
		urrently Pro	-									
	•	the specific or licensing,			•		•	•				
210	220	230	240	250	260	270	340	350				
360	370	415	425	435	436	445	450	460				
510	515	520	525	530	535	540	545	610				
710	715	720	725	730	735	740	745	750				
755	760	820	830	840	850	855	860	865				
870	890											

900

SELPA: West Orange County Consortium for Special E Fiscal Year: 2020-21

Attachment VII—Specialized Academic Instruction and Related Services by School Site Participating Local Educational Agency and School Site Information

LEA: Fountain Valley School District											
Superintendent: Mark Johsnon, Ed.D. Phone: 7148433200											
Email: johnsonm@fvsd.us											
Special Education Director: Kate Smith Phone: 7148433200											
Email: smithk@fvsd.us											
School Site: Oka Elementary CDS Code: 6060865											
School Ownership Code:	60: Public Eleme	entary									
Specialized Academic Instru	ction—Code 3	30 is provided:	• Yes O	No							
Related Services Currently F	Provided by the	School Site:									
If code 900 is used, the specific meet requirements for licensing		•		•	•						
210 220 230	240 25	260	270	340	350						
360 370 415	425 🔳 43	436	445	450	460						
510 🔳 515 🔳 520	525 53	535	540	545	610						
710 715 720	725 73	735	740	745	750						
755 760 820	830 84	0 850	855	860	865						
870 890											
900	9	00]						

Version 2.0 Attachment VII-6 of

SELPA: West Orange County Consortium for Special E Fiscal Year: 2020-21

Attachment VII—Specialized Academic Instruction and Related Services by School Site Participating Local Educational Agency and School Site Information

LEA: Fountain Valley School District												
Superii	ntendent:	Mark Johr	nson, Ed.D		Phone:	7148433	200					
Email: johnsonm@fvsd.us												
Special Education Director: Kate Smith Phone: 7148433200												
Email:	Email: smithk@fvsd.us											
School	School Site: Talbert Middle CDS Code: 6071096											
School	Ownershi	p Code: 62	2: Public In	termediate/	/Middle							
Specializ	ed Acader	nic Instruc	tion—Cod	e 330 is pr	ovided:	Yes (No					
Related S	Services C	urrently Pr	ovided by	the Schoo	ol Site:							
	•				•	s will all ser cations in a	•	•				
210	220	230	240	250	260	270	340	350				
360	370	415	425	435	436	445	450	460				
510	515	520	525	530	535	540	545	610				
710	715	720	725	730	735	740	745	750				
755	760	820	830	840	850	855	860	865				
870	890											
900				900								

Version 2.0 Attachment VII-7 of

SELPA: West Orange County Consortium for Special E Fiscal Year: 2020-21

Attachment VII—Specialized Academic Instruction and Related Services by School Site Participating Local Educational Agency and School Site Information

LEA: Fountain Valley School District													
Superintendent: Mark Johsnon, Ed.D. Phone: 7148433200													
Email: johnsonm@fvsd.us													
Special Education Director: Kate Smith Phone: 7148433200													
Email:	Email: smithk@fvsd.us												
School	School Site: Plavan Elementary CDS Code: 6085278												
School	Ownershi _l	p Code: 60	: Public El	ementary									
Specializ	ed Acaden	nic Instruct	ion—Cod	e 330 is pr	ovided: •	Yes 🔘	No						
Related S	Services C	urrently Pro	ovided by	the Schoo	l Site:								
		•				s will all ser cations in a	•						
210	220	230	240	250	260	270	340	350					
360	370	415	425	435	436	445	450	460					
510	515	520	525	530	535	540	545	610					
710	715	720	725	730	735	740	745	750					
755	760	820	830	840	850	855	860	865					
870	890												
900				900									

Version 2.0 Attachment VII-8 of

Attachment VII—Specialized Academic Instruction and Related Services by School Site Participating Local Educational Agency and School Site Information

LEA: [Fountain Valley School	ol District							
Superir	ntendent: Mark Johr	nson, Ed.D		Phone:	7148433	200			
Email:	johnsonm@fvsd.us								
Special	l Education Director:	Kate Sm		Phone:	7148433	200			
Email:	smithk@fvsd.us								
School Site: Masuda Middle CDS Code: 6094627									
School	School Ownership Code: 62: Public Intermediate/Middle								
Specialized Academic Instruction—Code 330 is provided: Yes No Related Services Currently Provided by the School Site:									
	00 is used, the specific uirements for licensing					•			
210	220 230	240	250	260	270	340	350		
360	370 415	425	435	436	445	450	460		
510	515 🔳 520	525	530	535	540	545	610		
710	715 720	725	730	735	740	745	750		
755	760 820	830	840	850	855	860	865		
870	890								
900			900						
900			900						

Version 2.0 Attachment VII-9 of

Attachment VII—Specialized Academic Instruction and Related Services by School Site Participating Local Educational Agency and School Site Information

LEA:	Fountain '	Valley Schoo	ol District						
Supe	rintendent:	intendent: Mark Johnson, Ed.D.					7148433200		
Email: johnsonm@fvsd.us									
Speci	ial Educatio		Phone:	7148433	200				
Email	l: smithk@	fvsd.us							
School Site: Courreges Elementary CDS Code: 6094632									
Scho	ol Ownersh	ip Code: 6	0: Public E	Elementary	,				
Related	I Services (900 is used,	•	ovided by	the Scho	ool Site: ntified, and	Yesas will all ser ifications in a	•		
210	220	230	240	250	260	270	340	350	
360	370	415	425	435	436	445	450	460	
510	515	520	525	530	535	540	545	610	
710	715	720	725	730	735	740	745	750	
755	760	820	830	840	850	855	860	865	
870	890								
900				900					
900				900					

Version 2.0 Attachment VII-10 of

Attachment VII—Specialized Academic Instruction and Related Services by School Site Participating Local Educational Agency and School Site Information

LEA:	Fountain Va	alley Schoo	l District					
Superir	erintendent: Mark Johnson, Ed.D.					Phone:	7148433	200
Email:	johnsonm	@fvsd.us						
Special	Education	Director:	Kate Sm		Phone:	7148433	200	
Email:	smithk@f\	/sd.us						
School	Site: Early	/ Start Prog	ıram		CDS Code) :		
School Ownership Code:								
Specializ	ed Academ	nic Instruc	tion—Cod	e 330 is pr	ovided: (Yes 🔘	No	
Related S	Services Cu	rrently Pr	ovided by	the Schoo	ol Site:			
		•				as will all ser fications in a	•	
210	220	230	240	250	260	270	340	350
360	370	415	425	435	436	445	450	460
510	515	520	525	530	535	540	545	610
710	715	720	725	730	735	740	745	750
755	760	820	830	840	850	855	860	865
870	890							
900				900				
900				900				

Version 2.0

Attachment VII—Specialized Academic Instruction and Related Services by School Site Participating Local Educational Agency and School Site Information

LEA: Huntington Beach City								
Superintendent: Gregg Haulk						Phone:	7149648	888
Email: ghaul@hbcsd.us								
Special Education Director: Stacy Wheat						Phone:	7149648	888
Email:	swheat@h	nbcsd.us						
School Site: Smith Elementary CDS Code: 6028831								
School	Ownership	Code: 60)· Public F	lementary				
0011001			7. 1 dollo E	- Iomoritary				
Specializ	ed Academ	nic Instruc	tion—Cod	le 330 is pı	rovided: (Yes 🔘	No	
Related S	Services Cu	rrently Pr	ovided by	the Schoo	ol Site:			
		•				as will all ser fications in a	•	
210	220	230	240	250	260	270	340	350
360	370	415	425	435	436	445	450	460
510	515	520	525	530	535	540	545	610
710	715	720	725	730	735	740	745	750
755	760	820	830	840	850	855	860	865
870	890							
900				900				
000				000				

Version 2.0 Attachment VII-12 of

SELPA: West Orange County Consortium for Special E Fiscal Year: 2020-21

Attachment VII—Specialized Academic Instruction and Related Services by School Site Participating Local Educational Agency and School Site Information

LEA:	Huntingtor	Beach City	/							
Superintendent: Gregg Haulk						Phone:	7149648	888		
Email:	ghaulk@	hbcsd.us								
Specia	I Education	n Director:	Stacy W	heat		Phone:	7149648	888		
Email:	swheat@	hbcsd.us								
School Site: Dwyer Middle CDS Code: 9028								9		
School	Ownershi	p Code: 62	2: Public In	termediate	/Middle					
Specialized Academic Instruction—Code 330 is provided: Yes No Related Services Currently Provided by the School Site:										
	•	•			•	is will all ser ications in a	•	•		
210	220	230	240	250	260	270	340	350		
360	370	415	425	435	436	445	450	460		
510	515	520	525	530	535	540	545	610		
710	715	720	725	730	735	740	745	750		
755	760	820	830	840	850	855	860	865		
870	890							_		
900				900						

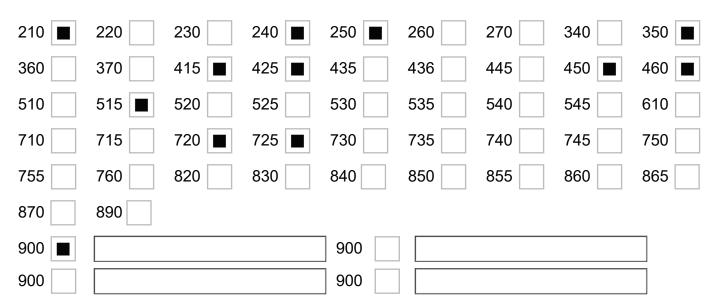
Version 2.0 Attachment VII-13 of

Attachment VII—Specialized Academic Instruction and Related Services by School Site Participating Local Educational Agency and School Site Information

Phone:	7149648888
Phone:	7149648888
CDS Code	: 6028864

Related Services Currently Provided by the School Site:

If code 900 is used, the specific service must be identified, and as will all services provided, must meet requirements for licensing, certification, and provider qualifications in accordance with law.



Version 2.0 Attachment VII-14 of

Attachment VII—Specialized Academic Instruction and Related Services by School Site Participating Local Educational Agency and School Site Information

LEA:	Huntington Beach	City							
Superi	ntendent: Gregg		Phone:	714946	8888				
Email:	ghaulk@hbcsd.us	S							
Specia	l Education Direct	or: Stacy W	/heat		Phone:	714964	8888		
Email: swheat@hbcsd.us									
School Site: Peterson Elementary CDS Code: 6028872									
Schoo	l Ownership Code:	60: Public E	lementary						
Related	Specialized Academic Instruction—Code 330 is provided: Yes No Related Services Currently Provided by the School Site: If code 900 is used, the specific service must be identified, and as will all services provided, must meet requirements for licensing, certification, and provider qualifications in accordance with law.								
210	220 230	240	250	260	270	340	350		
360	370 415	425	435	436	445	450	460		
510	515 520	525	530	535	540	545	610		
710	715 720	725	730	735	740	745	750		
755	760 820	830	840	850	855	860	865		
870	890								
900			900						
900			900						

Version 2.0 Attachment VII-15 of

Attachment VII—Specialized Academic Instruction and Related Services by School Site Participating Local Educational Agency and School Site Information

LEA:	LEA: Huntington Beach City											
Superin	ntendent: Gr	egg Hau	lk			Phone:	7149648	888				
Email:	ghaulk@hbcs	sd.us										
Special	Education Di	rector:	Stacy W	heat		Phone:	7149648	888				
Email: swheat@hbcsd.us												
School	School Site: Perry Elementary CDS Code: 6028880											
School	School Ownership Code: 60: Public Elementary											
•	ed Academic Services Curre			•		Yes 🔾	No					
	0 is used, the sirements for lid	-										
210	220 23	0 :	240	250	260	270	340	350				
360	370 41	5 🔳	425	435	436	445	450	460				
510	515 🔳 52	0	525	530	535	540	545	610				
710	715 72	0	725	730	735	740	745	750				
755	760 82	0	830	840	850	855	860	865				
870	890											
900				900								
900				900								

Version 2.0

Attachment VII—Specialized Academic Instruction and Related Services by School Site Participating Local Educational Agency and School Site Information

LEA:	Huntington	Beach City						
Superin	tendent:	Gregg Hau	ılk			Phone:	71496488	388
Email:	ghaulk@l	nbcsd.us						
Special	Education	n Director:	Stacy W	heat		Phone:	71496488	388
Email:	swheat@	hbcsd.us						
School	Site: Sow	vers Middle				CDS Code	: 6089072	!
School	Ownershi	p Code: 62	: Public In	termediate/	Middle			
Related S	Services C o		ovided by service mu	the Schoo	I Site:	Yes Cas will all serications in ac		•
210	220	230	240	250	260	270	340	350
360	370	415	425	435	436	445	450	460
510	515	520	525	530	535	540	545	610
710	715	720	725	730	735	740	745	750
755	760	820	830	840	850	855	860	865
870	890							
900				900				
900				900				

Version 2.0 Attachment VII-17 of

Attachment VII—Specialized Academic Instruction and Related Services by School Site Participating Local Educational Agency and School Site Information

LEA: Hu	untington	Beach City						
Superinte	endent:	Gregg Hau	lk			Phone:	71496488	888
Email: g	ghaulk@hl	ocsd.us						
Special E	ducation	Director:	Stacy Wh	neat		Phone:	71496488	888
Email: s	swheat@h	bcsd.us						
School Si	i te: Hawe	es Elementa	ary			CDS Code	: 6094643	
School O	wnership	Code: 60:	Public Ele	ementary				
Specialized Related Ser If code 900 i meet require	rvices Cu is used, th	rrently Pro	vided by tervice mu	t he Schoo l	Site:	s will all serv	•	•
210 2	20	230	240	250	260	270	340	350
360 3	70	415	425	435	436	445	450	460
510 5	15	520	525	530	535	540	545	610
710 7	15	720	725	730	735	740	745	750
755 7	60	820	830	840	850	855	860	865
870 8	90							
900				900				
900				900				

Version 2.0 Attachment VII-18 of

Attachment VII—Specialized Academic Instruction and Related Services by School Site Participating Local Educational Agency and School Site Information

LEA:	Huntingto							
Super	rintendent:	Gregg Ha	nulk			Phone:	7149648	888
Email	: ghaulk@)hbcsd.us						
Speci	al Educatio	n Director:	Stacy V	Vheat		Phone:	7149648	888
Email	: swheat@	hbcsd.us						
Schoo	ol Site: Mo	ffett Elemer	ntary			CDS Code	e: 6095111	I
Schoo	ol Ownersh	ip Code: 6	0: Public E	Elementary	/			
Special	ized Acade	mic Instruc	ction—Co	de 330 is	provided:	• Yes O	No	
Related	Services C	Currently P	rovided by	, the Scho	ool Site:			
	•	•			•	as will all ser lifications in a	•	•
210	220	230	240	250	260	270	340	350
360	370	415	425	435	436	445	450	460
510	515	520	525	530	535	540	545	610
710	715	720	725	730	735	740	745	750
755	760	820	830	840	850	855	860	865
870	890							
900				900				
900				900				\neg

Version 2.0 Attachment VII-19 of

900

SELPA: West Orange County Consortium for Special E Fiscal Year: 2020-21

Attachment VII—Specialized Academic Instruction and Related Services by School Site Participating Local Educational Agency and School Site Information

LEA: Huntington Beach City										
Superintendent: Gregg Ha	ulk	Phone:	7149648888							
Email: ghaulk@hbcsd.us										
Special Education Director:	Stacy Wheat	Phone:	7149648888							
Email: swheat@hbcsd.us										
School Site: Huntington Sea	cliff Elementary	CDS Code	6116065							
School Ownership Code: 60): Public Elementary									
Specialized Academic Instruc	·		No							
Related Services Currently Pr	ovided by the Schoo	ol Site:								
If code 900 is used, the specific meet requirements for licensing		•	•							
210 220 230	240 250	260 270	340 350							
360 370 415	425 🔳 435	436 445	450 🔳 460							
510 515 520	525 530	535 540	545 610 ■							
710 715 720	725 🔳 730	735 740	745 750							
755 760 820	830 840	850 855	860 865							
870 890										
900	900									

Version 2.0 Attachment VII-20 of

900

Attachment VII—Specialized Academic Instruction and Related Services by School Site Participating Local Educational Agency and School Site Information

LEA:	LEA: Huntington Beach Clty										
Superin	ntendent:	Gregg Ha	ulk			Phone:	7149648	888			
Email:	ghaulk@h	nbcsd.us									
Special	Education	n Director:	Stacy W	heat		Phone:	7149648	888			
Email:	Email: swheat@hbcsd.us										
School Site: Early Start Program CDS Code:											
School	Ownershi	p Code:									
Specializ	ed Acaden	nic Instruc	tion—Cod	e 330 is pr	ovided: (Yes •	No				
Related S	Services C	urrently Pr	ovided by	the Schoo	ol Site:						
		•			•	s will all ser cations in a		•			
210	220	230	240	250	260	270	340	350			
360	370	415	425	435	436	445	450	460			
510	515	520	525	530	535	540	545	610			
710	715	720	725	730	735	740	745	750			
755	760	820	830	840	850	855	860	865			
870	890										
900				900							
900				900							

Version 2.0 Attachment VII-21 of

Attachment VII—Specialized Academic Instruction and Related Services by School Site Participating Local Educational Agency and School Site Information

LEA:	Ocean Vi	ew						
Super	intendent:	Carole Ha	ansen, Ed.	E.		Phone:	714847	2551
Email	: chanser	n@ovsd.org						
Specia	al Educatio	Reagar		Phone:	7148472551			
Email	: rheadric	k@ovsd.org						
Schoo	ol Site: Cir	cle View Ele	ementary			CDS Code	60295	40
Schoo	ol Ownersh	nip Code: 6	0: Public E	Elementary				
If code 9	000 is used	•	service m	ust be ider	ntified, and	as will all ser lifications in a		•
210	220	230	240	250	260	270	340	350
360	370	415	425	435	436	445	450	460
510	515	520	525	530	535	540	545	610
710	715	720	725	730	735	740	745	750
755	760	820	830	840	850	855	860	865
870	890							
900				900				
900				900				


Version 2.0 Attachment VII-22 of

Attachment VII—Specialized Academic Instruction and Related Services by School Site Participating Local Educational Agency and School Site Information

LEA: Ocean View		
Superintendent: Carole Hansen, Ed.D.	Phone:	7148472551
Email: chansen@ovsd.org		
Special Education Director: Reagan Headrick	Phone:	7148472551
Email: rheadrick@ovsd.org		
School Site: College View Elementary	CDS Code	6029557
School Ownership Code: 60: Public Elementary		
pecialized Academic Instruction—Code 330 is provide	ed: Yes	No

Related Services Currently Provided by the School Site:

If code 900 is used, the specific service must be identified, and as will all services provided, must meet requirements for licensing, certification, and provider qualifications in accordance with law.



Version 2.0 Attachment VII-23 of

Attachment VII—Specialized Academic Instruction and Related Services by School Site Participating Local Educational Agency and School Site Information

LEA:	Ocean Vie	ew .								
Superir	ntendent:	Carole Ha	ansen, Ed.	D.		Phone:	7148472	2551		
Email:	chansen	@ovsd.org								
Special	Education	n Director:	Reagan	Headrick		Phone:	7148472	2551		
Email: rheadrick@ovsd.org										
School Site: Harbor View Elementary CDS Code: 6029581										
School	Ownersh	ip Code: 6	0: Public E	Elementary						
Related S	Services C O is used,	•	rovided by service m	the Schoolust be iden	ol Site:	Yes as will all ser fications in a	•			
210	220	230	240	250	260	270	340	350		
360	370	415	425	435	436	445	450	460		
510	515	520	525	530	535	540	545	610		
710	715	720	725	730	735	740	745	750		
755	760	820	830	840	850	855	860	865		
870	890									
900				900						
000				000						

Version 2.0 Attachment VII-24 of

Attachment VII—Specialized Academic Instruction and Related Services by School Site Participating Local Educational Agency and School Site Information

LEA: Ocean View											
Superintendent: Carole Hansen, Ed.D	D.		Phone:	71484725	551						
Email: chansen@ovsd.org											
Special Education Director: Reagan	Headrick		Phone:	71484725	551						
Email: rheadrick@ovsd.org											
School Site: Hope View Elementary CDS Code: 6029607											
School Ownership Code: 60: Public El	ementary										
Specialized Academic Instruction—Cod Related Services Currently Provided by If code 900 is used, the specific service mu meet requirements for licensing, certification	the School ust be identif	Site: ïed, and as	will all ser\		•						
210 220 230 240	250	260	270	340	350						
360 370 415 425	435	436	445	450	460						
510 515 520 525	530	535	540	545	610						
710 715 720 725	730	735	740	745	750						
755 760 820 830	840	850	855	860	865						
870 890											
900	900										
900	900				7						

Version 2.0 Attachment VII-25 of

900

SELPA: West Orange County Consortium for Special E Fiscal Year: 2020-21

Attachment VII—Specialized Academic Instruction and Related Services by School Site Participating Local Educational Agency and School Site Information

Email: rheadrick@ovsd.org									

Version 2.0 Attachment VII-26 of

900

Attachment VII—Specialized Academic Instruction and Related Services by School Site Participating Local Educational Agency and School Site Information

LEA:	Ocean Vi	ew						
Superir	ntendent:	Carole H	ansen, Ed.	D.		Phone:	7148472	2551
Email:	chansen	@ovsd.org						
Special	l Educatio	n Director	: Reagar	Headrick		Phone:	7148472	2551
Email:	rheadric	k@ovsd.org	J					
School	Site: Ma	rine View M	liddle			CDS Code	e: 602963	31
School	Ownersh	ip Code: 6	2: Public Ir	ntermediate	/Middle			
Related S	Services (00 is used,	•	rovided by	the Schoolust be iden	ol Site: tified, and	Yes as will all ser fications in a	•	
210	220	230	240	250	260	270	340	350
360	370	415	425	435	436	445	450	460
510	515	520	525	530	535	540	545	610
710	715	720	725	730	735	740	745	750
755	760	820	830	840	850	855	860	865
870	890							
900				900				
000				000				1

Version 2.0 Attachment VII-27 of

Attachment VII—Specialized Academic Instruction and Related Services by School Site Participating Local Educational Agency and School Site Information

LEA:	Ocean Vi	ew						
Super	rintendent:	Carole Ha	ansen, Ed.	D.		Phone:	714847	72551
Email	: chanser	n@ovsd.org						
Speci	al Education	on Director:	Reagar	Headrick		Phone:	714847	72551
Email	: rheadric	k@ovsd.org						
Schoo	ol Site: Oa	ak View Elen	nentary			CDS Code	e: 60296	56
Schoo	ol Ownersh	nip Code: 6	0: Public E	Elementary				
Related	Services (•	rovided by service m	/ the Scho lust be ider	ool Site:	as will all ser lifications in a		•
210	220	230	240	250	260	270	340	350
360	370	415	425	435	436	445	450	460
510	515	520	525	530	535	540	545	610
710	715	720	725	730	735	740	745	750
755	760	820	830	840	850	855	860	865
870	890							
900				900				
900				900				

Version 2.0 Attachment VII-28 of

Attachment VII—Specialized Academic Instruction and Related Services by School Site Participating Local Educational Agency and School Site Information

LEA:	Ocean Vie	W						
Superir	ntendent:	Carole Ha	nsen, Ed.D).		Phone:	7148472	551
Email:	chansen@	②ovsd.org						
Special	Education	n Director:	Reagan	Headrick		Phone:	7148472	551
Email:	rheadrick	@ovsd.org						
School	Site: Spri	ng View Mi	ddle			CDS Code	: 6029698	3
School	Ownershi	p Code: 62	2: Public Int	termediate/	Middle			
Specializ	ed Acaden	nic Instruc	tion—Cod	e 330 is pr	ovided: •	Yes O	No	
Related S	Services C	urrently Pr	ovided by	the Schoo	l Site:			
		•				s will all ser cations in a	•	
210	220	230	240	250	260	270	340	350
360	370	415	425	435	436	445	450	460
510	515	520	525	530	535	540	545	610
710	715	720	725	730	735	740	745	750
755	760	820	830	840	850	855	860	865
870	890							
900				900				

900

900

900

SELPA: West Orange County Consortium for Special E Fiscal Year: 2020-21

Attachment VII—Specialized Academic Instruction and Related Services by School Site Participating Local Educational Agency and School Site Information

LEA:	Ocean Vie	W						
Superi	ntendent:	Carole Ha	ınsen, Ed.D	D.		Phone:	7148472	551
Email:	chansen(@ovsd.org						
Specia	l Educatio	n Director:	Reagan	Headrick		Phone:	7148472	551
Email:	rheadrick	@ovsd.org						
School	Star	View Elem	entary			CDS Code	602970	6
School	Ownershi	p Code: 60): Public El	ementary				
•		nic Instruc		•		Yes (No	
Related S	Services C	urrently Pr	ovided by	the School	ol Site:			
	•	•			•	as will all ser ications in a	•	*
210	220	230	240	250	260	270	340	350
360	370	415	425	435	436	445	450	460
510	515	520	525	530	535	540	545	610
710	715	720	725	730	735	740	745	750
755	760	820	830	840	850	855	860	865
870	890							
900				900				

Version 2.0 Attachment VII-30 of

900

Attachment VII—Specialized Academic Instruction and Related Services by School Site Participating Local Educational Agency and School Site Information

LEA: Ocean View	
Superintendent: Carole Hansen, Ed.D.	Phone: 7148472551
Email: chansen@ovsd.org	
Special Education Director: Reagan Headrick	Phone: 7148472551
Email: rheadrick@ovsd.org	
School Site: Village View Elementary	CDS Code: 6029722
School Ownership Code: 60: Public Elementary	
Specialized Academic Instruction—Code 330 is provided:	: • Yes O No
Related Services Currently Provided by the School Site:	
If code 900 is used, the specific service must be identified, an meet requirements for licensing, certification, and provider qu	•
210 220 230 240 250 260	270 340 350
360 370 415 425 435 436	445 450 460

515 | ■ 725 I

Attachment VII—Specialized Academic Instruction and Related Services by School Site Participating Local Educational Agency and School Site Information

LEA:	Ocean Vie	w						
Superir	ntendent:	Carole Ha	ansen, Ed.l	D.		Phone:	7148472	551
Email:	chansen(@ovsd.org						
Special	Educatio	n Director:	Reagan	Headrick		Phone:	7148472	551
Email:	rheadrick	@ovsd.org						
School	Site: We	stmont Elen	nentary			CDS Code	602973	0
School	Ownershi	p Code: 6	0: Public E	lementary				
Related S	Services C 0 is used,	•	ovided by	t he Schoo ust be ident	ol Site:	Yes Cas will all ser	•	
210	220	230	240	250	260	270	340	350
360	370	415	425	435	436	445	450	460
510	515	520	525	530	535	540	545	610
710	715	720	725	730	735	740	745	750
755	760	820	830	840	850	855	860	865
870	890							
900				900				
000				000				

Version 2.0 Attachment VII-32 of

Attachment VII—Specialized Academic Instruction and Related Services by School Site Participating Local Educational Agency and School Site Information

LEA:	Ocean Vie	eW						
Superir	ntendent:	Carole Ha	ınsen, Ed.[D.		Phone:	7148472	551
Email:	chansen(@ovsd.org						
Special	l Educatio	n Director:	Reagan	Headrick		Phone:	7148472	551
Email:	rheadrick	@ovsd.org						
School	Site: Mes	sa View Mid	dle			CDS Code	: 6066849)
School	Ownershi	ip Code: 62	2: Public In	termediate,	/Middle			
Related S	Services C	•	ovided by	the Schoolust be ident	ol Site:	Yes Cas will all ser	•	
210	220	230	240	250	260	270	340	350
360	370	415	425	435	436	445	450	460
510	515	520	525	530	535	540	545	610
710	715	720	725	730	735	740	745	750
755	760	820	830	840	850	855	860	865
870	890							
900				900				
900				900				

Version 2.0 Attachment VII-33 of

Attachment VII—Specialized Academic Instruction and Related Services by School Site Participating Local Educational Agency and School Site Information

LEA: Ocean View					
Superintendent: Carole Hansen, Ed.I	D.		Phone:	71484725	551
Email: chansen@ovsd.org					
Special Education Director: Reagan	Headrick		Phone:	71484725	551
Email: rheadrick@ovsd.org					
School Site: Vista View Middle			CDS Code	e: 6068613	
				5. 0000013	
School Ownership Code: 62: Public In	termediate	/Middle			
Specialized Academic Instruction—Cod	le 330 is p	rovided:	• Yes (No	
Related Services Currently Provided by	•				
If code 900 is used, the specific service meet requirements for licensing, certification	ust be iden	tified, and a		•	•
210 220 230 240	250	260	270	340	350
360 370 415 425	435	436	445	450	460
510 515 520 525	530	535	540	545	610
710 715 720 725	730	735	740	745	750
755 760 820 830	840	850	855	860	865
870 890					
900	900				
900	900				Ī

Version 2.0 Attachment VII-34 of

Attachment VII—Specialized Academic Instruction and Related Services by School Site Participating Local Educational Agency and School Site Information

LEA:	Ocean Vi	ew						
Super	rintendent:	Carole Ha	ansen, Ed.	D.		Phone:	714847	'2551
Email	: chanser	n@ovsd.org						
Speci	al Education	on Director:	Reagar	n Headrick		Phone:	714847	2551
Email	: rheadric	ck@ovsd.org						
Schoo	ol Site: Go	olden View E	lementary			CDS Code	e: 60711	04
Schoo	ol Ownersh	nip Code: 6	0: Public E	Elementary				
Related	Services (rovided by service m	y the Scho	ool Site: ntified, and	as will all ser lifications in a	•	•
210	220	230	240	250	260	270	340	350
360	370	415	425	435	436	445	450	460
510	515	520	525	530	535	540	545	610
710	715	720	725	730	735	740	745	750
755	760	820	830	840	850	855	860	865
870	890							
900				900				
900				900				

Version 2.0 Attachment VII-35 of

Attachment VII—Specialized Academic Instruction and Related Services by School Site Participating Local Educational Agency and School Site Information

LEA: Oce	ean View						
Superinter	ndent: Carole Ha	nsen, Ed.D			Phone:	71484725	551
Email: ch	nansen@ovsd.org						
Special Ed	ducation Director:	Reagan I	Headrick		Phone:	71484725	551
Email: rh	neadrick@ovsd.org						
0.4103	- N. V. N.	П			00000	0000040	
School Sit	te: Mesa View Mid	ale			CDS Code	: 6066849	
School Ow	vnership Code: 62	2: Public Int	ermediate/l	Middle			
•	Academic Instruc		•		Yes 🔿	No	
Related Serv	vices Currently Pr	ovided by t	the School	Site:			
	s used, the specific ments for licensing					•	
210 22	20 230	240	250	260	270	340	350
360 37	70 415	425	435	436	445	450	460
510 🔳 51	520	525	530	535	540	545	610
710 71	720	725	730	735	740	745	750
755 76	820	830	840	850	855	860	865
870 89	90						
900			900				
900			900				7

Version 2.0 Attachment VII-36 of

Attachment VII—Specialized Academic Instruction and Related Services by School Site Participating Local Educational Agency and School Site Information

LEA:	Ocean Vie	₽W						
Superi	ntendent:	Carole Ha	ansen, Ed.l	D.		Phone:	714847	2551
Email:	chansen	@ovsd.org						
Specia	ıl Educatio	n Director:	Reagan	Headrick		Phone:	714847	2551
Email:	rheadrick	@ovsd.org						
Schoo	I Site: Hor	me Teachin	g			CDS Code):	
Schoo	l Ownersh	ip Code:						
Related If code 9	Services C 00 is used,	•	ovided by	the Schoo ust be iden	ol Site: tified, and	Yes as will all ser fications in a	•	•
210	220	230	240	250	260	270	340	350
360	370	415	425	435	436	445	450	460
510	515	520	525	530	535	540	545	610
710	715	720	725	730	735	740	745	750
755	760	820	830	840	850	855	860	865
870	890							
900				900				
900				900				

Version 2.0 Attachment VII-37 of

Attachment VII—Specialized Academic Instruction and Related Services by School Site Participating Local Educational Agency and School Site Information

Ocean Vie	eW						
ntendent:	Carole Ha	ansen, Ed.l	D .		Phone:	7148472	2551
chansen	@ovsd.org						
l Educatio	n Director:	Reagan	Headrick		Phone:	7148472	2551
rheadrick	@ovsd.org						
Site: Ear	ly Start				CDS Code):	
Ownershi	ip Code:						
Services C	urrently Pr	ovided by	the Schoolust be ident	ol Site:	as will all ser	•	•
220	230	240	250	260	270	340	350
370	415	425	435	436	445	450	460
515	520	525	530	535	540	545	610
715	720	725	730	735	740	745	750
760	820	830	840	850	855	860	865
890							
			900				
			900				
	chansend I Educatio Theadrick Site: Ear Ownershi Ted Acader Services Coordinates of the services of the servic	chansen@ovsd.org I Education Director: rheadrick@ovsd.org Site: Early Start Ownership Code: ced Academic Instruct Services Currently Properties of the specific direments for licensing 220 230 370 415 515 520 715 720 760 820 760 820	chansen@ovsd.org I Education Director: Reagan rheadrick@ovsd.org Site: Early Start Ownership Code: ced Academic Instruction—Code Services Currently Provided by 00 is used, the specific service muirements for licensing, certification 220 230 240 370 415 425 515 520 525 715 720 725 760 820 830	chansen@ovsd.org I Education Director: Reagan Headrick rheadrick@ovsd.org Site: Early Start Ownership Code: ced Academic Instruction—Code 330 is proceed by the School of the School	chansen@ovsd.org I Education Director: Reagan Headrick rheadrick@ovsd.org Site: Early Start Ownership Code: ced Academic Instruction—Code 330 is provided: Cervices Currently Provided by the School Site: Oi is used, the specific service must be identified, and cuirements for licensing, certification, and provider quality can be also be	chansen@ovsd.org I Education Director: Reagan Headrick Phone: rheadrick@ovsd.org Site: Early Start CDS Code Ownership Code: ced Academic Instruction—Code 330 is provided: • Yes Services Currently Provided by the School Site: 0 is used, the specific service must be identified, and as will all seruirements for licensing, certification, and provider qualifications in a 220 230 240 250 260 270 370 415 425 435 436 445 515 520 525 530 535 540 715 720 725 730 735 740 760 820 830 840 850 855 890	chansen@ovsd.org I Education Director: Reagan Headrick Phone: 7148472 rheadrick@ovsd.org Site: Early Start CDS Code: Ced Academic Instruction—Code 330 is provided: Yes No Services Currently Provided by the School Site: 100 is used, the specific service must be identified, and as will all services provuirements for licensing, certification, and provider qualifications in accordance 220 230 240 250 260 270 340 370 415 425 435 436 445 450 515 520 525 530 535 540 545 715 720 725 730 735 740 745 760 820 830 840 850 855 860 890

Version 2.0

Attachment VII—Specialized Academic Instruction and Related Services by School Site Participating Local Educational Agency and School Site Information

LEA:	Ocean View					
Superi	intendent: Carole Ha	nsen, Ed.D.		Phone:	71484725	51
Email:	chansen@ovsd.org					
Specia	al Education Director:	Reagan Headrick		Phone:	71484725	51
Email:	rheadrick@ovsd.org					
Schoo	I Site: Pleasant View E	Elementary		CDS Code	e: 6029664	
Schoo	ol Ownership Code: 60	: Public Elementary				
Related If code 9	zed Academic Instruct Services Currently Pro 00 is used, the specific s puirements for licensing,	ovided by the Scho service must be ider	ol Site:	s will all ser	•	•
210	220 230	240 250	260	270	340 3	350
360	370 415	425 🔳 435	436	445	450 🔳 4	160
510	515 520	525 530	535	540	545 6	610
710	715 720	725 730	735	740	745	750
755	760 820	830 840	850	855	860 8	365
870	890					
900		900				
900		900				

Version 2.0

Attachment VII—Specialized Academic Instruction and Related Services by School Site Participating Local Educational Agency and School Site Information

LEA: HBUHSD							
Superintendent: Clint Harwick, Ed.D.	Phone: 7149037000						
Email: charwick@hbuhsd.edu							
Special Education Director: Douglas Siembieda	Phone: 7149037000						
Email: dsiembieda@hbuhsd.edu							
School Site: Ocean View High	CDS Code : 3030145						
School Ownership Code: 66: Public High School							

Specialized Academic Instruction—Code 330 is provided:

Yes
No

Related Services Currently Provided by the School Site:

210	220	230	240	250	260	270	340	350
360	370	415	425	435	436	445	450	460
510	515	520	525	530	535	540	545	610
710	715	720	725	730	735	740	745	750
755	760	820	830	840	850	855	860	865
870	890							
900				900				
900				900				

Attachment VII—Specialized Academic Instruction and Related Services by School Site Participating Local Educational Agency and School Site Information

LEA:	HBUHSD							
Super	intendent:	Clint Ha	wick, Ed.D).		Phone:	714903	37000
Email:	charwick	(@hbuhsd.	edu					
Specia	al Educatio	on Directo	: Doug S	Siembieda		Phone:	714903	37000
Email:	dsiembie	eda@hbuh	sd.edu					
Schoo	ol Site: Co	ast High				CDS Code	30303	368
Schoo	ol Ownersh	nip Code: [63: Alterna	tive School	of Choice			
If code 9	000 is used,	the specifi	c service m		ntified, and	as will all ser lifications in a		•
210	220	230	240	250	260	270	340	350
360	370	415	425	435	436	445	450	460
510	515	520	525	530	535	540	545	610
710	715	720	725	730	735	740	745	750
755	760	820	830	840	850	855	860	865
870	890							
900				900				
900				900				

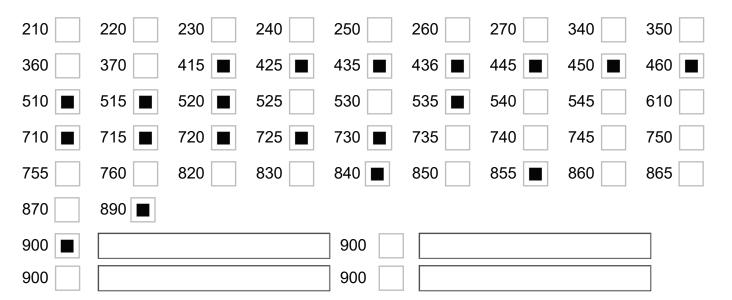
Version 2.0 Attachment VII-41 of

Attachment VII—Specialized Academic Instruction and Related Services by School Site Participating Local Educational Agency and School Site Information

LEA: HBUHSD							
Superintendent: Clint Harwick, Ed.D.	Phone:	7149037000					
Email: charwick@hbuhsd.edu							
Special Education Director: Doug Siembieda Phone: 7049037000							
Email: dsiembieda@hbuhsd.edu							
School Site: Edison High	CDS Code	: 3031895					
School Ownership Code: 66: Public High School							

Specialized Academic Instruction—Code 330 is provided: ● Yes ○ No

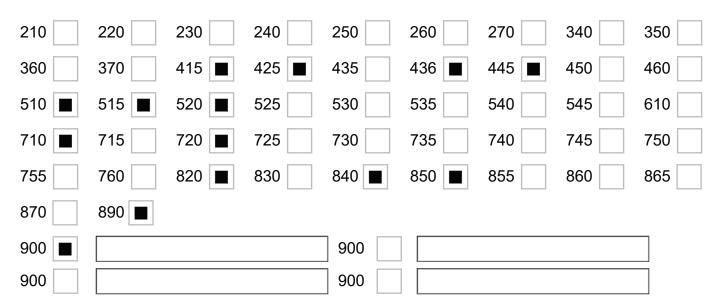
Related Services Currently Provided by the School Site:



Attachment VII—Specialized Academic Instruction and Related Services by School Site Participating Local Educational Agency and School Site Information

LEA: HBUHSD						
Superintendent: Clint Harwick, Ed.D.	Phone : 7149037000					
Email: charwick@hbuhsd.edu						
Special Education Director: Doug Siembieda	Phone : 7149037000					
Email: dsiembieda@hbuhsd.edu						
School Site: Fountain Valley High	CDS Code: 3032158					
School Ownership Code: 66: Public High School						
Specialized Academic Instruction—Code 330 is prov	rided: • Yes					
Related Services Currently Provided by the School S	Site:					
If code 900 is used, the specific service must be identifie	•					

meet requirements for licensing, certification, and provider qualifications in accordance with law.



Attachment VII—Specialized Academic Instruction and Related Services by School Site Participating Local Educational Agency and School Site Information

LEA: HBUHSD								
Superi	Superintendent: Clint Harwick, Ed.D.					Phone:	7149037	000
Email: charwick@hbuhsd.eud								
Specia	ıl Educatio	n Director:	Doug Si	embieda		Phone:	7149037	000
Email:	Email: dsiembieda@hbuhsd.edu							
Schoo	I Site: Hur	ntington Bea	ach High			CDS Code	3032940)
Schoo	l Ownersh	ip Code: 6	6: Public H	igh School				
Specializ	zed Acade	mic Instruc	tion—Cod	le 330 is pr	ovided:	Yes (No	
Related	Services C	urrently Pr	ovided by	the School	ol Site:			
		•				as will all ser ications in a	•	
210	220	230	240	250	260	270	340	350
360	370	415	425	435	436	445	450	460
510	515	520	525	530	535	540	545	610
710	715	720	725	730	735	740	745	750
755	760	820	830	840	850	855	860	865
870	890							

900

900

900

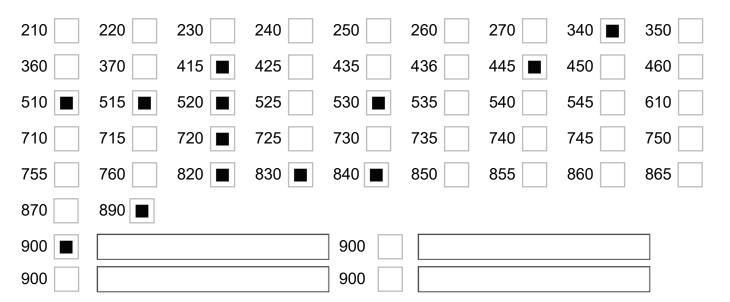
900

SELPA: | West Orange County Consortium for Special E 2020-21 Fiscal Year:

Attachment VII—Specialized Academic Instruction and Related Services by School Site Participating Local Educational Agency and School Site Information

LEA: HBUHSD		
Superintendent: Clint Harwick, Ed.D.	Phone:	714-903-7000
Email: charwick@hbuhsd.edu		
Special Education Director: Doug Siembieda	Phone:	7149037000
Email: dsiembieda@hbuhsd.edu		
School Site: Marina High School	CDS Code	3034410
School Ownership Code: 66: Public High School		

Related Services Currently Provided by the School Site:

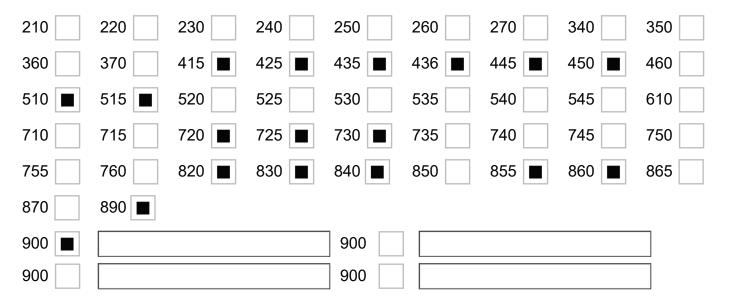


Attachment VII—Specialized Academic Instruction and Related Services by School Site Participating Local Educational Agency and School Site Information

LEA: HBUHSD							
Superintendent: Clint Harwick, Ed.D.	Phone: 7149037000						
Email: charwick@hbuhsd.edu							
Special Education Director: Doug Siembieda	Phone: 7149037000						
Email: dsiembieda@hbuhsd.edu							
School Site: Westminster High School	CDS Code : 3038455						
School Ownership Code: 66: Public High School							

Specialized Academic Instruction—Code 330 is provided: ● Yes ○ No

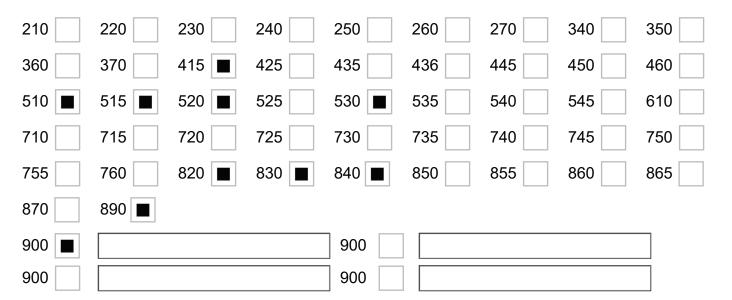
Related Services Currently Provided by the School Site:



Attachment VII—Specialized Academic Instruction and Related Services by School Site Participating Local Educational Agency and School Site Information

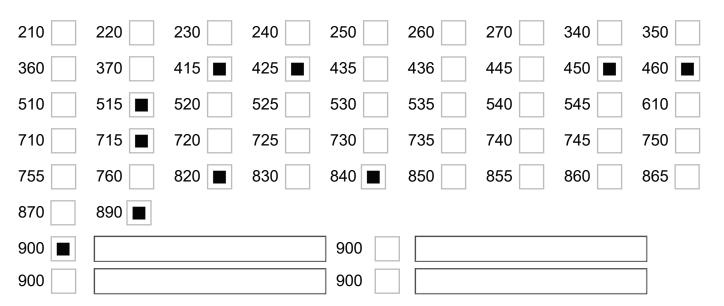
LEA: HBUHSD		
Superintendent: Clint Harwick, Ed.D.	Phone:	7149037000
Email: charwick@hbuhsd.edu		
Special Education Director: Doug Siembieda	Phone:	7149037000
Email: dsiembieda@hbuhsd.edu		
School Site: Valley Vista High School	CDS Code	: 3038551
School Ownership Code: 66: Public High School		

Related Services Currently Provided by the School Site:



Attachment VII—Specialized Academic Instruction and Related Services by School Site Participating Local Educational Agency and School Site Information

LEA:	HBUHSD					
Superin	tendent: Clint Harw	ick, Ed.D.	Phone:	7149037000		
Email:	charwick@hbuhsd.ed	u				
Special	Education Director:	Doug Siembieda	Phone:	7149037000		
Email:	dsiembieda@hbuhsd	edu				
School Site: Adult Transition CDS Code: 3066548 School Ownership Code: 66: Public High School						
Specialized Academic Instruction—Code 330 is provided: ● Yes ○ No Related Services Currently Provided by the School Site:						
Related 5	ervices Currently Pro	wided by the School Site:				
If code 90	0 is used, the specific s	service must be identified, ai	nd as will all ser	ices provided, must		



Attachment VII—Specialized Academic Instruction and Related Services by School Site Participating Local Educational Agency and School Site Information

LEA: [HBUHSD							
Superii	ntendent:	Clint Harv	vick, Ed.D.			Phone:	7149037	000
Email:	charwick	@hbuhsd.e	du					
Specia	l Educatio	n Director:	Doug Si	embieda		Phone:	7149037	000
Email:	dsiembie	da@hbuhs	d.edu					
School	Site: Ora	ange County	/ Special E	ducation		CDS Code	6069553	3
School	Ownersh	ip Code: 6	6: Public H	igh School				
Related S	Services C	•	rovided by	the Schoo	ol Site:	Yes as will all ser fications in a	•	•
210	220	230	240	250	260	270	340	350
360	370	415	425	435	436	445	450	460
510	515	520	525	530	535	540	545	610
710	715	720	725	730	735	740	745	750
755	760	820	830	840	850	855	860	865
870	890							
900				900				
900				900				

Attachment VII—Specialized Academic Instruction and Related Services by School Site Participating Local Educational Agency and School Site Information

LEA:	HBUHSD							
Superi	intendent: [Clint Harv	vick, Ed.D.			Phone:	7149037	000
Email:	charwick@)hbuhsd.e	du					
Specia	al Education	Director:	Doug Si	embieda		Phone:	7149037	000
Email:	dsiembied	a@hbuhs	d.edu					
Schoo	I Site: Hom	e Teachin	g			CDS Code	»:	
Schoo	l Ownership	Code: 6	6: Public H	igh School				
Related If code 9	zed Academ Services Cu 00 is used, th uirements fo	rrently Pr	ovided by	the Schoo ust be ident	ol Site:	as will all ser	•	•
210	220	230	240	250	260	270	340	350
360	370	415	425	435	436	445	450	460
510	515	520	525	530	535	540	545	610
710	715	720	725	730	735	740	745	750
755	760	820	830	840	850	855	860	865
870	890							
900				900				
900				900				

Version 2.0

Attachment VII—Specialized Academic Instruction and Related Services by School Site Participating Local Educational Agency and School Site Information

LEA: WSD									
Superintendent: Cyndi Paik, Ed.D.						Phone:	7148947311		
Email: cpaik@wsdk8.us									
Special Education Director: Darek Jaronczyk						Phone:	7148947311		
Email: djaronczyk@wsdk8.us									
School Site: Anderson Elementary CDS Code: 6030795									
School Ownership Code: 60: Public Elementary									
Specialized Academic Instruction—Code 330 is provided: Yes No									
Related Services Currently Provided by the School Site:									
If code 900 is used, the specific service must be identified, and as will all services provided, must meet requirements for licensing, certification, and provider qualifications in accordance with law.									
210	220	230	240	250	260	270	340	350	
360	370	415	425	435	436	445	450	460	
510	515	520	525	530	535	540	545	610	
710	715	720	725	730	735	740	745	750	
755	760	820	830	840	850	855	860	865	
870	890								

900

900

900

900

Attachment VII—Specialized Academic Instruction and Related Services by School Site Participating Local Educational Agency and School Site Information

						_
LEA: WSD						
Superintendent: Cyndi Paik, Ed.D.		Ph	one:	7148947	311	
Email: cpaik@wsdk8.us						
Special Education Director: Darek Ja	aronczyk	Ph	one:	7148947	311	
Email: djaronczyk@wsdk8.us						
School Site: Clegg Elementary		CDS	Code	603071	2	_
School Ownership Code: 60: Public E	lementary					
Specialized Academic Instruction—Cod	le 330 is pro	vided: Yes		No		_
Related Services Currently Provided by	the School	Site:				
If code 900 is used, the specific service mumeet requirements for licensing, certification				•		
210 220 230 240	250	260 270		340	350	
360 370 415 425	435	436 445		450	460	
510 515 520 525	530	535 540		545	610	
710 715 720 725	730	735 740		745	750	
755 760 820 830	840	850 855		860	865	
870 890						
900	900					
900	900					

Attachment VII—Specialized Academic Instruction and Related Services by School Site Participating Local Educational Agency and School Site Information

LEA: [WSD							
Superii	ntendent:	Cyndi Pail	k, Ed.D.			Phone:	7148947	311
Email:	cpaik@ws	dk8.us						
Specia	l Education	Director:	Darek Ja	aronczyk		Phone:	7148947	311
Email:	djaronczy	k@wsdk8.u	ıs					
School	Site: Schr	oeder Elen	nentary			CDS Code	e: 6030723	30
School	Ownership	Code: 60): Public El	ementary				
Specializ	ed Acaden	nic Instruc	tion—Cod	e 330 is pr	ovided: (• Yes \bigcirc	No	
Related S	Services Cu	urrently Pr	ovided by	the Schoo	ol Site:			
		•				as will all ser fications in a	•	
210	220	230	240	250	260	270	340	350
360	370	415	425	435	436	445	450	460
510	515	520	525	530	535	540	545	610
710	715	720	725	730	735	740	745	750
755	760	820	830	840	850	855	860	865
870	890							
900				900				
900				900				

Attachment VII—Specialized Academic Instruction and Related Services by School Site Participating Local Educational Agency and School Site Information

LEA: [WSD							
Superi	ntendent:	Cyndi Pa	ik, Ed.D.			Phone:	7148947	'311
Email:	cpaik@v	vsdk8.us						
Specia	l Educatio	n Director	: Darek J	laronczyk		Phone:	7148947	7311
Email:	djaroncz	yk@wsdk8	us					
School	Site: De	mille Eleme	ntary			CDS Code	603073	8
School	l Ownersh	ip Code: 6	0: Public E	lementary				
Related S	Services C	•	rovided by	y the Scho	ol Site:	Yes as will all ser ifications in a	•	
210	220	230	240	250	260	270	340	350
360	370	415	425	435	436	445	450	460
510	515	520	525	530	535	540	545	610
710	715	720	725	730	735	740	745	750
755	760	820	830	840	850	855	860	865
870	890							
900				900				
900				900				

Attachment VII—Specialized Academic Instruction and Related Services by School Site Participating Local Educational Agency and School Site Information

LEA:	WSD							
Super	intendent:	Cyndi Pa	nik, Ed.D.			Phone:	714894	7311
Email	cpaik@v	wsdk8.us						
Specia	al Educatio	on Director	: Darek	Jaronczyk		Phone:	714894	7311
Email	: djaroncz	zyk@wsdk8	.us					
Schoo	ol Site: Fir	nley Elemen	tary			CDS Code	e: 60307	53
Schoo	ol Ownersh	nip Code: 6	60: Public l	 Elementary				
If code 9	000 is used		c service n	nust be ide	ntified, and	as will all ser lifications in a	•	•
210	220	230	240	250	260	270	340	350
360	370	415	425	435	436	445	450	460
510	515	520	525	530	535	540	545	610
710	715	720	725	730	735	740	745	750
755	760	820	830	840	850	855	860	865
870	890							
900				900				
200				900				

Attachment VII—Specialized Academic Instruction and Related Services by School Site Participating Local Educational Agency and School Site Information

LEA: WSD					
Superintendent: Cyndi Paik, Ed.D.			Phone:	7148947	311
Email: cpaik@wsdk8.us					
Special Education Director: Darek Ja	aronczyk		Phone:	7148947	311
Email: djaronczyk@wsdk8.us					
School Site: Eastwood Elementary			CDS Code	e: 603076	1
School Ownership Code: 60: Public El	ementary				
Specialized Academic Instruction—Cod	e 330 is pr	ovided: (Yes (No	
Related Services Currently Provided by	the Schoo	l Site:			
If code 900 is used, the specific service mumeet requirements for licensing, certification				•	
210 220 230 240	250	260	270	340	350
360 370 415 425	435	436	445	450	460
510 515 520 525	530	535	540	545	610
710 715 720 725	730	735	740	745	750
755 760 820 830	840	850	855	860	865
870 890					
900	900				
900	900				

Attachment VII—Specialized Academic Instruction and Related Services by School Site Participating Local Educational Agency and School Site Information

LEA: WSD		
Superintendent: Cyndi Paik, Ed.D.	Phone:	7148947311
Email: cpaik@wsdk8.us		
Special Education Director: Darek Jaronczyk	Phone:	7148947311
Email: djaronczyk@wsdk8.us		
School Site: Fryberger Elementary	CDS Code	: 6030787
School Ownership Code: 60: Public Elementary		
Specialized Academic Instruction—Code 330 is provided:	• Yes O	No
Related Services Currently Provided by the School Site:		
If code 900 is used, the specific service must be identified, and meet requirements for licensing, certification, and provider qua		•
210 220 230 240 250 260	270	340 🔳 350
360 370 415 ■ 425 ■ 435 ■ 436 ■	445	450 ■ 460 ■

210	220	230	240	250	260	270	340	350
360	370	415	425	435	436	445	450 ■	460
510	515	520	525	530	535	540	545	610
710	715	720	725	730	735	740	745	750
755	760	820	830	840	850	855	860	865
870	890							
900				900				
900				900				

Attachment VII—Specialized Academic Instruction and Related Services by School Site Participating Local Educational Agency and School Site Information

LEA: [WSD							
Superi	ntendent:	Cyndi Pa	aik, Ed.D.			Phone:	7148947	7311
Email:	cpaik@v	vsdk8.us						
Specia	l Educatio	on Director	: Darek	Jaronczyk		Phone:	7489473	311
Email:	djaroncz	zyk@wsdk8	.us					
School	Site: Me	airs Eleme	ntary			CDS Code	603081	1
School	l Ownersh	nip Code: [60: Public E	Elementary				
Related S	Services (00 is used,	•	Provided b	y the Scho	ol Site:	Yesas will all ser lifications in a	•	
210	220	230	240	250	260	270	340	350
360	370	415	425	435	436	445	450	460
510	515	520	525	530	535	540	545	610
710	715	720	725	730	735	740	745	750
755	760	820	830	840	850	855	860	865
870	890							
900				900				
900				900				

Attachment VII—Specialized Academic Instruction and Related Services by School Site Participating Local Educational Agency and School Site Information

LEA:	WSD							
Super	rintendent:	Cyndi Pa	ik, Ed.D.			Phone:	714894	7311
Email	: cpaik@v	wsdk8.us						
Speci	al Educatio	on Director	: Darek J	laronczyk		Phone:	714894	7311
Email	: djaroncz	zyk@wsdk8	.us					
Schoo	ol Site: We	ebber Eleme	entary			CDS Code	603083	37
Schoo	ol Ownersh	nip Code: 6	60: Public E	Elementary				
Related	Services (•	rovided by	y the Scho	ool Site:	Yesas will all ser ifications in a	•	•
210	220	230	240	250	260	270	340	350
360	370	415	425	435	436	445	450	460
510	515	520	525	530	535	540	545	610
710	715	720	725	730	735	740	745	750
755	760	820	830	840	850	855	860	865
870	890							
900				900				
900				900				

Attachment VII—Specialized Academic Instruction and Related Services by School Site Participating Local Educational Agency and School Site Information

LEA: WSD											
Superintendent: Cyndi Paik, Ed.D.			Phone:	7148947	311						
Email: cpaik@wsdk8.us											
Special Education Director: Darek Ja	aronczyk		Phone:	7148947	311						
Email: djaronczyk@wsdk8.us											
School Site: Midway City Elementary			CDS Code	603084	5						
School Ownership Code: 60: Public E	lementary										
Specialized Academic Instruction—Code 330 is provided: Yes No Related Services Currently Provided by the School Site:											
If code 900 is used, the specific service meet requirements for licensing, certification				•							
210 220 230 240	250	260	270	340	350						
360 370 415 425	435	436	445	450	460						
510 515 520 525	530	535	540	545	610						
710 715 720 725	730	735	740	745	750						
755 760 820 830	840	850	855	860	865						
870 890											
900	900										
900	900				_						

Attachment VII—Specialized Academic Instruction and Related Services by School Site Participating Local Educational Agency and School Site Information

LEA:	WSD											
Superir	ntendent:	Cyndi Pail	k, Ed.D.			Phone:	7148947	'311				
Email:	cpaik@ws	dk8.us										
Special	Education	Director:	Darek Ja	aronczyk		Phone:	7148947	311				
Email:	djaronczy	k@wsdk8.u	ıs									
School Site: Willmore Elementary CDS Code: 6030852												
School	Ownership	Code: 60): Public E	lementary								
Related S	Specialized Academic Instruction—Code 330 is provided: Yes No Related Services Currently Provided by the School Site: If code 900 is used, the specific service must be identified, and as will all services provided, must meet requirements for licensing, certification, and provider qualifications in accordance with law.											
210	220	230	240	250	260	270	340	350				
360	370	415	425	435	436	445	450	460				
510	515	520	525	530	535	540	545	610				
710	715	720	725	730	735	740	745	750				
755	760	820	830	840	850	855	860	865				
870	890											
900				900								
000				000								

Attachment VII—Specialized Academic Instruction and Related Services by School Site Participating Local Educational Agency and School Site Information

LEA: [V	WSD										
Superin	tendent: Cyndi F	Paik, Ed.D.			Phone:	7148947	311				
Email: [cpaik@wsdk8.us										
Special	Education Directo	or: Darek Ja	ronczyk		Phone:	7148947	311				
Email: [djaronczyk@wsdk	(8.us									
School Site: Schmitt Elementary CDS Code: 6030860											
School Ownership Code: 60: Public Elementary											
Specialize	ed Academic Instr	uction—Code	e 330 is pr	ovided: (Yes (No					
Related So	ervices Currently	Provided by	the Schoo	l Site:							
) is used, the speci rements for licensi					•					
210	220 230	240	250	260	270	340	350				
360	370 415	425	435	436	445	450	460				
510	515 🔳 520 🔳	525	530	535	540	545	610				
710	715 720	725	730	735	740	745	750				
755	760 820	830	840	850	855	860	865				
870	890										
900			900								
900			900								

Version 2.0 Attachment VII-62 of

Attachment VII—Specialized Academic Instruction and Related Services by School Site Participating Local Educational Agency and School Site Information

LEA:	LEA: WSD										
Superir	ntendent:	Cyndi Pail	κ, Ed.D.			Phone:	7148947	311			
Email:	cpaik@w	sdk8.us									
Special	l Educatio	n Director:	Darek Ja	aronczyk		Phone:	7148947	311			
Email:	djaronczy	rk@wsdk8.ι	IS								
School Site: Johnson Middle CDS Code: 6030878											
School	School Ownership Code: 62: Public Intermediate/Middle										
Specializ	ed Acader	nic Instruc	tion—Cod	e 330 is pr	ovided: •	Yes O	No				
Related S	Services C	urrently Pr	ovided by	the Schoo	l Site:						
	•	•			•	s will all ser cations in a	•	•			
210	220	230	240	250	260	270	340	350			
360	370	415	425	435	436	445	450	460			
510	515	520	525	530	535	540	545	610			
710	715	720	725	730	735	740	745	750			
755	760	820	830	840	850	855	860	865			
870	890										
900				900							

900

Version 2.0

900

Attachment VII—Specialized Academic Instruction and Related Services by School Site Participating Local Educational Agency and School Site Information

LEA:	WSD							
Superir	ntendent:	Cyndi Pa	ik, Ed.D.			Phone:	7148947	'311
Email:	cpaik@ws	sdk8.us						
Special	I Education	Director:	Darek J	aronczyk		Phone:	7148947	'311
Email:	djaronczy	k@wsdk8.	us					
School	Site: Seq	uoia Eleme	entary			CDS Code	e: 603088	6
School	Ownership	p Code: 6	0: Public E	lementary				
Related S		urrently Po	rovided by service m	the Schoolust be iden	ol Site: tified, and	Yes as will all ser ifications in a	•	
210	220	230	240	250	260	270	340	350
360	370	415	425	435	436	445	450	460
510	515	520	525	530	535	540	545	610
710	715	720	725	730	735	740	745	750
755	760	820	830	840	850	855	860	865
870	890							
900				900				
900				900				

Attachment VII—Specialized Academic Instruction and Related Services by School Site Participating Local Educational Agency and School Site Information

LEA:	WSD							
Super	intendent:	Cyndi Pa	ik, Ed.D.			Phone:	714894	17311
Email:	cpaik@v	vsdk8.us						
Specia	al Educatio	n Director	: Darek J	aronczyk		Phone:	714894	17311
Email:	: djaroncz	yk@wsdk8.	us					
Schoo	ol Site: Wa	arner Middle	:			CDS Code	60309	28
Schoo	ol Ownersh	ip Code: 6	2: Public Ir	ntermediate	e/Middle			
Related If code 9	Services (•	rovided by	the Scho	ol Site:	as will all ser ifications in a	•	•
210	220	230	240	250	260	270	340	350
360	370	415	425	435	436	445	450	460
510	515	520	525	530	535	540	545	610
710	715	720	725	730	735	740	745	750
755	760	820	830	840	850	855	860	865
870	890							
900				900				
900				900				

Version 2.0 Attachment VII-65 of

Attachment VII—Specialized Academic Instruction and Related Services by School Site Participating Local Educational Agency and School Site Information

LEA:	WSD										
Superir	ntendent: Cyr	ıdi Paik, Ed.D.			Phone:	7148947	311				
Email:	cpaik@wsdk8.	usu									
Special	Education Dire	ector: Darek Ja	aronczyk		Phone:	7148947	311				
Email:	djaronczyk@w	rsdk8.us									
School	Site: Home Te	eaching			CDS Code):					
School	School Ownership Code:										
Specializ	ed Academic Ir	nstruction—Cod	e 330 is pr	ovided: (Yes (No					
Related S	Services Currer	ntly Provided by	the Schoo	l Site:							
	•	pecific service mu ensing, certification				•					
210	220 230	240	250	260	270	340	350				
360	370 415	425	435	436	445	450	460				
510	515 520	525	530	535	540	545	610				
710	715 720	725	730	735	740	745	750				
755	760 820	830	840	850	855	860	865				
870	890										
900			900								
900			900								

Attachment VII—Specialized Academic Instruction and Related Services by School Site Participating Local Educational Agency and School Site Information

LEA:	WSD					
Superin	ntendent: Cyndi Paik	, Ed.D.		Phone:	71489473	11
Email:	cpaik@wsdk8.us					
Special	Education Director:	Darek Jaroncz	zyk	Phone:	71489473	11
Email:	djaronczyk@wsdk8.us	5				
School	Site: Early Start			CDS Code		
3011001	Carry Start			CD3 Code	•	
School	Ownership Code:					
Specializ	ed Academic Instructi	on—Code 330	is provided: (• Yes 🔘	No	
Related S	Services Currently Pro	vided by the S	chool Site:			
	00 is used, the specific suirements for licensing,				•	
210	220 230	240 🔳 250	2 60	270	340	350
360	370 415	425 435	436	445	450	460
510	515 520	525 530	535	540	545	610
710	715 720	725 730	735	740	745	750
755	760 820	830 840	850	855	860	865
870	890					
900		900				
900		900]

Version 2.0 Attachment VII-67 of

Attachment VII—Specialized Academic Instruction and Related Services by School Site Participating Local Educational Agency and School Site Information

LEA:	LEA: WSD										
Superir	ntendent:	Cyndi Pai	k, Ed.D.			Phone:	7148947	311			
Email:	cpaik@ws	sdk8.us									
Special	Education	n Director:	Darek Ja	aronczyk		Phone:	7148947	311			
Email:	djaronczy	rk@wsdk8.u	ıs			_					
School Site: John F. Land CDS Code: 0119172											
School	Ownershi	p Code:									
Specializ	ed Acaden	nic Instruc	tion—Cod	le 330 is pr	ovided: (• Yes O	No				
Related S	Services C	urrently Pr	ovided by	the School	ol Site:						
		-				as will all ser fications in a	•				
210	220	230	240	250	260	270	340	350			
360	370	415	425	435	436	445	450	460			
510	515	520	525	530	535	540	545	610			
710	715	720	725	730	735	740	745	750			
755	760	820	830	840	850	855	860	865			
870	890										
900				900							
900				900							

Attachment VII—Specialized Academic Instruction and Related Services by School Site Participating Local Educational Agency and School Site Information

_											
LEA:	LEA: FVSD										
Superin	ntendent:	Mark Johr	nson, Ed.D			Phone:	7148433	200			
Email:	johnsonm	n@fvsd.us									
Special	Education	n Director:	Kate Sm	ith		Phone:	7148433	200			
Email:	smithk@f	vsd.us									
School	Site: Del	Sol				CDS Code	9: 012029	5			
School	School Ownership Code:										
Specializ	ed Acader	nic Instruc	tion—Cod	e 330 is pr	ovided: •	Yes (No				
Related S	ervices C	urrently Pr	ovided by	the Schoo	l Site:						
	•	•			•	s will all ser cations in a	•	•			
210	220	230	240	250	260	270	340	350			
360	370	415	425	435	436	445	450	460			
510	515	520	525	530	535	540	545	610			
710	715	720	725	730	735	740	745	750			
755	760	820	830	840	850	855	860	865			
870	890										
900				900							
900				900							

Attachment VII—Specialized Academic Instruction and Related Services by School Site Participating Local Educational Agency and School Site Information

LEA:	LEA: FVSD											
Superin	ntendent:	Mark Johi	nson, Ed.D	٠.		Phone:	7148433	200				
Email:	johnsonm	@fvsd.us										
Special	l Education		Kate Sm	nith		Phone:	7148433	200				
Email:	smithk@f	vsd.us										
School	School Site: Logan River Academy CDS Code: 6131163											
School	Ownership	o Code:										
Related S	ed Acaden	urrently Pr	ovided by	the Schoo	ol Site:		No	dod must				
		•				as will all ser fications in a	•					
210	220	230	240	250	260	270	340	350				
360	370	415	425	435	436	445	450	460				
510	515	520	525	530	535	540	545	610				
710	715	720	725	730	735	740	745	750				
755	760	820	830	840	850	855	860	865				
870	890											
900				900								
900				900								

Attachment VII—Specialized Academic Instruction and Related Services by School Site Participating Local Educational Agency and School Site Information

LEA: [FVSD							
Superii	ntendent: Mark Joh	nson, Ed.D	٠.		Phone:	7148433	3200	
Email:	johnsonm@fvsd.us							
Specia	l Education Director:	Kate Sm	nith		Phone:	7148433	3200	
Email:	Superintendent: Mark Johnson, Ed.D. Phone: 7148433200 Email: johnsonm@fvsd.us Special Education Director: Kate Smith Phone: 7148433200 Email: smithk@fvsd.us School Site: Olive Crest Academy CDS Code: 7102924 School Ownership Code: Decialized Academic Instruction—Code 330 is provided: • Yes No Plated Services Currently Provided by the School Site: Code 900 is used, the specific service must be identified, and as will all services provided, must be requirements for licensing, certification, and provider qualifications in accordance with law.							
School	Site: Olive Crest Aca	ademv			CDS Code	9: 710292	4	
		,						
3011001	Ownership Code: _							
Specializ	zed Academic Instruc	tion—Cod	le 330 is pı	rovided: (• Yes C	No		
Related S	Services Currently Pr	ovided by	the Schoo	ol Site:				
	•					•		
210	220 230	240	250	260	270	340	350	
360	370 415	425	435	436	445	450	460	
510	515 🔳 520	525	530	535	540	545	610	
710	715 720	725	730	735	740	745	750	
755	760 820	830	840	850	855	860	865	
870	890							
900			900					
900			900					

Attachment VII—Specialized Academic Instruction and Related Services by School Site Participating Local Educational Agency and School Site Information

LEA:	FVSD								
Superin	itendent:	Mark John	son, Ed.D.			Phone:	7148433	200	
Email:	johnsonm@	fvsd.us							
Special	Education	Director:	Kate Sm	ith		Phone:	7148433	200	
Email:	smithk@fv	sd.us							
School	Site: St. Si	mon & .lud	e			CDS Code	696524	8	
	<u> </u>								
School	Ownership	Code:							
Specializa	ed Academi	ic Instruct	ion—Code	e 330 is pr	ovided: (Yes •	No		
Related S	Services Cu	rrently Pro	vided by	the Schoo	l Site:				
	0 is used, th irements for	•					•		
210	220	230	240	250	260	270	340	350	
360	370	415	425	435	436	445	450	460	
510	515	520	525	530	535	540	545	610	
710	715	720	725	730	735	740	745	750	
755	760	820	830	840	850	855	860	865	
870	890								
900				900					
900				900					

Version 2.0 Attachment VII-72 of

Attachment VII—Specialized Academic Instruction and Related Services by School Site Participating Local Educational Agency and School Site Information

LEA:	HBCSD									
Superir	ntendent:	Gregg Ha	ulk			Phone:	7149648	888		
Email:	ghaulk@)hbcsd.us								
Special	Education	on Director:	Stacy V	Vheat		Phone:	7149648	888		
Email:	swheat@	hbcsd.us								
School	Site: Gra	ace Lutherar	n Elementa	ary		CDS Code	e: 692107	6		
School	School Ownership Code: 74: Private Elementary									
Related S	Specialized Academic Instruction—Code 330 is provided: Yes No Related Services Currently Provided by the School Site: f code 900 is used, the specific service must be identified, and as will all services provided, must									
meet requ	uirements '	for licensing	, certificati	on, and pro	vider qual	ifications in a	ccordance	with law.		
210	220	230	240	250	260	270	340	350		
360	370	415	425	435	436	445	450	460		
510	515	520	525	530	535	540	545	610		
710	715	720	725	730	735	740	745	750		
755	760	820	830	840	850	855	860	865		
870	890									
900				900						
900				900						

Attachment VII—Specialized Academic Instruction and Related Services by School Site Participating Local Educational Agency and School Site Information

LEA:	HBCSD							
Super	intendent:	: Gregg Ha	aulk			Phone:	964888	8
Email	: ghaulk@	hbcsd.us						
Specia	al Education	on Director:	Stacy \	Wheat		Phone:	714964	8888
Email	: swheat(@hbcsd.us						
Schoo	ol Site: Hu	untington Ch	ristian			CDS Code	e: 69155	32
Schoo	ol Ownersl	hip Code: 7	4: Private	Elementary	/			
Related If code 9	Services	•	rovided b	y the Scho nust be ider	ol Site:	as will all ser		•
210	220	230	240	250	260	270	340	350
360	370	415	425	435	436	445	450	460
510	515	520	525	530	535	540	545	610
710	715	720	725	730	735	740	745	750
755	760	820	830	840	850	855	860	865
870	890							
900				900				
900				900				

Version 2.0 Attachment VII-74 of

Attachment VII—Specialized Academic Instruction and Related Services by School Site Participating Local Educational Agency and School Site Information

_											
LEA:	LEA: HBCSD										
Superin	itendent:	Gregg Ha	ulk			Phone:	7149648	888			
Email:	Email: ghaulk@hbcsd.us										
Special	Education	n Director:	Stacy W	heat		Phone:	7149648	888			
Email:	Email: swheat@hbcsd.us										
School	Site: Mar	dan				CDS Code	e: 693727	8			
School	School Ownership Code:										
Specialize	ed Acaden	nic Instruc	tion—Cod	e 330 is pr	ovided: •	Yes (No				
Related S	Services C	urrently Pr	ovided by	the Schoo	l Site:						
	•	•			•	s will all ser cations in a	•	•			
210	220	230	240	250	260	270	340	350			
360	370	415	425	435	436	445	450	460			
510	515	520	525	530	535	540	545	610			
710	715	720	725	730	735	740	745	750			
755	760	820	830	840	850	855	860	865			
870	890										
900				900							
900				900							

Attachment VII—Specialized Academic Instruction and Related Services by School Site Participating Local Educational Agency and School Site Information

LEA:	HBCSD						
Superir	ntendent: Gregg Haulk			Phone:	7149648	3888	
Email:	ghaulk@hbcsd.us						
Special	Education Director: Stacy W	/heat		Phone:	7149648	8888	
Email:	swheat@hbcsd.us						_
School	Site: Olive Crest Academy			CDS Code	e: 710292	4]
School	Ownership Code:						
•	ed Academic Instruction—Cod	•		Yes C	No No		
If code 90	00 is used, the specific service multiple in the specific service multiple in the specific service in	ust be ident	tified, and a		•		
210	220 230 240	250	260	270	340	350	
360	370 415 425	435	436	445	450	460	
510	515 🔳 520 🔳 525 🔳	530	535	540	545	610	
710	715 720 725	730	735	740	745	750	
755	760 820 830	840	850	855	860	865	
870	890						
900		900					
900		900					

Attachment VII—Specialized Academic Instruction and Related Services by School Site Participating Local Educational Agency and School Site Information

LEA: [HBCSD										
Superii	ntendent:	Gregg Ha	ulk			Phone:	7149648	8888			
Email:	ghaulk@h	bcsd.us									
Specia	l Education	Director:	Stacy W	heat		Phone:	7149648	8888			
Email:	swheat@h	nbcsd.us									
School	Site: St. B	onaventure)			CDS Code	e: 696517	2			
School	School Ownership Code:										
Related S		rrently Prone specific	ovided by service mu	the Schoolst be ident	ol Site: ified, and a	Yes Cas will all ser	•				
210	220	230	240	250	260	270	340	350			
360	370	415	425	435	436	445	450	460			
510	515	520	525	530	535	540	545	610			
710	715	720	725	730	735	740	745	750			
755	760	820	830	840	850	855	860	865			
870	890										
900				900							
900				900							

Attachment VII—Specialized Academic Instruction and Related Services by School Site Participating Local Educational Agency and School Site Information

LEA:	LEA: HBCSD										
Superir	ntendent: Greg	g Haulk			Phone:	7149648	888				
Email:	ghaulk@hbcsd.	us									
Special	Education Dire		/heat		Phone:	7149648	888				
Email:	swheat@hbcsd										
School	School Site: St. Simon & Jude CDS Code: 6965248										
School	School Ownership Code:										
Related S	ed Academic Ins Services Current 00 is used, the spenierements for licer	ly Provided by	the Schooust be iden	ol Site: tified, and	as will all ser	•					
210	220 230	240	250	260	270	340	350				
360	370 415	425	435	436	445	450	460				
510	515 520	525	530	535	540	545	610				
710	715 720	725	730	735	740	745	750				
755	760 820	830	840	850	855	860	865				
870	890										
900			900								
900			900				Ī				

Attachment VII—Specialized Academic Instruction and Related Services by School Site Participating Local Educational Agency and School Site Information

LEA: [LEA: HBUHSD										
Superir	ntendent:	Clint Harv	vick, Ed.D.			Phone:	7149037	000			
Email:	charwick(@hbuhsd.e	du								
Special	 Educatio	n Director:	Doug Si	embieda		Phone:	7149037	000			
Email:	dsiembie	da@hbuhso	d.edu			_					
	[-										
School	School Site: Beacon Day School CDS Code: 6130520										
School	Ownershi	p Code:									
Related \$	Services C	•	ovided by	the Schoolust be ident	ol Site:	Yes Cas will all ser	•				
210	220	230	240	250	260	270	340	350			
360	370	415	425	435	436	445	450 ■	460			
510	515	520	525	530	535	540	545	610			
710	715	720	725	730	735	740	745	750			
755	760	820	830	840	850	855	860	865			
870	890										
900				900							
900				900							

Attachment VII—Specialized Academic Instruction and Related Services by School Site Participating Local Educational Agency and School Site Information

LEA:	HBUHSD										
Superi	ntendent:	Clint Harv	vick, Ed.D.			Phone:	7149037	7000			
Email:	charwick	@hbuhsd.e	du								
Specia	I Educatio	n Director:	Doug S	iembieda		Phone:	7149037	7000			
Email:	dsiembie	da@hbuhso	d.edu								
	School Site: Brethren Christian Junior/Senior High CDS Code: 6934335 School Ownership Code:										
		P 3333									
Specializ	zed Acadeı	mic Instruc	tion—Cod	le 330 is p	rovided:	Yes	No				
Related	Services C	urrently Pr	ovided by	the School	ol Site:						
	•				•	as will all ser ifications in a		•			
210	220	230	240	250	260	270	340	350			
360	370	415	425	435	436	445	450	460			
510	515	520	525	530	535	540	545	610			
710	715	720	725	730	735	740	745	750			
755	760	820	830	840	850	855	860	865			
870	890										
900				900							
900				900							

Version 2.0 Attachment VII-80 of

Attachment VII—Specialized Academic Instruction and Related Services by School Site Participating Local Educational Agency and School Site Information

_											
LEA:	LEA: HBUHSD										
Superin	itendent:	Clint Harw	rick, Ed.D.			Phone:	7149037	000			
Email:	charwick(@hbuhsd.ed	du								
Special	Education	n Director:	Doug Sie	embieda		Phone:	7149037	000			
Email:	Email: dsiembieda@hbuhsd.edu										
School	Site: Calv	vary Chapel	/ Maranatl	na Christiar	1	CDS Code	e: 699179	8			
School	Ownershi	p Code:									
Related S	Services C oo	•	ovided by service mu	the Schoo	I Site:	Yes C s will all ser cations in a		•			
210	220	230	240	250	260	270	340	350			
360	370	415	425	435	436	445	450	460			
510	515	520	525	530	535	540	545	610			
710	715	720	725	730	735	740	745	750			
755	760	820	830	840	850	855	860	865			
870	890										
900				900							
900				900							

Attachment VII—Specialized Academic Instruction and Related Services by School Site Participating Local Educational Agency and School Site Information

LEA:	HBUHSD						
Superir	ntendent: Clint Harwi	ick, Ed.D.			Phone:	7149037	000
Email:	charwick@hbuhsd.ed	u					
Special	Education Director:	Doug Sie	embieda		Phone:	7149037	000
Email:	dsiembieda@hbuhsd.	.edu					
School	Site: Cinnamon Hills				CDS Code	e: 613099	1
School	Ownership Code:						
Specializ	ed Academic Instruct	ion—Code	e 330 is pr	ovided: •	Yes (No	
Related S	Services Currently Pro	ovided by	the Schoo	l Site:			
If code 90	0 is used, the specific surrements for licensing,	service mu	ıst be identi	fied, and a		•	•
210	220 230	240	250	260	270	340	350
360	370 415	425	435	436	445	450	460
510	515 520	525	530	535	540	545	610
710	715 720	725	730	735	740	745	750
755	760 820	830	840	850	855	860	865
870	890						
900			900				
900			900				

Version 2.0 Attachment VII-82 of

Attachment VII—Specialized Academic Instruction and Related Services by School Site Participating Local Educational Agency and School Site Information

LEA: [HBUHSD								
Superii	ntendent:	Clint Harw	ick, Ed.D.			Phone:	7149037	000	
Email:	charwick@)hbuhsd.ed	lu						
Specia	l Education	Director:	Doug Sie	embieda		Phone:	7149037	000	
Email:	dsiembied	a@hbuhsd	.edu						
School	Site: Del S	Sol				CDS Code	012029	5	
School	Ownership	Code:							
Related S	ed Academ Services Cu 00 is used, the	rrently Pro	ovided by service mu	the Schoo	I Site:	s will all ser	•		t
210	220	230	240	250	260	270	340	350	
360	370	415	425	435	436	445	450	460	
510	515	520	525	530	535	540	545	610	
710	715	720	725	730	735	740	745	750	
755	760	820	830	840	850	855	860	865	
870	890								
900				900					
900				900					

Attachment VII—Specialized Academic Instruction and Related Services by School Site Participating Local Educational Agency and School Site Information

LEA:	HBUHSD										
Superir	tendent: Clint Harwick, Ed.D.			Phone:	7149037	000					
Email:	charwick@hbuhsd.edu										
Special	Education Director: Doug Sid	embieda		Phone:	7149037	000					
Email:	dsiembieda@hbuhsd.edu										
School	Site: Father Flanagan's Boy's T	own		CDS Code	e: 013385	0					
School	School Ownership Code:										
•	ed Academic Instruction—Cod Services Currently Provided by	-		Yes C	No						
	0 is used, the specific service mulirements for licensing, certification		•		•	•					
210	220 230 240	250	260	270	340	350					
360	370 415 425	435	436	445	450	460					
510	515 🔳 520 🔳 525	530	535	540	545	610					
710	715 720 725	730	735	740	745	750					
755	760 820 830	840	850	855	860	865					
870	890										
900		900									
900		900				Ī					

Attachment VII—Specialized Academic Instruction and Related Services by School Site Participating Local Educational Agency and School Site Information

				_
LEA:	HBUHSD			
Superin	ntendent: Clint Harwick, Ed.D).	Phone: 7149037000	
Email:	charwick@hbuhsd.edu			
Special	Education Director: Doug S	Siembieda	Phone : 7149037000	
Email:	dsiembieda@hbuhsd.edu			_
			4 0007047	- - 1
School	Site: Lutheran High School of	Orange Co.	ount CDS Code: 6937247]
School	Ownership Code:			
Specializa	ed Academic Instruction—Co	de 330 is p	provided: Yes No	_
Related S	Services Currently Provided b	y the Schoo	ol Site:	
	•		ntified, and as will all services provided, must ovider qualifications in accordance with law.	
210	220 230 240	250	260 270 340 350	
360	370 415 425	435	436 445 450 460	
510	515 520 525	530	535 540 545 610	
710	715 720 725	730	735 740 745 750	
755	760 820 830	840	850 855 860 865	
870	890			
900		900		
900		900		

Attachment VII—Specialized Academic Instruction and Related Services by School Site Participating Local Educational Agency and School Site Information

LEA:	HBUHSD									
Superi	intendent:	Clint Harv	vick, Ed.D.			Phone:	7149037	7000		
Email:	charwick	@hbuhsd.e	du							
Specia	al Educatio	n Director:	Doug Si	embieda		Phone:	7149037	7000		
Email:	dsiembie	da@hbuhs	d.edu							
Schoo	I Site: Mar	dan				CDS Code	e: 693727	8		
Schoo	School Ownership Code:									
Related If code 9	•	urrently Pi	ovided by	the Schooust be iden	ol Site: tified, and	Yes as will all ser ifications in a	•	•		
210	220	230	240	250	260	270	340	350		
360	370	415	425	435	436	445	450	460		
510	515	520	525	530	535	540	545	610		
710	715	720	725	730	735	740	745	750		
755	760	820	830	840	850	855	860	865		
870	890									
900				900						
900				900						

Version 2.0 Attachment VII-86 of

Attachment VII—Specialized Academic Instruction and Related Services by School Site Participating Local Educational Agency and School Site Information

LEA: HBUHSD							
Superintendent: Clint Harwick, Ed.D.					Phone:	7149037	000
Email: charwick@hbuhsd.edu							
Special	ial Education Director: Doug Siembieda				Phone:	7149037	000
Email: dsiembieda@hbuhsd.edu							
School Site: Mater Dei High School CDS Code: 6937288							
School Ownership Code:							
Specialized Academic Instruction—Code 330 is provided: Yes No Related Services Currently Provided by the School Site: If code 900 is used, the specific service must be identified, and as will all services provided, must							
meet requirements for licensing, certification, and provider qualifications in accordance with law.							
210	220 230	240	250	260	270	340	350
360	370 415	425	435	436	445	450	460
510	515 520	525	530	535	540	545	610
710	715 720	725	730	735	740	745	750
755	760 820	830	840	850	855	860	865
870	890						
900			900				
900			900				

Version 2.0 Attachment VII-87 of

Attachment VII—Specialized Academic Instruction and Related Services by School Site Participating Local Educational Agency and School Site Information

LEA:	LEA: HBUHSD										
Superir	Superintendent: Clint Harwick, Ed.D. Phone: 7149037000										
Email: charwick@hbuhsd.edu											
Special Education Director: Doug Siembieda Phone: 7149037000											
Email: dsiembieda@hbuhsd.edu											
School Site: New Haven Youth & Family Services CDS Code: 7072713											
School	School Ownership Code:										
Specializ	Specialized Academic Instruction—Code 330 is provided: Yes No										
Related S	Services Currently Provided by	the Schoo	ool Site:								
	•		ntified, and as will all services provided, must ovider qualifications in accordance with law.								
210	220 230 240	250	260 270 340 350								
360	370 415 425	435	436 445 450 460								
510	515 520 525	530	535 540 545 610								
710	715 720 725	730	735 740 745 750								
755	760 820 830	840	850 855 860 865								
870	890										
900		900									
900		900									

Version 2.0 Attachment VII-88 of

Attachment VII—Specialized Academic Instruction and Related Services by School Site Participating Local Educational Agency and School Site Information

LEA: [LEA: HBUHSD									
Superii	ntendent:	Clint Harwi	ck, Ed.D.		Phone:	7149037	000			
Email:	charwick@l	nbuhsd.ed								
Specia	l Education [Director:	Doug Sie		Phone:	7149037	000			
Email:	Email: dsiembieda@hbuhsd.edu									
School Site: New Vista School CDS Code: 6904700										
School	School Ownership Code:									
•	Specialized Academic Instruction—Code 330 is provided: Yes No Related Services Currently Provided by the School Site:									
	00 is used, the uirements for	•					•		t	
210	220 2	230	240	250	260	270	340	350		
360	370 4	15	425	435	436	445	450	460		
510	515 🔳 5	520	525	530	535	540	545	610		
710	715 7	20	725	730	735	740	745	750		
755	760 8	320	830	840	850	855	860	865		
870	890									
900				900						
900				900				\neg		

Attachment VII—Specialized Academic Instruction and Related Services by School Site Participating Local Educational Agency and School Site Information

LEA: [LEA: HBUHSD									
Superii	ntendent: Clint Harw	/ick, Ed.D.		Phone:	7149037	000				
Email:	charwick@hbuhsd.ee	du								
Specia	Education Director:	Doug Sie		Phone:	7149037	000				
Email:	Email: dsiembieda@hbuhsd.edu									
School Site: Olive Crest Academy CDS Code: 7102924										
School	School Ownership Code:									
Related S	Specialized Academic Instruction—Code 330 is provided: Yes No Related Services Currently Provided by the School Site: If code 900 is used, the specific service must be identified, and as will all services provided, must meet requirements for licensing, certification, and provider qualifications in accordance with law.									
210	220 230	240	250	260	270	340	350			
360	370 415	425	435	436	445	450	460			
510	515 🔳 520	525	530	535	540	545	610			
710	715 720	725	730	735	740	745	750			
755	760 820	830	840	850	855	860	865			
870	890									
900			900							
900			900							

Version 2.0 Attachment VII-90 of

Attachment VII—Specialized Academic Instruction and Related Services by School Site Participating Local Educational Agency and School Site Information

LEA:	HBUHSD) 								
Super	intendent:	Clint Ha	wick, Ed.D		Phone:	714903	37000			
Email:	charwick	k@hbuhsd.	edu							
Specia	Special Education Director: Doug Siembieda Phone: 7149037000									
Email: dsiembieda@hbuhsd.edu										
Schoo	ol Site: Ro	ssier Jr. &	Sr. High			CDS Code	e: 69264	71		
Schoo	ol Ownersh	nip Code: [
•		emic Instru Currently F		-		Yes	No			
					•	as will all ser lifications in a	•	•		
210	220	230	240	250	260	270	340	350		
360	370	415	425	435	436	445	450	460		
510	515	520	525	530	535	540	545	610		
710	715	720	725	730	735	740	745	750		
755	760	820	830	840	850	855	860	865		
870	890									
900				900						
900				900						

Version 2.0 Attachment VII-91 of

Attachment VII—Specialized Academic Instruction and Related Services by School Site Participating Local Educational Agency and School Site Information

LEA:	HBUHSD									
Superir	Superintendent: clint Harwick, Ed.D. Phone: 7149037000									
Email:	Email: charwick@hbuhsd.edu									
Special Education Director: Doug Siembieda Phone: 7149037000										
Email:	dsiembied	da@hbuhso	d.edu							
School	Site: Sair	nt Anthony I	High Schoo	o		CDS Code	693587	8		
School	Ownershi	p Code:								
Related S	Services C o		ovided by service mu	the Schoo	ol Site: ified, and a	Yes C s will all ser ications in a	•	•		
210	220	230	240	250	260	270	340	350		
360	370	415	425	435	436	445	450	460		
510	515	520	525	530	535	540	545	610		
710	715	720	725	730	735	740	745	750		
755	760	820	830	840	850	855	860	865		
870	890									
900				900						
900				900						

Version 2.0 Attachment VII-92 of

Attachment VII—Specialized Academic Instruction and Related Services by School Site Participating Local Educational Agency and School Site Information

LEA: [LEA: HBUHSD									
Superi	Superintendent: Clint Harwick, Ed.D. Phone: 7149037000									
Email:	Email: charwick@hbuhsd.edu									
Special Education Director: Doug Siembieda Phone: 7149037000										
Email: dsiembieda@hbuhsd.edu										
School Site: Servite High School CDS Code: 6937429										
School	School Ownership Code:									
Related \$	ed Academic Instruction Services Currently Properties Of is used, the specific building and the specific contents for licensing	ovided by	the Schoo	ol Site:	as will all ser	•	•			
210	220 230	240	250	260	270	340	350			
360	370 415	425	435	436	445	450	460			
510	515 🔳 520	525	530	535	540	545	610			
710	715 720	725	730	735	740	745	750			
755	760 820	830	840	850	855	860	865			
870	890									
900			900							
900			900							

Version 2.0 Attachment VII-93 of

Attachment VII—Specialized Academic Instruction and Related Services by School Site Participating Local Educational Agency and School Site Information

LEA:	LEA: HBUHSD									
Superin	ntendent: Clint Harv		Phone:	7149037	000					
Email:	charwick@hbuhsd.e									
Special	Education Director:	Doug Si		Phone:	7149037	000				
Email:	Email: dsiembieda@hbuhsd.edu									
School Site: Speech & Language Dev Center CDS Code: 6937437										
School	School Ownership Code:									
Related S	Specialized Academic Instruction—Code 330 is provided: Yes No Related Services Currently Provided by the School Site: If code 900 is used, the specific service must be identified, and as will all services provided, must meet requirements for licensing, certification, and provider qualifications in accordance with law.									
210	220 230	240	250	260	270	340	350			
360	370 415	425	435	436	445	450	460			
510	515 🔳 520	525	530	535	540	545	610			
710	715 720	725	730	735	740	745	750			
755	760 820	830	840	850	855	860	865			
870	890									
900			900							
900			900							

Attachment VII—Specialized Academic Instruction and Related Services by School Site Participating Local Educational Agency and School Site Information

LEA: [OVSD										
Superii	ntendent: Carole	Hansen, Ed.l		Phone:	7148472	2551					
Email:	chansen@ovsd.c	org									
Specia	l Education Direct	t or : Reagan		Phone:	7148472	2551					
Email:	Email: rheadrick@ovsd.org										
School Site: Bethany Christian Academy CDS Code:											
School	School Ownership Code:										
Related S	Specialized Academic Instruction—Code 330 is provided: Yes No Related Services Currently Provided by the School Site: If code 900 is used, the specific service must be identified, and as will all services provided, must meet requirements for licensing, certification, and provider qualifications in accordance with law.										
210	220 230	240	250	260	270	340	350				
360	370 415	425	435	436	445	450	460				
510	515 520	525	530	535	540	545	610				
710	715 720	725	730	735	740	745	750				
755	760 820	830	840	850	855	860	865				
870	890										
900			900								
900			900								

Attachment VII—Specialized Academic Instruction and Related Services by School Site Participating Local Educational Agency and School Site Information

LEA:	OVSD									
Superi	Superintendent:Carole Hansen, Ed.D.Phone:7148472551									
Email:	Email: chansen@ovsd.org									
Specia	I Educatio	n Director:	Reagan	Headrick		Phone:	7148472	2551		
Email: rheadrick@ovsd.org										
Schoo	l Site: Car	den Conse	rvatory			CDS Code	e: 692199	3		
Schoo	l Ownersh	ip Code:								
Related	Services C	•	ovided by	the Schoolust be ident	ol Site:	Yes as will all ser fications in a		•		
210	220	230	240	250	260	270	340	350		
360	370	415	425	435	436	445	450	460		
510	515	520	525	530	535	540	545	610		
710	715	720	725	730	735	740	745	750		
755	760	820	830	840	850	855	860	865		
870	890									
900				900						
900				900						

Attachment VII—Specialized Academic Instruction and Related Services by School Site Participating Local Educational Agency and School Site Information

_									
LEA:	OVSD								
Superintendent: Carole Hansen, Ed.D. Phone: 7148472551									
Email: chansen@ovsd.org									
Special	Education	n Director:		Phone:	7148472	551			
Email: rheadrick@ovsd.org									
School	Site: Del	Sol				CDS Code	e: 012029	5	
School	Ownershi	p Code:							
Specializ	ed Acader	nic Instruc	tion—Cod	e 330 is pr	ovided:	Yes (No		
Related S	Services C	urrently Pr	ovided by	the Schoo	ol Site:				
	•	•			•	s will all ser cations in a	•	•	
210	220	230	240	250	260	270	340	350	
360	370	415	425	435	436	445	450	460	
510	515	520	525	530	535	540	545	610	
710	715	720	725	730	735	740	745	750	
755	760	820	830	840	850	855	860	865	
870	890								
900				900					
900				900					

SELPA:	West Orange County Consortium for Special E	Fiscal Year:	2020-21
o — - : ,	Troot Grange Gounty Goneonian for Gpodian E	i loodi i odi.	

Attachment VII—Specialized Academic Instruction and Related Services by School Site Participating Local Educational Agency and School Site Information

LEA:	OVSD							
Superir	ntendent:	Carole Ha	ınsen, Ed.D	D.		Phone:	7148472	2551
Email:	chansen(ovsd.org						
Special	Education	n Director:	Reagan	Headrick		Phone:	7148472	2551
Email:	rheadrick	@ovsd.org						
		ntain Valley	Montesso	ri Center		CDS Code	e: 602395	4
School	Ownershi	p code: _						
Related S	Services C 0 is used, t	•	ovided by service mu	the Schoo	I Site:	Yes • s will all ser cations in a	•	•
210	220	230	240	250	260	270	340	350
360	370	415	425	435	436	445	450	460
510	515	520	525	530	535	540	545	610
710	715	720	725	730	735	740	745	750
755	760	820	830	840	850	855	860	865
870	890							
900				900				
900				900				

Version 2.0 Attachment VII-98 of

Attachment VII—Specialized Academic Instruction and Related Services by School Site Participating Local Educational Agency and School Site Information

LEA:	DVSD			
Superint	tendent: Carole Hansen	Ed.D.	Phone:	7148472551
Email:	chansen@ovsd.org			
Special l	Education Director: Rea	agan Headrick	Phone:	7148472551
Email: [rheadrick@ovsd.org			
School S	Site: Grace Lutheran Elen	nentary	CDS Code	: 6921076
School (Ownership Code:			
-	ed Academic Instruction— ervices Currently Provide	•		No
If code 900	is used, the specific service rements for licensing, certi	ce must be identi	fied, and as will all ser	•
210	220 230 240	250	260 270	340 350
360	370 415 425	435	436 445	450 460
510	515 520 525	530	535 540	545 610
710	715 720 725	730	735 740	745 750
755	760 820 830	840	850 855	860 865
870	890			
900 [900		
900 🔳		900		

LEA: [OVSD						
Superii	ntendent: Card	ole Hansen, Ed.l	D.		Phone:	7148472	2551
Email:	chansen@ovsc	l.org					
Specia	I Education Dire	ctor: Reagan	Headrick		Phone:	7148472	2551
Email:	rheadrick@ovs	d.org					
School	Site: Huntingto	n Christian			CDS Code	e: 691553	2
School	Ownership Cod	le: [
Specializ	ed Academic In	struction—Cod	de 330 is p	rovided:	• Yes	No	
Related S	Services Curren	tly Provided by	the Schoo	ol Site:			
	00 is used, the sp uirements for lice			•			•
210	220 230	240	250	260	270	340	350
360	370 415	425	435	436	445	450	460
510	515 520	525	530	535	540	545	610
710	715 720	725	730	735	740	745	750
755	760 820	830	840	850	855	860	865
870	890						
900			900				
900			900				

LEA:	OVSD											
Superii	ntendent:	Carole Ha	ınsen, Ed.D).		Phone:	7148472	551				
Email:	chansen@	②ovsd.org										
Specia	l Education	n Director:	Reagan	Headrick		Phone:	7148472	551				
Email:	rheadrick	@ovsd.org										
School	Site: Libe	rty Christia	n School			CDS Code	ə:					
School	School Ownership Code:											
Specializ	ed Acaden	nic Instruc	tion—Cod	e 330 is pr	ovided: •	Yes (No					
Related S	Services C	urrently Pr	ovided by	the Schoo	l Site:							
	•	•			•	s will all ser cations in a	•	•				
210	220	230	240	250	260	270	340	350				
360	370	415	425	435	436	445	450	460				
510	515	520	525	530	535	540	545	610				
710	715	720	725	730	735	740	745	750				
755	760	820	830	840	850	855	860	865				
870	890											
900				900								
900				900								

LEA:													
Superir	ntendent:	Carole Ha	ınsen, Ed.[) .		Phone:	7148472	551					
Email:	chansen(@ovsd.org											
Special	Education	n Director:	Reagan	Headrick		Phone:	7148472	551					
Email:	rheadrick	@ovsd.org											
School	Site: Oliv	e Crest Aca	ademy			CDS Code	e: 710292	4					
School	Ownershi	p Code:											
Related S	Services C 0 is used, t		ovided by	the Schoolust be ident	ol Site:	Yes as will all ser fications in a		•					
210	220	230	240	250	260	270	340	350					
360	370	415	425	435	436	445	450	460					
510	515	520	525	530	535	540	545	610					
710	715	720	725	730	735	740	745	750					
755	760	820	830	840	850	855	860	865					
870	890												
900				900									
900				900									

LEA:	OVSD								
Superin	itendent:	Carole Ha	ansen, Ed.[D.		Phone:	7148472	2551	
Email:	chansen(@ovsd.org							
Special	Educatio	n Director:	Reagan	Headrick		Phone:	7148472	2551	
Email:	rheadrick	@ovsd.org							
School	Site: The	Prentice S	chool			CDS Code	701575	33	
			CHOOL				701070		
School	Ownershi	ip Code:							
Specializ	ed Acadeı	mic Instruc	tion—Cod	le 330 is p	rovided: (• Yes 🔘	No		
Related S	ervices C	urrently Pr	ovided by	the School	ol Site:				
		•				as will all ser fications in a	•		· •
210	220	230	240	250	260	270	340	350	
360	370	415	425	435	436	445	450	460	
510	515	520	525	530	535	540	545	610	
710	715	720	725	730	735	740	745	750	
755	760	820	830	840	850	855	860	865	
870	890								
900				900					
900				900					

LEA:	OVSD											
Superir	ntendent: Carole Ha	nsen, Ed.C).		Phone:	7148472	551					
Email:	chansen@ovsd.org											
Special	Education Director:	Reagan	Headrick		Phone:	7148472	551					
Email:	rheadrick@ovsd.org											
O alba a al	Oites Descion Deals El				00000	040055						
School	Site: Rossier Park El	ementary			CDS Code	613055	3					
School	School Ownership Code:											
Specializ	ed Academic Instruct	tion—Cod	e 330 is pr	ovided: (Yes C	No						
Related S	Services Currently Pro	ovided by	the Schoo	l Site:								
	0 is used, the specific lirements for licensing,			•		•	•					
210	220 230	240	250	260	270	340	350					
360	370 415	425	435	436	445	450	460					
510	515 🔳 520	525	530	535	540	545	610					
710	715 720	725	730	735	740	745	750					
755	760 820	830	840	850	855	860	865					
870	890											
900			900									
900			900				Ī					

LEA:	OVSD							
Superii	ntendent:	Carole Ha	ansen, Ed.l	D.		Phone:	7148472	551
Email:	chansen(@ovsd.org						
Specia	l Educatio	n Director:	Reagan	Headrick		Phone:	8148472	551
Email:	rheadrick	@ovsd.org						
School	Site: Sair	nt Bonavent	ture			CDS Code	e: 6965172	2
School	Ownershi	p Code:						
Related S	Services C	•	ovided by	the School	ol Site:	Yes as will all ser fications in a		•
210	220	230	240	250	260	270	340	350
360	370	415	425	435	436	445	450	460
510	515	520	525	530	535	540	545	610
710	715	720	725	730	735	740	745	750
755	760	820	830	840	850	855	860	865
870	890							
900				900				
900				900				

LEA:	OVSD						
Superir	ntendent: Carole Ha	ınsen, Ed.[).		Phone:	7148472	551
Email:	chansen@ovsd.org						
Special	Education Director:	Reagan	Headrick		Phone:	7148472	551
Email:	rheadrick@ovsd.org						
School	Site: Speech & Lang	uage Dev	Center		CDS Code	e: 693747	3
School	Ownership Code:						
Specializ	ed Academic Instruc	tion—Cod	e 330 is pr	ovided:	Yes C	No	
Related S	Services Currently Pr	ovided by	the Schoo	ol Site:			
	00 is used, the specific uirements for licensing			•			•
210	220 230	240	250	260	270	340	350
360	370 415	425	435	436	445	450	460
510	515 520	525	530	535	540	545	610
710	715 720	725	730	735	740	745	750
755	760 820	830	840	850	855	860	865
870	890						
900			900				
900			900				

LEA: [OVSD											
Superin	ntendent:	Carole Ha	nsen, Ed.D).		Phone:	7148472	551				
Email:	chansen@	ovsd.org										
Special	l Education	Director:	Reagan	Headrick		Phone:	7148472	551				
Email:	rheadrick@	@ovsd.org										
School	Site: St. S	imon & Jud	de			CDS Code	: 6965248	3				
School	School Ownership Code:											
Specializ	ed Academ	nic Instruc	tion—Code	e 330 is pr	ovided: (Yes •	No					
Related S	Services Cu	rrently Pr	ovided by	the Schoo	l Site:							
	00 is used, thuirements fo	•			•		•	•				
210	220	230	240	250	260	270	340	350				
360	370	415	425	435	436	445	450	460				
510	515	520	525	530	535	540	545	610				
710	715	720	725	730	735	740	745	750				
755	760	820	830	840	850	855	860	865				
870	890											
900				900								
900				900								

LEA:	WSD											
Superin	ntendent: Cyndi	Paik, Ed.D.			Phone:	7148947	'311					
Email:	cpaik@wsdk8.us	1										
Special	Education Direc	tor: Darek Ja	aronczyk		Phone:	7148947	'311					
Email:	djaronczyk@wsc	lk8.us										
School	Site: Blessed Sa	crament			CDS Code	e: 696501	6					
School	School Ownership Code:											
Specializ	ed Academic Ins	truction—Cod	le 330 is p	rovided:	• Yes	No	,					
Related S	Services Currently	y Provided by	the School	ol Site:								
	00 is used, the spe uirements for licens			•			•					
210	220 230	240	250	260	270	340	350					
360	370 415	425	435	436	445	450	460					
510	515 520	525	530	535	540	545	610					
710	715 720	725	730	735	740	745	750					
755	760 820	830	840	850	855	860	865					
870	890											
900			900									
900			900									

LEA:	WSD							
Superir	ntendent:	Cyndi Pai	k, Ed.D.			Phone:	7148947	311
Email:	cpaik@ws	sdk8.us						
Special	Education	n Director:	Darek Ja	aronczyk		Phone:	7148947	311
Email:	djaronczy	k@wsdk8.u	JS					
School	Site: Heb	rew Acadeı	my			CDS Code	e: 693716	3
School	Ownershi	p Code:						
Specializ	ed Acaden	nic Instruc	tion—Cod	e 330 is pr	ovided: (Yes C	No	-
Related S	Services C	urrently Pr	ovided by	the Schoo	ol Site:			
	•	•			•	is will all ser ications in a	•	•
210	220	230	240	250	260	270	340	350
360	370	415	425	435	436	445	450	460
510	515	520	525	530	535	540	545	610
710	715	720	725	730	735	740	745	750
755	760	820	830	840	850	855	860	865
870	890							
900				900				
900				900				

LEA:	WSD							
Superir	ntendent:	Cyndi Pai	k, Ed.D.			Phone:	7148947	311
Email:	cpaik@ws	sdk8.us						
Special	Education	n Director:	Darek Ja	aronczyk		Phone:	7148947	311
Email:	djaronczk	y@wsdk8.ı	ıs					
School	Site: Mar	dan				CDS Code	603727	8
							J. 093727	
School	Ownershi	p Code:						
Specializ	ed Acaden	nic Instruc	tion—Cod	e 330 is pr	ovided: •	Yes (No	
Related S	Services C	urrently Pr	ovided by	the Schoo	ol Site:			
	•	•			•	s will all ser cations in a	•	•
210	220	230	240	250	260	270	340	350
360	370	415	425	435	436	445	450	460
510	515	520	525	530	535	540	545	610
710	715	720	725	730	735	740	745	750
755	760	820	830	840	850	855	860	865
870	890							
900				900				
900				900				

LEA:	WSD						
Superir	ntendent: Cyndi	Paik, Ed.D.			Phone:	7148947	'311
Email:	cpaik@wsdk8.us	S					
Special	Education Direc	tor: Darek Ja	aronczyk		Phone:	7148947	311
Email:	djaronczyk@wso	dk8.us					
School	Site: Olive Crest	Academy			CDS Code	e: 710292	4
School	Ownership Code						
Specializ	ed Academic Ins	truction—Cod	e 330 is pr	ovided: (• Yes C	No	
Related S	Services Currentl	y Provided by	the School	ol Site:			
	00 is used, the spe uirements for licen			•		•	•
210	220 230	240	250	260	270	340	350
360	370 415	425	435	436	445	450	460
510	515 🔳 520	525	530	535	540	545	610
710	715 720	725	730	735	740	745	750
755	760 820	830	840	850	855	860	865
870	890						
900			900				
900			900				

LEA:	WSD			
Superir	ntendent: Cyndi Paik, Ed.[).	Phon	e : 7148947311
Email:	cpaik@wsdk8.us			
Special	Education Director: Dare	ek Jaronczyk	Phon	e : 7148947311
Email:	djaronczyk@wsdk8.us			
School	Site: The Prentice School		CDS C	ode: 7015753
School	Ownership Code:			
Specializ	ed Academic Instruction—	Code 330 is pr	ovided: Yes	○ No
Related S	Services Currently Provide	d by the Schoo	ol Site:	
	00 is used, the specific servic uirements for licensing, certifi			•
210	220 230 240	250	260 270	340 350
360	370 415 425	435	436 445	450 460
510	515 520 525	530	535 540	545 610
710	715 720 725	730	735 740	745 750
755	760 820 830	840	850 855	860 865
870	890			
900		900		
900		900		

LEA:	WSD						
Superir	ntendent: Cyndi Paik, Ed.D.			Phone:	7148947	'311	
Email:	cpaik@wsdk8.us						
Special	Education Director: Darek Ja	aronczyk		Phone:	7148947	'311	
Email:	djaronczyk@wsdk8.us						
							_ _ _
School	Site: Rossier			CDS Code	e: 692647	1	
School	Ownership Code:						
Related S	ed Academic Instruction—Cod Services Currently Provided by 0 is used, the specific service multirements for licensing, certification	the Schoo	ol Site: ified, and a	s will all sei	rvices prov		
210	220 230 240	250	260	270	340	350	
360	370 415 425	435	436	445	450	460	
510	515 520 525	530	535	540	545	610	
710	715 720 725	730	735	740	745	750	
755	760 820 830	840	850	855	860	865	
870	890						
900		900					
900		900					

LEA: [WSD									
Superintendent:Cyndi Paik, Ed.D.Phone:7148947311										
Email:	cpaik@ws	sdk8.us								
Special	Education	Director:	Darek Ja	aronczyk		Phone:	7148947	311		
Email:	djaronczyl	k@wsdk8.u	ıs			-				
School	Site: Spee	ech & Lang	uage Dev	Center		CDS Code	e: 693743	7		
School	Ownership	Code:								
Related S		urrently Pro	ovided by service mu	the Schoo ust be ident	ol Site: ified, and a	Yes Cas will all ser	•			
210	220	230	240	250	260	270	340	350		
360	370	415	425	435	436	445	450	460		
510	515	520	525	530	535	540	545	610		
710	715	720	725	730	735	740	745	750		
755	760	820	830	840	850	855	860	865		
870	890									
900				900						
900				900						



West Orange County Consortium for Special Education

5832 Bolsa Avenue, Huntington Beach, CA 92649 Phone: 714.903.7000 Fax: 714.372.8109

May 11, 2020

NOTICE OF PUBLIC HEARING

REGARDING THE WEST ORANGE COUNTY CONSORTIUM FOR SPECIAL EDUCATION ANNUAL SERVICE AND BUDGET PLAN

The Public Hearing to adopt the West Orange County Consortium for Special Education's 2020-2021 Annual Service and Budget Plan will be held on May 26, 2020

TIME: 9:00 am

LOCATION: Due to the COVID-19 pandemic, this hearing will be held via

Zoom meeting. Click here to join the meeting.

WEST ORANGE COUNTY CONSORTIUM FOR SPECIAL EDUCATION

MEMORANDUM

TO: WOCCSE Superintendents' Council

FROM: Jimmy Templin, WOCCSE Executive Director

SUBJECT: CALENDAR OF THE REGULAR MEETINGS OF THE WOCCSE

SUPERINTENDENTS' COUNCIL, 2020-2021 SCHOOL YEAR

DATE: June 3, 2020

The West Orange County Consortium for Special Education Superintendents' Council will conduct its regular meetings on the dates listed below. Meetings will be held at Huntington Beach Union High School District Office, 5832 Bolsa Avenue, Huntington Beach.

September 23, 2020 – 3:00 pm

December 16, 2020 – 3:00 pm

March 17, 2021 – 3:00 pm

May 19, 2021 – 3:00 pm

If additional regular or special meetings are needed, the Superintendents' Council shall be held whenever the chairperson or the majority of members calls such a meeting. Notice of a special meeting will be sent to each district Superintendent not later than 24 hours before the meeting time. Notice of an additional regular meeting will follow the same notice procedures as our four regularly scheduled meetings.

JT:hg

cc: District Directors of Special Education

WOCCSE Administrators WOCCSE Program Specialists

WOCCSE Executive Director's State SELPA & Coalition Participation Expenses - 2020-21

Expense D	etails	S
-----------	--------	---

Membership	
State SELPA Administrators of California	1300
Coalition for Adequate Funding for Special Education	1400
ΤΟΤΔΙ ·	2700

Transportation

1	
Airfare	1375
Taxi, Bus, Shuttle - Sacramento	450
Parking - total of 11 nights; 20/night in San Diego	220
Mileage - San Diego	550
TOTAL:	2595

Meals

Three mode at FO	per day for 34 days	TOTAL:	2006	
Till ee lileais at 39	per day for 34 days	IUIAL.	2000	

Hotel

an Diego	2515
acramento	2884

TOTAL: 5399

TRAVEL EXPENSES

Total Expense Breakdown

TOTAL:

27002595

20065399

12700

Membership

Meals

Hotel

Transportation

IIVAVEL	EXI ENSES							
DATE	LOCATION	AIRFARE	TRANSPORTATION	PARKING	MEALS	HOTEL	TOTAL	# OF NIGHTS
JUL	Sacramento	275	90		177	380	922	2
SEPT	San Diego		119	40	177	440	776	2
OCT	Sacramento	275	90		236	570	1171	3
NOV	San Diego		119	40	177	440	776	2
DEC	Sacramento	275	90		177	380	922	2
JAN	San Diego			60	236	735	1031	3
MAR	Sacramento	275	90		177	518	1060	2
APR	San Diego		119	40	177	520	856	2
MAY	Sacramento	275	90		295	1036	1696	4
JUN	San Diego		119	40	177	380	716	2
	TOTAL:	1375	926	220	2006	5399	9926	24



SELPA Administrators of California

Hotel Reservations 2020-2023 Revised February 21, 2020

	3.5					eoruary 21, 20						
	Meeting	S			Hotel Reservations							
	Wednesday	Thursday	Friday	Tuesday	Wednesday	Thursday	Hotel	Cutoff Date	Hotel	Nightly	Nightly	
2019-2020	(New Director's	Meetings	Meetings	35 Rooms LEG	79 rooms Sac	79 rooms Sac		Group Rate	Code	Rate (Dbl)	Rate (King)	
	or LEG Day)	Meetings	gs	33 Rooms LEG	50 rooms SD	50 rooms SD		Огоир Киге	Coue	Ruie (D01)	Rate (King)	
March		3/5/20	3/6/20		3/4/20	3/5/20	Sacramento - Arden West	2/12/20	SE1	\$ 95.00	\$ 95.00	
April		4/2/20	4/3/20		4/1/20	4/2/20	San Diego - Double Tree		SAL	\$ 125.00	\$ 125.00	
May (LEG)	4/29/20	4/30/20	5/1/20	4/28/20	4/29/20	4/30/20	Sacramento - Arden West	4/8/20	SEL	\$ 95.00	\$ 95.00	
June		6/4/20	6/5/20		6/3/20	6/4/20	San Diego - Double Tree		SJU	\$ 125.00	\$ 125.00	

	Meeting	s					Hotel Reservations				
	Wednesday	Thursday	Friday	Tuesday	Wednesday	Thursday	Hotel	Cutoff Date	Hotel	Nightly	Nightly
2020-2021	(New Director's or LEG Day)	Meetings	Meetings	30 Rooms ND 60 Rooms LEG	60 rooms Sac 50 rooms SD	60 rooms Sac 50 rooms SD		Group Rate	Code (Links Emailed)	Rate (Dbl)	Rate (King)
July		7/9/20	7/10/20		7/8/20	7/9/20	Sacramento - Embassy	6/17/20	SLP	\$ 150.00	\$ 160.00
September		9/3/20	9/4/20		9/2/20	9/3/20	San Diego - Hilton Garden Inn	8/7/20	SE2	\$ 190.00	\$ 190.00
October (ND)	9/30/20	10/1/20	10/2/20	9/29/20	9/30/20	10/1/20	Sacramento - Embassy	9/8/20	SE9	\$ 150.00	\$ 160.00
November		11/5/20	11/6/20		11/4/20	11/5/20	San Diego - Hilton Garden Inn	10/2/20	SA2	\$ 190.00	\$ 190.00
December		12/3/20	12/4/20		12/2/20	12/3/20	Sacramento - Embassy	11/11/20	S12	\$ 150.00	\$ 160.00
January (ND)	1/13/21	1/14/21	1/15/21	1/12/21	1/13/21	1/14/21	San Diego - Hilton Garden Inn	12/8/20	SL2	\$ 205.00	\$ 205.00
March		3/4/21	3/5/21		3/3/21	3/4/21	Sacramento - Embassy	2/10/21		\$ 209.00	\$ 219.00
April		4/1/21	4/2/21		3/31/21	4/1/21	San Diego - Hilton Garden Inn	3/5/21		\$ 220.00	\$ 220.00
May (LEG)	5/5/21	5/6/21	5/7/21	5/4/21	5/5/21	5/6/21	Sacramento - Embassy	4/13/21		\$ 209.00	\$ 219.00
June		6/3/21	6/4/21		6/2/21	6/3/21	San Diego - Hilton Garden Inn	5/7/21		\$ 190.00	\$ 190.00

Meetings				Hotel Reservations								
	Wednesday	Thursday	Friday	Tuesday	Wednesday	Thursday	Hotel	Cutoff Date	Hotel	Nightly	Nightly	
2021-2022	(New Director's or LEG Day)	Meetings	Meetings	30 Rooms ND 60 Rooms LEG	60 rooms Sac 50 rooms SD	60 rooms Sac 50 rooms SD		Group Rate	Code (Links Emailed)	Rate (Dbl)	Rate (King)	
July		7/8/21	7/9/21		7/7/21	7/8/21	Sacramento - Embassy	6/16/21		\$ 209.00	\$ 219.00	
September		9/9/21	9/10/21		9/8/21	9/9/21	San Diego - Hilton Garden Inn	8/13/21		\$ 200.00	\$ 200.00	
October (ND)	9/29/21	9/30/21	10/1/21	9/28/21	9/29/21	9/30/21	Sacramento - Embassy	9/7/21		\$ 209.00	\$ 219.00	
November		11/4/21	11/5/21		11/3/21	11/4/21	San Diego - Hilton Garden Inn	10/8/21		\$ 265.00	\$ 265.00	
December		12/2/21	12/3/21		12/1/21	12/2/21	Sacramento - Embassy	11/10/21		\$ 209.00	\$ 219.00	
February (ND)	2/2/22	2/3/22	2/4/22	2/1/22	2/2/22	2/3/22	San Diego - Hilton Garden Inn	1/7/22		\$ 230.00	\$ 230.00	
March		3/3/22	3/4/22		3/2/22	3/3/22	Sacramento - Embassy	2/9/22		\$ 209.00	\$ 219.00	
April		3/31/22	4/1/22		3/31/22	3/31/22	San Diego - Hilton Garden Inn	3/4/22		\$ 235.00	\$ 235.00	
May (LEG)	5/4/22	5/5/22	5/6/22	5/3/22	5/4/22	5/5/22	Sacramento - Embassy	4/12/22		\$ 209.00	\$ 219.00	
June		6/2/22	6/3/22		6/1/22	6/2/22	San Diego - Hilton Garden Inn	5/6/22		\$ 190.00	\$ 220.00	

Meetings				Hotel Reservations								
	Wednesday	Thursday	Friday	Tuesday	Wednesday	Thursday	Hotel	Cutoff Date	Hotel	Nightly	Nightly	
2022-2023	(New Director's or LEG Day)	Meetings	Meetings	30 Rooms ND 60 Rooms LEG	60 rooms Sac 50 rooms SD	60 rooms Sac 50 rooms SD		Group Rate	Code (Links Emailed)	Rate (Dbl)	Rate (King)	
July		7/7/22	7/8/22		7/6/22	7/7/22	Sacramento - Embassy	6/15/22	,	\$ 225.00	\$ 235.00	
September		9/8/22	9/9/22		9/7/22	9/8/22	San Diego - Hilton Garden Inn	8/12/22		\$ 230.00	\$ 230.00	
October (ND)	10/5/22	10/6/22	10/7/22	10/4/22	10/5/22	10/6/22	Sacramento - Embassy	9/13/22		\$ 225.00	\$ 235.00	
November		11/3/22	11/4/22		11/2/22	11/3/22	San Diego - Hilton Garden Inn	10/17/22		\$ 245.00	\$ 245.00	
December		12/1/22	12/2/22		11/30/22	12/1/22	Sacramento - Embassy	11/9/22		\$ 225.00	\$ 235.00	
February (ND)	2/1/23	2/2/23	2/3/23	1/31/23	2/1/23	2/2/23	San Diego - Hilton Garden Inn	1/6/23		\$ 270.00	\$ 270.00	
March		3/2/23	3/3/23		3/1/23	3/2/23	Sacramento - Embassy	2/8/23		\$ 239.00	\$ 249.00	
April		4/6/23	4/7/23		4/5/23	4/6/23	San Diego - Hilton Garden Inn	3/10/23		\$ 270.00	\$ 270.00	
May (LEG)	5/3/23	5/4/23	5/5/23	5/2/23	5/3/23	5/4/23	Sacramento - Embassy	4/11/23		\$ 239.00	\$(2) 249.00	
June		6/1/23	6/2/23		5/31/23	6/1/23	San Diego - Hilton Garden Inn	5/5/23		\$ 270.00	⁻⁵⁽²⁾ 270.00	

Contracted Hotels

	2019-2020								
Sacramento	Hilton Sacramento - Arden West	2200 Harvard Street, Sacramento	(916) 922-4700	https://www3.hilton.com/en/hotels/california/hilton-sacrame					
San Diego	Double Tree San Diego Downtown	1646 Front Street, San Diego	(619) 239-6800	https://doubletree3.hilton.com/en/hotels/california/doubletr					
2020-2023									
		2020-2023							
Sacramento	Embassy Suites Hilton Riverfront Promenade		(916) 326-5000	http://www.sacramento.embassysuites.com/					